

Short Message Peer-to-Peer Protocol Specification

Version 5.0



Short Message Peer to Peer Protocol Specification v5.0 19-February-2003

©1999-2003 SMS Forum.

COPYRIGHT

All rights reserved. This document or any part thereof may not, without the prior written consent of SMS Forum, be copied, reprinted or reproduced in any material form including, but without prejudice to the foregoing and not by way of exception photocopying, transcribing, transmitting or storing in any medium or translating into any language, in any form or by any means, including but not limited to, electronic, mechanical, xerographic, optical, magnetic, digital or other methodology.

DISCLAIMER

WHILST THE GREATEST CARE HAS BEEN TAKEN TO ENSURE THE ACCURACY OF THE INFORMATION AND DATA CONTAINED HEREIN, SMS FORUM DOES NOT WARRANT THE ACCURACY OR SUITABILITY OF SAME FOR ANY SPECIFIC USE. SMS FORUM EXPRESSLY DISCLAIMS ALL AND ANY LIABILITY TO ANY PERSON, WHETHER A PURCHASER OR OTHERWISE, IN RESPECT OF ANY CONSEQUENCES OF ANYTHING DONE OR OMITTED TO BE DONE BY ANY SUCH PERSON IN PARTIAL OR TOTAL RELIANCE UPON THE WHOLE OR ANY PART OF THE CONTENTS OF THIS PUBLICATION OR ANY DERIVATIVE THEREOF.

THE INFORMATION CONTAINED HEREIN IS BELIEVED TO BE ACCURATE AND RELIABLE. HOWEVER, SMS FORUM ACCEPTS NO RESPONSIBILITY FOR ITS' USE BY ANY MEANS OR IN ANY WAY WHATSOEVER. SMS FORUM SHALL NOT BE LIABLE FOR ANY EXPENSES, COSTS OR DAMAGE THAT MAY RESULT FROM THE USE OF THE INFORMATION CONTAINED HOWSOEVER ARISING IN THIS DOCUMENT OR ANY DERIVATIVE THEREOF.

NOTE 1: THE INFORMATION CONTAINED IN THE WITHIN DOCUMENT AND ANY DERIVATIVE THEREOF IS SUBJECT TO CHANGE WITHOUT NOTICE.

NOTE 2: THE CORPORATE NAME OF SMS FORUM IS NORTHGROVE LIMITED, COMPANY NUMBER 309113, REGISTERED OFFICE GARDNER HOUSE, WILTON PLACE, DUBLIN 2.



Table Of Contents

	uction	
	pe Of This Document	
	ssary	
1.3 Ref	erences	14
1.4 SM	PP Overview	
1.4.1	Protocol Versions	
1.4.2	Supported Cellular Technologies	18
1.4.3	Typical Applications of SMPP	19
1.4.4	SMPP Sessions	
1.4.5	Protocol Operations and PDUs	21
1.4.5.	1 Session Management Operations	21
1.4.5.		
1.4.5.	•	
1.4.5.4		
1.4.5.		
1.4.5.		
2 SMPF	Sessions	
	lication Layer Communication	
	ablishing a SMPP Session	
	sion States	
2.3.1	Open	
2.3.2	Bound TX	
2.3.3	Bound RX	
2.3.4	Bound TRX	
2.3.5	Unbound	
2.3.6	Closed	
2.3.7	Outbound	
	eration Matrix	
	nple Sessions	
2.5.1	Example Transmitter Session	
2.5.2	Example Receiver Session	
2.5.3	Example Transceiver Session	
2.5.4	Example Transmitter Session (Cell Broadcast Entity)	
2.5.4	Example Outbind Session	
	J Sequencing	
2.0 FD	The PDU Sequence Number	
2.6.2	Why use Monotonically Increasing Sequence numbers?	
2.6.3	Sequence Numbers Across Sessions	
2.6.4	Synchronous Vs. Asynchronous	
2.6.5	Why Asynchronous?	
	sion Timers	
2.0 EIIC 2.8.1	or Handling Handling Connection Failure	
2.8.2	Operation Failure	
	w Control and Congestion Avoidance	
	ession Security and Encryption	
2.10.1	Leased Lines	
2.10.2	Secure Transport Layer	
2.10.3	Secure VPN	
2.10.4	Secure Tunnel	
	orward and Backward Compatibility	
2.11.1	Forward Compatibility	
2.11.2	Backward Compatibility	
	P Parameter and PDU Format	
	ameter Type Definitions	
3.1.1	NULL Settings	
3.1.2	SMPP Parameter Field Size Notation	52



3.2 General PDU Format	
3.2.1 PDU Format	
3.2.1.1 Command_length	53
3.2.1.2 Command_id	54
3.2.1.3 Command_status	54
3.2.1.4 Sequence_number	54
3.2.1.5 Standard Parameters	54
3.2.1.6 TLV Parameters	
3.2.2 A sample PDU	
4 SMPP PDU Definitions	
4.1 Session Management Operations	
4.1.1 Bind Operation	56
4.1.1.1 bind_transmitter Syntax	
4.1.1.2 bind_transmitter_resp Syntax	
4.1.1.3 bind_receiver Syntax	
4.1.1.4 bind_receiver_resp Syntax	
4.1.1.5 bind_transceiver Syntax	
4.1.1.6 bind_transceiver_resp Syntax	
4.1.1.7 outbind Syntax.	
4.1.1.8 unbind Syntax	
4.1.1.9 unbind_resp Syntax	
4.1.2 Enquire Link Operation	
4.1.2.1 enquire_link Syntax	
4.1.2.2 enquire_link_resp Syntax	
4.1.3 Alert Notification Operation	
4.1.3.1 alert_notification Syntax	
4.1.4 Generic NACK Operation	
4.1.4.1 generic_nack Syntax	
4.2 Message Submission Operations	
4.2.1 submit_sm Operation	
4.2.1.1 submit_sm Syntax	
4.2.1.2 submit_sm_resp Syntax	
4.2.2 data_sm Operation	
4.2.2.1 data_sm Syntax	
4.2.2.2 data_sm_resp Syntax	
4.2.3 submit_multi Operation	71
4.2.3.1 submit_multi Syntax	
4.2.3.2 submit_multi_resp Syntax	
4.2.4 Message Submission Request TLVs	
4.2.5 Message Submission Response TLVs	
4.2.6 Source and Destination Addressing	77
4.2.6.1 TON	
4.2.6.1.1 International and National Format	77
4.2.6.1.2 Alphanumeric Format	78
4.2.6.2 NPI	78
4.2.6.3 ESME Addresses	78
4.2.7 Message Replace operation in <i>submit_sm</i>	79
4.2.8 Message Length	
4.2.9 Message Types	
4.2.9.1 Registered	
4.2.9.2 Scheduled	
4.2.9.3 Pre-defined	
4.2.10 Message Modes	
4.2.10.1 Default Message Mode	
4.2.10.2 Store and Forward Message Mode	
4.2.10.3 Datagram Message Mode	
4.2.10.4 Transaction Message Mode	
4.3 Message Delivery Operations	
4.3.1 deliver_sm Operation	



4.3.1.	1 deliver_sm Syntax	85
4.3.1.2	2 deliver_sm_resp Syntax	87
4.3.2	data_sm Operation	
4.3.3	Message Delivery Request TLVs	88
4.3.4	Message Delivery Response TLVs	
4.3.5	Delivery Message Types	
4.3.5.1		
4.3.5.2		
4.3.5.3	3 SME Delivery Acknowledgement	91
4.3.5.4		
4.3.5.		
4.4 Mes	ssage Broadcast Operations	
4.4.1	broadcast sm Operation	
4.4.1.		
4.4.1.		
4.4.2		
4.4.3	Broadcast Response Optional TLVs	
4.4.4	Message Replacement with <i>broadcast_sm</i>	
	illary Submission Operations	
4.5.1	cancel sm Operation	
4.5.1.	— ·	
4.5.1.		
	guery_sm Operation	
4.5.2		
4.5.2.		
	replace_sm Operation	
4.5.3		
4.5.3.	2 replace_sm_resp Syntax	
4.5.3.3	3 Message Replacement TLVs	
	illary Broadcast Operations	
4.6.1		
4.6.1.		
4.6.1.2		
4.6.1.		
4.6.1.4		
4.6.2	cancel_broadcast_sm Operation	
4.6.2.		
4.6.2.2		
4.6.2.		112
	J Field Definitions	
4.7.1	addr_ton, source_addr_ton, dest_addr_ton, esme_addr_ton	
4.7.2	addr_npi, source_addr_npi, dest_addr_npi, esme_addr_npi	
4.7.3	address_range	
4.7.3.1		
4.7.4	command_length	
4.7.5	command_id	
4.7.6	command_status, error_status_code	
4.7.7	data_coding	
4.7.8	destination_addr	
4.7.9	dest_flag	
4.7.10	dl_name	
4.7.11	esme_addr	
4.7.12	esm_class	
4.7.13	interface_version	
4.7.14	message_id	
4.7.15	message_state	
4.7.16	no_unsuccess	
4.7.17	number_of_dests	
4.7.18	password	129



 4.7.20 protocol.id 4.7.21 registered delivery. 4.7.23 scheduled delivery time, validity period, final_date. 4.7.23 scheduled delivery time, validity period, final_date. 4.7.23 scheduled delivery time. 4.7.23 scheduled delivery time. 4.7.23 scheduled delivery time. 4.7.23 scheduled delivery time. 4.7.23 scheduled delivery. 4.7.23 scheduled delivery. 4.7.23 scheduled delivery. 4.7.24 Absolute Time Format. 4.7.25 service type 4.7.26 short_message. 4.7.27 sm_default_msg_id. 4.7.28 sm_length. 4.7.29 source_addr. 4.7.20 spource_addr. 4.7.20 spource_addr. 4.7.21 squerce_number. 4.7.22 source_addr. 4.7.23 spource_addr. 4.7.23 spource_addr. 4.7.24 spource_addr. 4.8.1 TLV Tag. 4.8.1 TLV Tag. 4.8.1 additional_status_info_text. 4.8.4 additional_status_info_text. 4.8.4.1 additional_status_info_text. 4.8.4.2 alert_on_message_delivery. 4.8.4.3 billing_identification 4.8.4.4 broadcast_area_identifier, failed_broadcast_area_identifier. 4.8.4.4 broadcast_area_identifier. 4.8.4.5 broadcast_area_identifier. 4.8.4.6 broadcast_content_type 4.8.4.7 broadcast_content_type. 4.8.4.8 broadcast_content_type. 4.8.4.9 broadcast_error_status 4.8.4.10 broadcast_error_status 4.8.4.11 broadcast_error_status 4.8.4.12 broadcast_error_status 4.8.4.13 broadcast_error_status 4.8.4.14 broadcast_error_status 4.8.4.15 callback_num_tag. 4.8.4.16 callback_num_tag. 4.8.4.17 callback_num_tag. 4.8.4.20 dest_addr_np_information 4.8.4.21 dest_oddr_np_information 4.8.4.22 dest_est addr_np_information 4.8.4.24 dest_toelarent_type 4.8.4.24 dest_toelarent_type 4.8.4.24 dest_toelartio subtaters 4	4.7.19 priority_flag	
4.7.22 replace_if_present_flag. 4.7.23 scheduled_delivery_time, validity_period, final_date. 4.7.23.1 scheduled_delivery_time 4.7.23.5 relative Time Format. 4.7.23.4 Absolute Time Format. 4.7.23.5 Relative Time Format. 4.7.23.6 absolute Time Format. 4.7.23.7 Relative Time Format. 4.7.25 service_type 4.7.26 short_message 4.7.27 mediatimsg_id 4.7.28 sm_length 4.7.29 source_addr 4.7.30 system_id 4.7.21 system_id 4.7.22 source_addr 4.7.31 system_id 4.8.1 TLV Definitions. 4.8.2 TLV Longtinitions. 4.8.3 TLV Value. 4.8.4 tabditonal_status_info_text. 4.8.4 abditonal_status_info_text. 4.8.4.1 broadcast_area_identifier, failed_broadcast_area_identifier. 4.8.4.1 broadcast_area_identifier, failed_broadcast_area_identifier. 4.8.4.3 broadcast_content_type 4.8.4.4.1 broadcast_con	4.7.20 protocol_id	
4.7.23 scheduled_delivery_time 4.7.23.1 scheduled_delivery_time 4.7.23.2 validity_period 4.7.23.3 final_date 4.7.23.4 Absolute Time Format. 4.7.23.5 Relative Time Format. 4.7.24 sequence_number. 4.7.25 Relative Time Format. 4.7.24 sequence_number. 4.7.25 service_type 4.7.26 short_message 4.7.27 sm_default_msg_id 4.7.28 source_addr 4.7.29 source_addr 4.7.31 system_id 4.7.31 system_id 4.7.31 system_id 4.7.33 type 4.84 TLV Tag 4.7.29 source_addr 4.7.31 system_id 4.7.31 system_id 4.7.31 system_id 4.7.31 system_id 4.7.33 system_id 4.7.34 sage_delivery_intext 4.84 troditions 4.84 torge_delivery_intext 4.84 torge_delivery_intex	4.7.21 registered_delivery	
4.7.23 scheduled_delivery_time 4.7.23.1 scheduled_delivery_time 4.7.23.2 validity_period 4.7.23.3 final_date 4.7.23.4 Absolute Time Format. 4.7.23.5 Relative Time Format. 4.7.24 sequence_number. 4.7.25 Relative Time Format. 4.7.24 sequence_number. 4.7.25 service_type 4.7.26 short_message 4.7.27 sm_default_msg_id 4.7.28 source_addr 4.7.29 source_addr 4.7.31 system_id 4.7.31 system_id 4.7.31 system_id 4.7.33 type 4.84 TLV Tag 4.7.29 source_addr 4.7.31 system_id 4.7.31 system_id 4.7.31 system_id 4.7.31 system_id 4.7.33 system_id 4.7.34 sage_delivery_intext 4.84 troditions 4.84 torge_delivery_intext 4.84 torge_delivery_intex	4.7.22 replace if present flag	
4.7.23.1 scheduled_delivery_time 4.7.23.2 validity_period 4.7.23.3 final_date 4.7.23.4 Absolute Time Format. 4.7.23.5 Relative Time Format. 4.7.24 sequence_number. 4.7.25 Service_type 4.7.26 service_type 4.7.27 sm_default_msg_id 4.7.28 sm_length 4.7.29 source_addr 4.7.30 system_type 4.8 TUV Definitions. 4.8 TUV Loefinitions. 4.8 TUV Definitions. 4.8.1 addr_on_message_delivery. 4.8.4 the Uragth 4.8.3 TUV Vefinitions. 4.8.4 billing_identification 4.8.4.1 addrost_area_dentifier, failed_broadcast_area_identifier. 4.8.4.3 billing_identification 4.8.4.4 broadcast_content_type 4.8.4.5 broadcast_content_type. 4.8.4.6 broadcast_content_type. 4.8.4.7 broadcast_eror_status 4.8.4.8 broadcast_eror_status 4.8.4.10 broadcast_eror_g	4.7.23 scheduled delivery time, validity period, final date	
47.23.2 validity_period 47.23.3 final_date 47.23.4 Absolute Time Format 47.23.5 Relative Time Format 47.24 sequence_number 47.25 service_type 47.26 short_message 47.27 sm_default_msg_id 47.28 sm_length 47.29 source_addr 47.30 system_id 47.71 system_id 47.31 system_id 47.32 source_addr 47.33 system_id 47.34 system_id 47.35 system_id 47.36 system_id 47.37 system_id 47.38 system_id 47.39 system_id 47.31 system_id 47.33 system_id 47.34 sature 48.3 TLV Length 48.4 additional_status_info_text 48.4.1 additional_status_info_text 48.4.2 ater_a coreasize content 48.4.4 broadcast_area_cocesize 48.4	4,7,23,1 scheduled delivery time	131
4.7.23.3 final_date		
4.7.23.4 Absolute Time Format. 4.7.24 Sequence_number. 4.7.25 service_type 4.7.26 short_message 4.7.27 sm_length 4.7.28 sm_length 4.7.29 source_addr 4.7.29 source_addr 4.7.30 system_id 4.7.31 system_id 4.8.1 TLV Definitions. 4.8.2 TLV Length 4.8.3 TLV Value. 4.8.4 TLV Definitions 4.8.4 alditional_status_info_text 4.8.4.1 additional_status_info_text 4.8.4.1 billing_identification 4.8.4.3 billing_identification 4.8.4.4 broadcast_area_success 4.8.4.5 broadcast_content_type_info 4.8.4.6 broadcast_content_type 4.8.4.7 broadcast_content_type 4.8.4.8 broadcast_encor_status 4.8.4.11 broadcast_encor_istatus 4.8.4.12 broadcast_encor_istatus 4.8.4.13 broadcast_encor_istatus 4.8.4.14 broadcast_encor_istatus <t< td=""><td></td><td></td></t<>		
4.7.23.5 Relative Time Format. 4.7.24 sequence_number 4.7.25 short_message 4.7.26 short_message 4.7.27 sm_default_msg_id 4.7.28 sm_length 4.7.29 source_addr 4.7.30 system_id 4.7.31 system_id 4.7.32 system_id 4.7.31 system_id 4.8.2 TLV Definitions 4.8.1 TLV Tag. 4.8.2 TLV Length 4.8.3 TLV Value 4.8.4 rubenitions 4.8.4 thereign 4.8.4.1 additional_status_info_text 4.8.4.2 alert_on_message_delivery 4.8.4.3 billing_identification 4.8.4.4 broadcast_area_success 4.8.4.5 broadcast_content_type 4.8.4.6 broadcast_content_type 4.8.4.7 broadcast_content_type 4.8.4.8 broadcast_end_time 4.8.4.1 broadcast_end_time 4.8.4.1 broadcast_end_time 4.8.4.10 broadcast_end_time		
4.7.24 sequence_number		
47.25 service_type 47.26 short_message 47.27 sm_length 47.28 sm_length 47.29 source_addr 47.30 system_type 47.31 system_type 4.8 TLV Definitions 4.8.1 TLV Lungth 4.8.2 TLV Length 4.8.3 TLV Value 4.8.4 TLV Value 4.8.4 true of chinitions 4.8.4.1 additional_status_info_text 4.8.4.1 additional_status_info_text 4.8.4.1 billing_identification 4.8.4.1 Broadcast_area_identifier, failed_broadcast_area_identifier 4.8.4.1 Broadcast_content_type 4.8.4.3 broadcast_content_type 4.8.4.4 broadcast_content_type 4.8.4.5 broadcast_end_time 4.8.4.6 broadcast_end_time 4.8.4.7 broadcast_end_time 4.8.4.8 broadcast_end_time 4.8.4.10 broadcast_end_time 4.8.4.11 broadcast_end_time 4.8.4.12 broadcast_end_time		
47.26 short_message		
47.27 sm_default_msg_id 47.28 sm_length 47.29 source_addr 47.30 system_id 47.31 system_tope 48.1 TLV Definitions 48.2 TLV Length 48.3 TLV Value 48.4 TLV Definitions 48.4 TLV Definitions 48.4 TLV Value 48.4.1 additional_status_info_text 48.4.2 alert_on_message delivery 48.4.3 billing_identification 48.4.4 broadcast_area_identifier, failed_broadcast_area_identifier 48.4.4 broadcast_area_success 48.4.5 broadcast_content_type_info 48.4.6 broadcast_content_type 48.4.7 broadcast_content_type 48.4.8 broadcast_ency_interval 48.4.9 broadcast_ency_interval 48.4.10 broadcast_rep_num 48.4.11 broadcast_rep_num 48.4.12 broadcast_rep_ind 48.4.13 broadcast_rep_ointom 48.4.14 broadcast_rep_ind 48.4.15 callback_num_pres_ind <		
47.28 sm_length		
47.29 source_addr 47.31 system_id 47.31 system_type 4.8 PDUTVD Efinitions 4.8.1 TLV Langth 4.8.2 TLV Length 4.8.3 TLV Value 4.8.4 TLV Definitions 4.8.4 TLV Definitions 4.8.4.1 additional_status_info_text 4.8.4.2 alert_on_message_delivery 4.8.4.3 billing_identification 4.8.4.4 broadcast_area_identifier, failed_broadcast_area_identifier 4.8.4.5 broadcast_area_success 4.8.4.6 broadcast_content_type_info 4.8.4.7 broadcast_content_type 4.8.4.8 broadcast_content_type 4.8.4.9 broadcast_enror_status 4.8.4.10 broadcast_reg_num 4.8.4.11 broadcast_reg_num 4.8.4.12 broadcast_reg_num 4.8.4.13 broadcast_reg_num 4.8.4.14 broadcast_reg_num 4.8.4.15 callback_num_atag 4.8.4.16 callback_num_atag 4.8.4.17 callback_num_atag 4.8.4.18 cong		
4.7.30 system_type 4.8 PDU TLV Definitions. 4.8.1 TLV Tag		
4.7.31 system_type 4.8 PDU TLV Definitions 4.8.1 TLV Length 4.8.2 TLV Length 4.8.3 TLV Value 4.8.4 TLV Definitions 4.8.4 TLV Definitions 4.8.4 TLV Definitions 4.8.4.1 additional_status_info_text 4.8.4.2 alert_on_message_delivery 4.8.4.3 billing_identification 4.8.4.4 broadcast_area_identifier, failed_broadcast_area_identifier 4.8.4.5 broadcast_area_success 4.8.4.6 broadcast_content_type_info 4.8.4.7 broadcast_content_type 4.8.4.8 broadcast_content_type 4.8.4.9 broadcast_eror_status 4.8.4.10 broadcast_rep_num 4.8.4.12 broadcast_rep_num 4.8.4.13 broadcast_service_group 4.8.4.14 broadcast_service_group 4.8.4.15 callback_num_pres_ind 4.8.4.16 callback_num_pres_ind 4.8.4.16 callback_num_sers_ind 4.8.4.17 callback_num_sers_ind 4.8.4.18 congestion_state	4.7.29 source_addr	
4.8 PDU TLV Definitions 4.8.1 TLV Length 4.8.2 TLV Length 4.8.3 TLV Value 4.8.4 TLV Definitions 4.8.4.1 additional_status_info_text 4.8.4.1 additional_status_info_text 4.8.4.1 additional_status_info_text 4.8.4.2 alert_on_message_delivery 4.8.4.3 billing_identification 4.8.4.4 broadcast_area_identifier, failed_broadcast_area_identifier 4.8.4.4 broadcast_content_type 4.8.4.5 broadcast_content_type_info 4.8.4.6 broadcast_content_type 4.8.4.7 broadcast_content_type 4.8.4.8 broadcast_content_type 4.8.4.9 broadcast_eror_status 4.8.4.10 broadcast_rep_num 4.8.4.11 broadcast_rep_num 4.8.4.12 broadcast_rep_num 4.8.4.13 broadcast_reg_noup 4.8.4.14 broadcast_reg_noup 4.8.4.15 callback_num_atag 4.8.4.16 callback_num_atag 4.8.4.17 callback_num_pres_ind 4.8.4.20 dest_addr_np_reso	4.7.30 system_id	
4.8 PDU TLV Definitions	4.7.31 system type	
4.8.1 TLV Tag		
4.8.2 TLV Length 4.8.3 TLV Definitions 4.8.4 TLV Definitions 4.8.4.1 additional_status_info_text 4.8.4.2 alert_on_message_delivery 4.8.4.3 billing_identification 4.8.4.4 broadcast_area_identifier, failed_broadcast_area_identifier 4.8.4.4 Broadcast Area Format types 4.8.4.5 broadcast_content_type_info 4.8.4.6 broadcast_channel_indicator 4.8.4.7 broadcast_channel_indicator 4.8.4.8 broadcast_end_time 4.8.4.9 broadcast_error_status 4.8.4.10 broadcast_rep_num 4.8.4.11 broadcast_rep_num 4.8.4.12 broadcast_service_group. 4.8.4.13 broadcast_service_group. 4.8.4.14 broadcast_service_group. 4.8.4.15 callback_num_atag 4.8.4.16 callback_num_atag 4.8.4.17 callback_num_pres_ind 4.8.4.19 delivery_failure_reason 4.8.4.19 delivery_failure_reason 4.8.4.20 dest_addr_np_iresolution 4.8.4.21 dest_addr_subunit		
4.8.3 TLV Value 4.8.4 TLV Definitions 4.8.4.1 additional_status_info_text 4.8.4.2 alert_on_message_delivery 4.8.4.3 billing_identification 4.8.4.4 broadcast_area_identifier, failed_broadcast_area_identifier 4.8.4.1 Broadcast_area_success 4.8.4.5 broadcast_content_type_info 4.8.4.6 broadcast_content_type 4.8.4.7 broadcast_content_type 4.8.4.8 broadcast_end_time 4.8.4.9 broadcast_error_status 4.8.4.10 broadcast_rep_num 4.8.4.11 broadcast_rep_num 4.8.4.12 broadcast_rep_num 4.8.4.13 broadcast_rep_num 4.8.4.14 broadcast_service_group. 4.8.4.15 callback_num_atag 4.8.4.16 callback_num_pres_ind 4.8.4.17 callback_num_pres_ind 4.8.4.20 dest_addr_np_country 4.8.4.21 dest_addr_np_resolution 4.8.4.22 dest_addr_np_resolution 4.8.4.23 dest_addr_subunit 4.8.4.24 dest_pearer_type 4.8.4.25		
4.8.4 TLV Definitions 4.8.4.1 additional_status_info_text 4.8.4.2 alert_on_message_delivery 4.8.4.3 billing_identification 4.8.4.4 broadcast_area_identifier, failed_broadcast_area_identifier 4.8.4.5 broadcast_area_success 4.8.4.6 broadcast_content_type 4.8.4.7 broadcast_content_type 4.8.4.8 broadcast_content_type 4.8.4.9 broadcast_error_status 4.8.4.10 broadcast_frequency_interval 4.8.4.11 broadcast_rep_num 4.8.4.12 broadcast_rep_num 4.8.4.13 broadcast_rep_num 4.8.4.14 broadcast_rep_num 4.8.4.15 callback_num 4.8.4.16 callback_num_atag 4.8.4.17 callback_num_atag 4.8.4.18 congestion_state 4.8.4.19 delivery_failure_reason 4.8.4.20 dest_addr_np_resolution 4.8.4.21 dest_addr_np_resolution 4.8.4.22 dest_addr_np_resolution 4.8.4.23 dest_addr_subunit 4.8.4.24 dest_addr_presolution 4.8.4.		
4.8.4.1 additional_status_info_text 4.8.4.2 alert_on_message_delivery 4.8.4.3 billing_identification 4.8.4.4 Broadcast_area_identifier, failed_broadcast_area_identifier. 4.8.4.4.1 Broadcast_area_success 4.8.4.5 broadcast_content_type_info. 4.8.4.6 broadcast_content_itype. 4.8.4.7 broadcast_content_type. 4.8.4.8 broadcast_content_type. 4.8.4.9 broadcast_ency_interval. 4.8.4.10 broadcast_req_num 4.8.4.11 broadcast_req_num 4.8.4.12 broadcast_req_num 4.8.4.13 broadcast_req_num 4.8.4.14 broadcast_req_num 4.8.4.15 callback_num_atag 4.8.4.16 callback_num_atag 4.8.4.17 callback_num_atag 4.8.4.20 dest_addr_np_country 4.8.4.21 dest_addr_np_resolution 4.8.4.22 dest_addr_rp_resolution 4.8.4.23 dest_addr_subunit 4.8.4.24 dest_network_id 4.8.4.25 dest_network_id 4.8.4.26 dest_network_id 4.8.4.		
4.8.4.2 alert_on_message_delivery 4.8.4.3 billing_identification 4.8.4.4 broadcast_area_identifier, failed_broadcast_area_identifier 4.8.4.1 Broadcast_area_success 4.8.4.6 broadcast_content_type_info 4.8.4.7 broadcast_content_indicator 4.8.4.8 broadcast_content_type 4.8.4.9 broadcast_end_time 4.8.4.10 broadcast_end_time 4.8.4.11 broadcast_respace_class 4.8.4.12 broadcast_respace_class 4.8.4.13 broadcast_rep_num 4.8.4.14 broadcast_rep_num 4.8.4.15 callback_num_atag 4.8.4.16 callback_num_pres_ind 4.8.4.17 callback_num_pres_ind 4.8.4.19 delivery_failure_reason 4.8.4.20 dest_addr_np_country 4.8.4.21 dest_addr_subunit 4.8.4.22 dest_addr_subunit 4.8.4.24 dest_addr_subunit 4.8.4.25 dest_network_id 4.8.4.26 dest_network_itype 4.8.4.27 dest_network_id 4.8.4.28 dest_network_itype 4.8.4.30<		
4.8.4.3 billing_identification 4.8.4.4 broadcast_area_identifier, failed_broadcast_area_identifier. 4.8.4.1 Broadcast_area_success 4.8.4.5 broadcast_content_type_info 4.8.4.6 broadcast_content_type. 4.8.4.7 broadcast_content_type 4.8.4.8 broadcast_content_type 4.8.4.9 broadcast_error_status 4.8.4.10 broadcast_error_status 4.8.4.11 broadcast_resp=class 4.8.4.12 broadcast_rep_num 4.8.4.13 broadcast_rep_num 4.8.4.14 broadcast_service_group 4.8.4.15 callback_num_atag 4.8.4.16 callback_num_tres_ind 4.8.4.17 callback_num_tres_ind 4.8.4.17 callback_num_tres_ind 4.8.4.18 congestion_state 4.8.4.19 delivery_failure_reason 4.8.4.20 dest_addr_np_information 4.8.4.21 dest_addr_np_iersolution 4.8.4.22 dest_addr_subunit 4.8.4.23 dest_network_id 4.8.4.24 dest_pearer_type 4.8.4.25 dest_network_id <td< td=""><td></td><td></td></td<>		
4.8.4.4 broadcast_area_identifier, failed_broadcast_area_identifier		
4.8.4.1 Broadcast Area Format types 4.8.4.5 broadcast_content_type_info 4.8.4.6 broadcast_content_type. 4.8.4.7 broadcast_content_type. 4.8.4.8 broadcast_end_time 4.8.4.9 broadcast_end_time 4.8.4.10 broadcast_end_time 4.8.4.11 broadcast_end_time 4.8.4.12 broadcast_end_time 4.8.4.13 broadcast_rep_num 4.8.4.14 broadcast_rep_num 4.8.4.15 callback_num 4.8.4.16 callback_num_atag 4.8.4.17 callback_num_pres_ind 4.8.4.18 congestion_state 4.8.4.19 dest_addr_np_country 4.8.4.20 dest_addr_np_ereason 4.8.4.21 dest_addr_np_resolution 4.8.4.22 dest_addr_subunit 4.8.4.24 dest_addr_subunit 4.8.4.25 dest_network_id 4.8.4.26 dest_network_type 4.8.4.27 dest_note_id 4.8.4.28 dest_subaddress 4.8.4.29 dest_telematics_id 4.8.4.29 dest_telematics_id 4.8.4	<u> </u>	
4.8.4.5broadcast_area_success4.8.4.6broadcast_content_type_info4.8.4.7broadcast_content_type4.8.4.8broadcast_content_type4.8.4.9broadcast_end_time4.8.4.10broadcast_error_status4.8.4.11broadcast_frequency_interval4.8.4.12broadcast_rep_num4.8.4.13broadcast_service_group4.8.4.14broadcast_service_group4.8.4.15callback_num4.8.4.16callback_num_atag4.8.4.17callback_num_pres_ind4.8.4.18congestion_state4.8.4.20dest_addr_np_country4.8.4.21dest_addr_np_resolution4.8.4.22dest_addr_subunit4.8.4.23dest_addr_subunit4.8.4.24dest_bearer_type4.8.4.25dest_network_id4.8.4.26dest_network_id4.8.4.27dest_subaddress4.8.4.31display_time4.8.4.31display_time4.8.4.33its_resplit4.8.4.34its_session_info		
4.8.4.6 broadcast_content_type_info 4.8.4.7 broadcast_content_type 4.8.4.8 broadcast_content_type 4.8.4.9 broadcast_end_time 4.8.4.9 broadcast_end_time 4.8.4.10 broadcast_end_time 4.8.4.11 broadcast_end_time 4.8.4.12 broadcast_frequency_interval 4.8.4.13 broadcast_rep_num 4.8.4.14 broadcast_service_group 4.8.4.15 callback_num 4.8.4.16 callback_num_atag 4.8.4.17 callback_num_pres_ind 4.8.4.18 congestion_state 4.8.4.20 dest_addr_np_country 4.8.4.21 dest_addr_np_resolution 4.8.4.22 dest_addr_subunit 4.8.4.23 dest_bearer_type 4.8.4.24 dest_bearer_type 4.8.4.25 dest_network_id 4.8.4.26 dest_note_id 4.8.4.29 dest_telematics_id 4.8.4.29 dest_telematics_id 4.8.4.29 dest_port 4.8.4.30 dest_port 4.8.4.31 display_time 4.8.4.33		
4.8.4.7 broadcast_content_type 4.8.4.8 broadcast_end_time 4.8.4.9 broadcast_enror_status 4.8.4.10 broadcast_error_status 4.8.4.11 broadcast_frequency_interval 4.8.4.12 broadcast_rep_num 4.8.4.13 broadcast_service_group 4.8.4.14 broadcast_service_group 4.8.4.15 callback_num_atag 4.8.4.16 callback_num_pres_ind 4.8.4.17 callback_num_pres_ind 4.8.4.18 congestion_state 4.8.4.19 delivery_failure_reason 4.8.4.20 dest_addr_np_country 4.8.4.21 dest_addr_np_resolution 4.8.4.23 dest_addr_subunit 4.8.4.24 dest_bearer_type 4.8.4.25 dest_network_id 4.8.4.26 dest_network_id 4.8.4.27 dest_subaddress 4.8.4.28 dest_subaddress 4.8.4.29 dest_port 4.8.4.29 dest_port 4.8.4.29 dest_port 4.8.4.20 dest_port 4.8.4.21 dest_port 4.8.4.22 dest_n		
4.8.4.8 broadcast_content_type 4.8.4.9 broadcast_error_status 4.8.4.10 broadcast_error_status 4.8.4.11 broadcast_frequency_interval 4.8.4.12 broadcast_repsage_class 4.8.4.13 broadcast_service_group 4.8.4.14 broadcast_service_group 4.8.4.15 callback_num	4.8.4.6 broadcast_content_type_info	139
4.8.4.8 broadcast_content_type 4.8.4.9 broadcast_error_status 4.8.4.10 broadcast_error_status 4.8.4.11 broadcast_frequency_interval 4.8.4.12 broadcast_repsage_class 4.8.4.13 broadcast_service_group 4.8.4.14 broadcast_service_group 4.8.4.15 callback_num		
4.8.4.9 broadcast_end_time 4.8.4.10 broadcast_error_status 4.8.4.11 broadcast_frequency_interval 4.8.4.12 broadcast_message_class 4.8.4.13 broadcast_rep_num 4.8.4.14 broadcast_service_group 4.8.4.15 callback_num 4.8.4.16 callback_num_atag 4.8.4.17 callback_num_pres_ind 4.8.4.18 congestion_state 4.8.4.19 delivery_failure_reason 4.8.4.19 delivery_failure_reason 4.8.4.20 dest_addr_np_information 4.8.4.21 dest_addr_np_resolution 4.8.4.23 dest_addr_subunit 4.8.4.24 dest_bearer_type 4.8.4.25 dest_network_id 4.8.4.26 dest_network_type 4.8.4.27 dest_subaddress 4.8.4.28 dest_subaddress 4.8.4.29 dest_telematics_id 4.8.4.31 display_time 4.8.4.32 dpf_result 4.8.4.33 its_session_info	4.8.4.8 broadcast content type	
4.8.4.10 broadcast_error_status 4.8.4.11 broadcast_frequency_interval 4.8.4.12 broadcast_message_class 4.8.4.13 broadcast_rep_num 4.8.4.14 broadcast_service_group 4.8.4.15 callback_num 4.8.4.16 callback_num_atag 4.8.4.17 callback_num_pres_ind 4.8.4.18 congestion_state 4.8.4.19 delivery_failure_reason 4.8.4.20 dest_addr_np_country 4.8.4.21 dest_addr_np_resolution 4.8.4.22 dest_addr_np_resolution 4.8.4.23 dest_addr_subunit 4.8.4.24 dest_addr_subunit 4.8.4.25 dest_network_id 4.8.4.26 dest_network_id 4.8.4.27 dest_node_id 4.8.4.28 dest_subaddress 4.8.4.29 dest_port 4.8.4.29 dest_port 4.8.4.31 display_time 4.8.4.33 its_session_info		
4.8.4.11 broadcast_frequency_interval. 4.8.4.12 broadcast_message_class 4.8.4.13 broadcast_rep_num 4.8.4.14 broadcast_service_group. 4.8.4.15 callback_num 4.8.4.16 callback_num_atag 4.8.4.17 callback_num_pres_ind 4.8.4.18 congestion_state 4.8.4.19 delivery_failure_reason 4.8.4.20 dest_addr_np_country 4.8.4.21 dest_addr_np_resolution 4.8.4.22 dest_addr_np_resolution 4.8.4.23 dest_addr_subunit 4.8.4.24 dest_bearer_type 4.8.4.25 dest_network_id 4.8.4.26 dest_network_type 4.8.4.27 dest_subaddress 4.8.4.28 dest_subaddress 4.8.4.29 dest_port 4.8.4.29 dest_port 4.8.4.29 dest_port 4.8.4.31 display_time 4.8.4.33 its_reply_type 4.8.4.34 its_session_info		
4.8.4.12 broadcast_message_class 4.8.4.13 broadcast_rep_num 4.8.4.14 broadcast_service_group 4.8.4.15 callback_num 4.8.4.15 callback_num_atag 4.8.4.16 callback_num_pres_ind 4.8.4.17 callback_num_pres_ind 4.8.4.17 callback_num_pres_ind 4.8.4.18 congestion_state 4.8.4.19 delivery_failure_reason 4.8.4.20 dest_addr_np_country 4.8.4.21 dest_addr_np_resolution 4.8.4.22 dest_addr_np_resolution 4.8.4.23 dest_addr_subunit 4.8.4.24 dest_bearer_type 4.8.4.25 dest_network_id 4.8.4.26 dest_network_type 4.8.4.27 dest_subaddress 4.8.4.28 dest_subaddress 4.8.4.29 dest_telematics_id 4.8.4.29 dest_port 4.8.4.30 dest_port 4.8.4.31 display_time 4.8.4.32 dpf_result 4.8.4.33 its_session_info		
4.8.4.13 broadcast_rep_num 4.8.4.14 broadcast_service_group 4.8.4.15 callback_num 4.8.4.15 callback_num_atag 4.8.4.16 callback_num_pres_ind 4.8.4.17 callback_num_pres_ind 4.8.4.18 congestion_state 4.8.4.19 delivery_failure_reason 4.8.4.20 dest_addr_np_country 4.8.4.21 dest_addr_np_resolution 4.8.4.22 dest_addr_np_resolution 4.8.4.23 dest_addr_subunit 4.8.4.24 dest_bearer_type 4.8.4.25 dest_network_id 4.8.4.26 dest_network_type 4.8.4.27 dest_subaddress 4.8.4.28 dest_subaddress 4.8.4.29 dest_telematics_id 4.8.4.29 dest_port 4.8.4.30 dest_port 4.8.4.31 display_time 4.8.4.32 dpf_result 4.8.4.33 its_session_info		
4.8.4.14 broadcast_service_group. 4.8.4.15 callback_num 4.8.4.15 callback_num_atag 4.8.4.16 callback_num_pres_ind 4.8.4.17 callback_num_pres_ind 4.8.4.18 congestion_state 4.8.4.19 delivery_failure_reason 4.8.4.20 dest_addr_np_country 4.8.4.21 dest_addr_np_resolution 4.8.4.22 dest_addr_np_resolution 4.8.4.23 dest_addr_subunit 4.8.4.24 dest_bearer_type 4.8.4.25 dest_network_id 4.8.4.26 dest_network_id 4.8.4.27 dest_subaddress 4.8.4.28 dest_subaddress 4.8.4.29 dest_port 4.8.4.30 dest_port 4.8.4.31 display_time 4.8.4.32 dpf_result 4.8.4.33 its_reply_type 4.8.4.34 its_session_info		
4.8.4.15 callback_num_atag 4.8.4.16 callback_num_pres_ind 4.8.4.17 callback_num_pres_ind 4.8.4.17 callback_num_pres_ind 4.8.4.18 congestion_state 4.8.4.19 delivery_failure_reason 4.8.4.20 dest_addr_np_country 4.8.4.21 dest_addr_np_information 4.8.4.22 dest_addr_np_resolution 4.8.4.23 dest_addr_subunit 4.8.4.24 dest_bearer_type 4.8.4.25 dest_network_id 4.8.4.26 dest_network_type 4.8.4.27 dest_subaddress 4.8.4.28 dest_subaddress 4.8.4.29 dest_port 4.8.4.30 dest_port 4.8.4.31 display_time 4.8.4.32 dpf_result 4.8.4.33 its_reply_type 4.8.4.34 its_session_info		
4.8.4.16 callback_num_pres_ind 4.8.4.17 callback_num_pres_ind 4.8.4.18 congestion_state 4.8.4.19 delivery_failure_reason 4.8.4.20 dest_addr_np_country 4.8.4.21 dest_addr_np_information 4.8.4.22 dest_addr_np_resolution 4.8.4.23 dest_addr_subunit 4.8.4.24 dest_bearer_type 4.8.4.25 dest_network_id 4.8.4.26 dest_network_type 4.8.4.27 dest_subaddress 4.8.4.29 dest_telematics_id 4.8.4.29 dest_port 4.8.4.31 display_time 4.8.4.32 dpf_result 4.8.4.33 its_reply_type 4.8.4.34 its_session_info	0 ,	
4.8.4.17 callback_num_pres_ind 4.8.4.18 congestion_state 4.8.4.19 delivery_failure_reason 4.8.4.20 dest_addr_np_country 4.8.4.21 dest_addr_np_information 4.8.4.22 dest_addr_np_resolution 4.8.4.23 dest_addr_subunit 4.8.4.24 dest_bearer_type 4.8.4.25 dest_network_id 4.8.4.26 dest_network_type 4.8.4.27 dest_subaddress 4.8.4.29 dest_telematics_id 4.8.4.30 dest_port 4.8.4.31 display_time 4.8.4.33 its_reply_type 4.8.4.34 its_session_info	—	
4.8.4.18 congestion_state 4.8.4.19 delivery_failure_reason 4.8.4.20 dest_addr_np_country 4.8.4.21 dest_addr_np_information 4.8.4.22 dest_addr_np_resolution 4.8.4.23 dest_addr_subunit 4.8.4.24 dest_bearer_type 4.8.4.25 dest_network_id 4.8.4.26 dest_network_type 4.8.4.27 dest_subaddress 4.8.4.29 dest_telematics_id 4.8.4.29 dest_port 4.8.4.30 dest_port 4.8.4.31 display_time 4.8.4.32 dp_result 4.8.4.33 its_reply_type 4.8.4.34 its_session_info	3	
4.8.4.19 delivery_failure_reason 4.8.4.20 dest_addr_np_country 4.8.4.21 dest_addr_np_information 4.8.4.22 dest_addr_np_resolution 4.8.4.23 dest_addr_subunit 4.8.4.24 dest_bearer_type 4.8.4.25 dest_network_id 4.8.4.26 dest_network_type 4.8.4.27 dest_subaddress 4.8.4.29 dest_telematics_id 4.8.4.30 dest_port 4.8.4.31 display_time 4.8.4.32 dpf_result 4.8.4.33 its_reply_type 4.8.4.34 its_session_info	/ _	
4.8.4.20 dest_addr_np_country 4.8.4.21 dest_addr_np_information 4.8.4.22 dest_addr_np_resolution 4.8.4.23 dest_addr_subunit 4.8.4.24 dest_bearer_type 4.8.4.25 dest_network_id 4.8.4.26 dest_network_type 4.8.4.27 dest_node_id 4.8.4.28 dest_subaddress 4.8.4.29 dest_telematics_id 4.8.4.30 dest_port 4.8.4.31 display_time 4.8.4.32 dpf_result 4.8.4.33 its_reply_type 4.8.4.34 its_session_info		
4.8.4.21 dest_addr_np_information 4.8.4.22 dest_addr_np_resolution 4.8.4.23 dest_addr_subunit 4.8.4.24 dest_addr_subunit 4.8.4.25 dest_bearer_type 4.8.4.26 dest_network_id 4.8.4.27 dest_network_type 4.8.4.28 dest_subaddress 4.8.4.29 dest_telematics_id 4.8.4.30 dest_port 4.8.4.32 dpf_result 4.8.4.33 its_reply_type 4.8.4.34 its_session_info	/	
4.8.4.22 dest_addr_np_resolution 4.8.4.23 dest_addr_subunit 4.8.4.24 dest_bearer_type 4.8.4.25 dest_network_id 4.8.4.26 dest_network_type 4.8.4.27 dest_node_id 4.8.4.28 dest_subaddress 4.8.4.29 dest_telematics_id 4.8.4.30 dest_port 4.8.4.31 display_time 4.8.4.32 dpf_result 4.8.4.33 its_reply_type 4.8.4.34 its_session_info	4.8.4.20 dest_addr_np_country	148
4.8.4.23 dest_addr_subunit 4.8.4.24 dest_bearer_type 4.8.4.25 dest_network_id 4.8.4.26 dest_network_type 4.8.4.27 dest_node_id 4.8.4.28 dest_subaddress 4.8.4.29 dest_telematics_id 4.8.4.30 dest_port 4.8.4.31 display_time 4.8.4.32 dpf_result 4.8.4.33 its_reply_type 4.8.4.34 its_session_info	4.8.4.21 dest_addr_np_information	148
4.8.4.24 dest_bearer_type 4.8.4.25 dest_network_id 4.8.4.26 dest_network_type 4.8.4.27 dest_node_id 4.8.4.28 dest_subaddress 4.8.4.29 dest_telematics_id 4.8.4.30 dest_port 4.8.4.32 dpf_result 4.8.4.33 its_reply_type 4.8.4.34 its_session_info	4.8.4.22 dest addr np resolution	
4.8.4.24 dest_bearer_type 4.8.4.25 dest_network_id 4.8.4.26 dest_network_type 4.8.4.27 dest_node_id 4.8.4.28 dest_subaddress 4.8.4.29 dest_telematics_id 4.8.4.30 dest_port 4.8.4.32 dpf_result 4.8.4.33 its_reply_type 4.8.4.34 its_session_info	4.8.4.23 dest addr subunit	149
4.8.4.25 dest_network_id 4.8.4.26 dest_network_type 4.8.4.27 dest_node_id 4.8.4.28 dest_subaddress 4.8.4.29 dest_telematics_id 4.8.4.30 dest_port 4.8.4.31 display_time 4.8.4.32 dpf_result 4.8.4.33 its_reply_type 4.8.4.34 its_session_info		
4.8.4.26 dest_network_type 4.8.4.27 dest_node_id 4.8.4.28 dest_subaddress 4.8.4.29 dest_telematics_id 4.8.4.30 dest_port 4.8.4.31 display_time 4.8.4.32 dpf_result 4.8.4.33 its_reply_type 4.8.4.34 its_session_info		
4.8.4.27 dest_node_id 4.8.4.28 dest_subaddress 4.8.4.29 dest_telematics_id 4.8.4.30 dest_port 4.8.4.31 display_time 4.8.4.32 dpf_result 4.8.4.33 its_reply_type 4.8.4.34 its_session_info	— —	
4.8.4.28 dest_subaddress. 4.8.4.29 dest_telematics_id 4.8.4.30 dest_port. 4.8.4.31 display_time 4.8.4.32 dpf_result 4.8.4.33 its_reply_type 4.8.4.34 its_session_info.	//	
4.8.4.29 dest_telematics_id 4.8.4.30 dest_port 4.8.4.31 display_time 4.8.4.32 dpf_result 4.8.4.33 its_reply_type 4.8.4.34 its_session_info		
4.8.4.30 dest_port 4.8.4.31 display_time 4.8.4.32 dpf_result 4.8.4.33 its_reply_type 4.8.4.34 its_session_info	-	
4.8.4.31 display_time 4.8.4.32 dpf_result 4.8.4.33 its_reply_type 4.8.4.34 its_session_info		
4.8.4.32 dpf_result 4.8.4.33 its_reply_type 4.8.4.34 its_session_info		
4.8.4.33 its_reply_type 4.8.4.34 its_session_info		
4.8.4.34 its_session_info		
		152
4.8.4.35 Janquage indicator	4.8.4.34 its_session_info	153
	4.8.4.35 language_indicator	



4.8.4.36	message payload	154
4.8.4.37	message_state	154
4.8.4.38	more_messages_to_send	154
4.8.4.39	ms availability status	
4.8.4.40	ms_msg_wait_facilities	
4.8.4.41	ms_validity	
4.8.4.42	network error code	157
4.8.4.43	number of messages	157
4.8.4.44	payload_type	158
4.8.4.45	privacy_indicator	158
4.8.4.46	qos_time_to_live	159
4.8.4.47	receipted_message_id	159
4.8.4.48	sar_msg_ref_num	159
4.8.4.49	sar_segment_seqnum	160
4.8.4.50	sar_total_segments	160
4.8.4.51	sc_interface_version	160
4.8.4.52	set_dpf	161
4.8.4.53	sms_signal	161
4.8.4.54	source_addr_subunit	161
4.8.4.55	source_bearer_type	162
4.8.4.56	source_network_id	
4.8.4.57	source_network_type	164
4.8.4.58	source_node_id	164
4.8.4.59	source_port	164
4.8.4.60	source_subaddress	
4.8.4.61	source_telematics_id	165
4.8.4.62	user_message_reference	166
4.8.4.63	user_response_code	166
4.8.4.64	ussd_service_op	



List Of Tables

Table 1-1 Glossary	13
Table 1-2 References	16
Table 1-3 SMPP Protocol Versions	18
Table 1-4 Session Management Operations	22
Table 1-5 Message Submission Operations	23
Table 1-6 Message Delivery Operations	23
Table 1-7 Message Broadcast Operations	23
Table 1-7 message broadcast Operations	23
Table 1-9 Anciliary Broadcast Operations	24
•	
Table 2-1 Operation Matrix	30
Table 2-2 SMPP Session Timers	41
Table 3-1 SMPP PDU Parameter Types	50
Table 3-2 SMPP PDU Parameter Type NULL Settings	51
Table 3-3 SMPP PDU Parameter Type Size Notation	52
Table 3-4 SMPP PDU Format	53
Table 3-5 SMPP PDU Format	53
Table 4-1 bind_transmitter PDU	57
Table 4-2 bind_transmitter_resp PDU	57
Table 4-3 <i>bind_receiver</i> PDU	58
Table 4-4 <i>bind_receiver_resp</i> PDU	59
Table 4-5 bind_transceiver PDU	60
Table 4-6 bind_transceiver_resp PDU	60
Table 4-7outbind PDU	61
Table 4-8 unbind PDU	61
Table 4-9 unbind_resp PDU	62
Table 4-10 enquire_link PDU	63
Table 4-11 enquire_link_resp PDU	63
Table 4-12 alert_notification PDU	64
Table 4-13 generic_nack PDU	65
Table 4-14 submit_sm PDU	68
Table 4-15 submit_sm_resp PDU	68
Table 4-16 data_sm PDU	70
Table 4-17 data_sm_resp PDU	70
Table 4-18 submit multi PDU	73
Table 4-19 submit_multi_resp PDU	74
Table 4-20 Message Submission Request TLVs	77
Table 4-21 Message Submision Response TLVs	77
Table 4-22 deliver_sm PDU	87
Table 4-23 deliver sm resp PDU	88
Table 4-24 Message Delivery Request TLVs	89
Table 4-25 Message Delivery Response TLVs	90
	90
Table 4-26 broadcast_sm PDU	
Table 4-27 broadcast_sm_resp PDU	96
Table 4-28 Broadcast Request Optional TLVs	98
Table 4-29 Broadcast Response Optional TLVs	99
Table 4-30 cancel_sm PDU	101
Table 4-31 cancel_sm_resp PDU	102
Table 4-32 query_sm PDU	103
Table 4-33 query_sm_resp PDU	103
Table 4-34 replace_sm PDU	105
Table 4-35 replace_sm_resp PDU	106
Table 4-36 Message Replacement TLVs	106
Table 4-37 query_broadcast_sm PDU	108
Table 4-38 Query Broadcast Optional TLVs	108
Table 4-39 query_broadcast_sm_resp PDU	109
Table 4-40 cancel_broadcast_sm PDU	111
Table 4-41 cancel_broadcast_sm_resp PDU	112



Table 4-42 TON Values	113
Table 4-43 NPI Values	113
Table 4-44 command_id Values	116
Table 4-45 command_status Values	122
Table 4-46 data_coding Values	123
Table 4-47 dest_flag Values	124
Table 4-48 esm class Bit Values	125
Table 4-49 interface_version Values	126
Table 4-50 message_state Values	128
Table 4-51 priority flag Values	129
Table 4-52 registered_delivery Values	130
Table 4-53 replace_if_present Values	131
Table 4-54 Absolute UTC Time Format	132
Table 4-55 Relative Time Format	132
Table 4-56 service_type Values	133
	134
Table 4-57 sm_default_msg_id Values	
Table 4-58 sm_length Values	134
Table 4-59 TLV Tag Value Ranges	135
Table 4-60 TLV Tag Definitions	137
Table 4-61 additional_status_info_text TLV	137
Table 4-62 alert_on_message_delivery TLV	137
Table 4-63 <i>billing_identification</i> TLV	138
Table 4-64 broadcast area identifier TLV	138
Table 4-65 Broadcast Area Format Types	138
Table 4-66 broadcast_area_success TLV	139
— — —	
Table 4-67 broadcast_content_type_info TLV	139
Table 4-68 broadcast_channel_indicator TLV	139
Table 4-69 broadcast_content_type TLV	141
Table 4-70 broadcast_end_time TLV	142
Table 4-71 broadcast_error_status TLV	142
Table 4-72 broadcast_frequency_interval TLV	143
Table 4-73 broadcast_message_class TLV	143
Table 4-74 broadcast_rep_num TLV	144
Table 4-75 broadcast service group TLV	145
Table 4-76 callback num TLV	145
Table 4-77 callback_num_atag TLV	146
Table 4-78 callback_num_pres_ind TLV	146
Table 4-79 congestion_state TLV	147
Table 4-80 delivery_failure_reason TLV	147
Table 4-81 dest_addr_np_country TLV	148
Table 4-82 dest_addr_np_information TLV	148
Table 4-83 dest_addr_np_resolution TLV	148
Table 4-84 dest_addr_subunit TLV	149
Table 4-85 dest_bearer_type TLV	149
Table 4-86 dest network id TLV	149
— —	
Table 4-87 dest_network_type TLV	150
Table 4-88 dest_node_id TLV	150
Table 4-89 dest_subaddress TLV	150
Table 4-90 dest_telematics_id_TLV	151
Table 4-91 dest port TLV	151
Table 4-92 display_time TLV	151
Table 4-93 dpf_result TLV	152
Table 4-94 its_reply_type TLV	152
Table 4-95 its_session_info TLV	153
Table 4-96 language_indicator TLV	153
Table 4-97 message_payload TLV	154
Table 4-98 message_state TLV	154
Table 4-99 more_messages_to_send TLV	154
Table 4-100 ms_availability_status TLV	155



Table 4-101 ms_msg_wait_facilities TLV Table 4-102 ms_validity TLV Table 4-103 network_error_code TLV Table 4-104 number_of_messages TLV Table 4-105 payload_type TLV Table 4-106 privacy_indicator TLV Table 4-106 privacy_indicator TLV Table 4-107 qos_time_to_live TLV Table 4-108 receipted_message_id TLV Table 4-109 sar_msg_ref_num TLV Table 4-109 sar_segment_seqnum TLV Table 4-110 sar_segment seqnum TLV Table 4-110 sar_segments TLV Table 4-111 sar_total_segments TLV Table 4-112 sc_interface_version TLV Table 4-113 set_dpf TLV Table 4-114 sms_signal TLV Table 4-115 source_addr_subunit TLV Table 4-116 source_bearer_type TLV Table 4-117 source_network_id TLV Table 4-118 source_network_type TLV Table 4-119 source_node_id TLV Table 4-120 source_port TLV Table 4-121 source_subaddress TLV Table 4-122 source_telematics_id TLV	$\begin{array}{c} 155\\ 156\\ 157\\ 157\\ 158\\ 159\\ 159\\ 160\\ 160\\ 160\\ 160\\ 161\\ 161\\ 161\\ 162\\ 163\\ 164\\ 164\\ 164\\ 165\\ 165\\ 165\end{array}$
Table 4-121 source_subaddress TLVTable 4-122 source_telematics_id TLVTable 4-123 user_message_reference TLVTable 4-124 user_response_code TLV	165 166 166
Table 4-125 ussd_service_op TLV	166



List Of Figures

Figure 1-1 SMPP Network Diagram	.12
Figure 2-1 Application Layer Communication Between ESME and MC	25
Figure 2-2 Open State	
Figure 2-3 Bound_TX State	
Figure 2-4 Bound RX State	
Figure 2-5 Bound_TRX State	
Figure 2-6 Outbound State	
Figure 2-7 Bound_RX State from Outbound State	
Figure 2-8 Example Transmitter Session	
Figure 2-9 Example Receiver Session	.32
Figure 2-10 Example Transceiver Session	
Figure 2-11 Example Transmitter Session (Cell Broadcast Entity)	34
Figure 2-12 Example Outind Session	35
Figure 2-13 Transceiver Session demonstrating PDU Sequencing	36
Figure 2-14 Asynchronous Transmitter Session	.38
Figure 2-15 Asychronous Windowing	39
Figure 2-16 Flow Control & Congestion Avoidance using the congestion_state TLV	44
Figure 2-17 ESME-MC SMPP session using a secure VPN	45
Figure 2-18 ESME-MC SMPP session using a secure tunnel	46
Figure 4-1 Registered Delivery	80
Figure 4-2 Store and Forward Mode	82
Figure 4-3 Datagram Message Mode compare to Store and Forward Mode	
Figure 4-4 Transaction Mode	.84
Figure 4-2 Store and Forward Mode Figure 4-3 Datagram Message Mode compare to Store and Forward Mode	.82 .83



1 Introduction

The SMS Forum, a non-profit organisation dedicated to the promotion of SMS within the wireless industry, manages the Short Message Peer to Peer (SMPP) protocol. The specification and related documentation is available from the SMS Forum Website http://www.smsforum.net

SMPP is an open, industry standard protocol designed to provide a flexible data communications interface for the transfer of short message data between External Short Message Entities (ESME), Routing Entities (RE) and Message Centres.

A Message Centre (MC) is a generic term used to describe systems such as a Short Message Service Centre (SMSC), GSM Unstructured Supplementary Services Data (USSD) Server, or Cell Broadcast Centre (CBC).

A ESME typically represents a fixed network SMS client, such as a WAP Proxy Server, E-Mail Gateway, or Voice Mail Server. It may also represent a Cell Broadcast Entity (CBE).

A Routing Entity (RE) is a generic term for a network element that is utilized for MC to MC, and ESME to MC message routing. A RE has the ability to emulate the functionality associated with both a MC and an ESME. To an ESME, a RE appears as a MC and to a MC, a RE appears as an ESME. A carrier may utilise REs to hide a network of Message Centres, presenting only the REs as the external interface point for ESMEs.

The following diagram illustrates the context of SMPP in a mobile network:

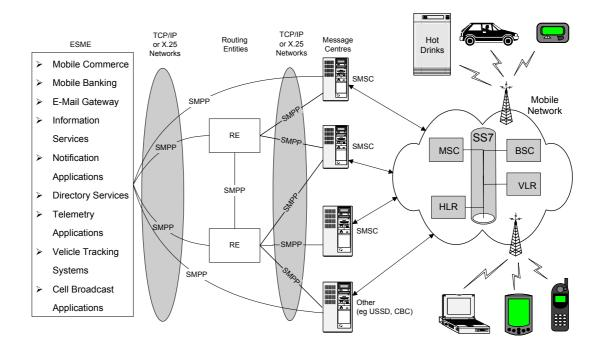


Figure 1-1 SMPP Network Diagram



1.1 Scope Of This Document

This document defines Version 5.0 of the SMPP protocol. It is intended for designers and implementers of a SMPP v5.0 interface between Message Centres, Routing Entities (RE) and External Short Message Entities (ESME).

1.2 Glossary

Term	Definition		
ACK	Acknowledgement		
API	Application Programming Interface		
BTS	Base Transceiver Station		
CBE	Cell Broadcast Entity, an ESME specifically designed for Cell Broadcast		
CDR	Call Detail Record		
ESME	External Short Message Entity.		
ETSI	European Telecommunications Standards Institute		
HEADER	Leading portion of the SMPP message, common to all SMPP PDUs		
MB	Message Bureau - This is typically an operator message bureau.		
MC	Message Centre - A generic term used to describe various types of SMS Gateways.		
MCC	Mobile Country Code		
MNC	Mobile Network Code		
MS	Mobile Station		
MSB	Most Significant Byte		
MSC	Mobile Switching Centre		
MWI	Message Waiting Indication		
NACK	Negative Acknowledgement		
NSAP	Network Service Access Point		
PDU	Protocol Data Unit		
PSSD	Process Unstructured Supplementary Services Data		
PSSR	Process Unstructured Supplementary Services Request		
RE	Routing Entity		
SME	Short Message Entity		
SMPP	Short Message Peer to Peer Protocol		
SMSC	Short Message Service Centre		
TIA	Telecommunications Industry Association		
TLV	Tag/Length/Value. New style format for SMPP fields used to enhance existing PDUs with new features. Also known as Optional Parameter		
UDHI	User Data Header Indicator		
URL	Uniform Resource Locator		
USSN	Unstructured Supplementary Services Notification		
USSR	Unstructured Supplementary Services Request		
VMA	Voicemail Alert		
VPS	Voice Processing System		
WAP	Wireless Application Protocol (http://www.wapforum.org)		
WCMP	Wireless Control Message Protocol		
WDP	Wireless Datagram Protocol		

Table 1-1 Glossary



1.3 References

Ref.	Document Title	Document Number	Version Number
[1] [GSM 03.03]	Digital Cellular Telecommunications System (Phase 2+); Numbering, Addressing and Identification (Release 1998)	GSM 03.03 http://www.etsi.fr 3GPP http://www.3GPP.org	v7.6.0
[2] [GSM 03.38]	"Digital Cellular telecommunication s system (Phase 2+); Alphabets and language specific information".	[GSM 03.38] http://www.etsi.fr Superseded by [19]	v5.6.1 Jan. '98
[3] [GSM 03.40]	Technical Realisation of the Short Message Service Point to Point	GSM 03.40 http://www.etsi.fr Superseded by [20]	v5.7.1
[4] [GSM MAP 09.02]	GSM Mobile Application Part	[GSM MAP 09.02] http://www.etsi.fr Superseded by [23]	v5.11.0
[5] [IS637]	Short Message Service for Spread Spectrum Systems	TIA/EIA/IS-637-A	Rev A
[6] [IS824]	Generic Broadcast Teleservice Transport Capability: Network Perspective.	TIA/EIA/IS-824	For inclusion in IS41 Rev F
[7] [IS630]	Broadcast Teleservice Transport -Broadcast Air Interface Transport (BATS).	TIA/EIA/IS-136-630	Aug 31 st 1999 ANSI TIA/EIA- 136 Rev.A
[8] [TSAR]	Teleservice Segmentation and Reassembly (TSAR)	TIA/EIA-136-620	Rev 0
[9] [CMT-136]	Short Message Service - Cellular Messaging Teleservice	TIA/EIA-136-710-A	Rev A
[10][GUTS]	General UDP Transport Service (GUTS)	TIA/EIA-136-750	Rev 0



Ref.	Document Title	Document Number	Version Number
[11][ANSI-41]	Cellular Radio- Telecommunications Intersystem Operations	TIA/EIA-41.D	Rev D
[12][TSB29-D]	International Implementation of Wireless Telecommunications Systems	TIA/EIA	Rev D December 2000
[13][WAPARCH]	Wireless Application Protocol Architecture Specification	WAP Forum http://www.wapforum. org	Version 30- Apr 1998
[14][WCMP]	Wireless Control Message Protocol Specification	WAP Forum http://www.wapforum. org	Version 4-Aug-1999
[15][WDP]	Wireless Datagram Protocol Specification	WAP Forum http://www.wapforum. org	Version 5-Nov-1999
[16][ITUT X.213]	Open Systems Interconnection - Network Service Definition	[ITUT X.213]	11/95
[17][KOR ITS]	PCS operators common standards for handset-SMS functionalities	PCS standardization committee PCS-SMS-97-05-28	1.06 Rev 99-04-30
[18][3GPP TS 23.032]	Universal Geographical Area Description (GAD) (Release 4)	3GPP http://www.3gpp.org	Version 4.0.0
[19][3GPP TS 23.038]	Alphabets and language-specific information (Release 4)	3GPP http://www.3gpp.org	Version 5.0.0
[20][3GPP TS 23.040]	Technical Realization of the Short Message Service (SMS) (Release 4)	3GPP http://www.3gpp.org	Version 5.3.0
[21][3GPP TS 23.041]	Technical Realization of Cell Broadcast Service. (Release 4)	3GPP http://www.3gpp.org	Version 4.2.0
[22][3GPP TS 23.049]	Example protocol stacks for interconnecting Cell Broadcast Centre (CBC) and Base Station Controller (BSC). (Release 1998)	3GPP http://www.3gpp.org	Version 7.0.0



Ref.	Document Title	Document Number	Version Number
[23][3GPP TS 29.002]	Mobile Application Part (MAP) Specification (Release 4)	3GPP	Version 4.6.0

Table 1-2 References

1.4 SMPP Overview

The following sub-sections overview the basic concepts and characteristics of SMPP. Many of these characteristics will be discussed in greater detail throughout the document.



1.4.1 Protocol Versions

Several versions of the SMPP protocol exist. The following table explains the differences between each version:

Protocol Version	Owner	Description
V5.0 2003	SMS Forum	This version is an enhancement of SMPP V3.4. The version number change from 3.4 to 5.0 is intended to avoid confusion with the proprietary Logica SMPP V4.0 specification.
		The specification incorporates many changes defined by the SMS Forum during the lifetime of V3.4. The layout has also been revised to cater for a more detailed and clearer description of the protocol functionality.
		The new features are summarized as follows:
		 Addition of Cell Broadcast operations for use with CBCs (Cell Broadcast Centres).
		 New registered mode for "successful delivery only" receipting.
		 Enhanced the <i>network_error_code</i> TLV to classify several additional error types.
		 New congestion_state TLV added to support flow control and congestion avoidance.
		 Added ussd_service_op TLV support to deliver_sm for bi- directional USSD.
		 Added additional error codes for service_type restrictions (ESME_RSERTYPDENIED, ESME_RSERTYPUNAUTH, ESME_RSERTYPUNAVAIL)
		 Added error code, ESME_RPROHIBITED to indicate a prohibited operation.
		 Added <i>billing_identification</i> TLV to support pass-through billing information between ESME and MC.
		 Enhanced alert_on_message_delivery TLV to support new alert modes for CDMA.
		 Added dest_addr_np_country, dest_addr_np_information, dest_addr_np_resolution TLVs to enable the encoding of number portability information for inter-carrier routing.
		 Added end point Identification TLVs (source_network_id, source_node_id, dest_network_id, dest_node_id) to enable intelligent routing with intra- and inter-carrier architectures.



Protocol Version	Owner	Description
V3.4 1999	SMS Forum	This version of SMPP is based on V3.3 and was intended to provide a fully backward compatible specification to V3.3. The differences are summarized as follows:
		 Removal of Query_last_messages operation
		 Removal of Query_message_details operation
		Removal of Param_retrieve operation
		 Addition of Outbind operation to provide support for MC- initiated sessions.
		 Addition of data_sm operation to provide support for a lightweight submission operation applicable to WAP.
		 Addition of message modes to provide datagram and transaction mechanisms for message submission.
		 Error code set rationalized to remove vendor specific characteristics and make the protocol more applicable as an open interface.
		 Optional Parameters (TLVs) introduced as a means of extending PDUs in a backward compatible manner.
		 Protocol ownership transferred in full to the SMS Forum (formerly SMPP Developers Forum)
V4.0 1997	Logica Aldiscon Ltd. (Logica plc.)	This version of SMPP was an independent version of the protocol designed and customized for the PDC market in Japan. It introduced features such as optional parameters, user message references and Outbind. The protocol remains proprietary and fully owned by Logica plc.
SMPP-P V1.0 - V1.3 1994-1997	Aldiscon Ltd. (Logica plc.)	This was a set of protocol extensions designed to provide subscriber and distribution list provisioning services.
V1.0 - V3.3 1991-1997	Aldiscon Ltd. (Logica plc.)	The original specification as defined and owned by Aldiscon Ltd. (now Logica). Version 1.0 of this protocol also features in GSM 03.39 version 4.0.0 ETR 243: November 1995.

Table 1-3 SMPP Protocol Versions

1.4.2 Supported Cellular Technologies

SMPP is designed to support short messaging functionality for any cellular technology and has specific applications and features for technologies such as:

- GSM
- UMTS
- IS-95 (CDMA)
- CDMA2000 (1xRTT & 3xRTT)
- ANSI-136 (TDMA)
- iDEN



1.4.3 Typical Applications of SMPP

The variety of messaging applications, particularly SMS for which SMPP can be employed, is almost boundless. Wireless Operators, Message Centre vendors, Infrastructure Providers, and application developers are constantly developing new applications for SMS. SMPP is ideal as an access protocol for these applications. The following summarises common applications of SMPP:

- Voicemail alerts originating from a VPS (Voice Processing System), indicating voice messages at a customer's mailbox. This is arguably one of the first ESME-based applications of SMS and is still heavily used in the industry.
- Numeric and alphanumeric paging services. With an SMS-capable phone, the need to carry both pager and phone is drastically reduced.
- Information services. For example, an application that enables mobile subscribers to query currency rates or share-price information from a database or the WWW and have it displayed as a short message on the handsets.
- Calls directly dialled or diverted to a message-bureau operator, who forwards the message to the MC, for onward delivery to a subscriber's handset.
- Directory services. For example a subscriber calls a directory service requesting information on restaurants in a given area. The operator lists out available restaurants and sends the appropriate information as an SMS to the caller.
- Location-based services. These include applications that use mobile hardware to send GPS or cell data across SMS and using a MC, relay these messages to an ESME. The ESME may then use the collected data to manage services such as taxi assignment, stolen vehicle tracking and logistics control.
- Telemetry applications. For example, a household meter that transmits a short message to a utility company's billing system to automatically record customer usage.
- Security applications such as alarm systems that can use SMS services for remote access and alerting purposes. For example, a parent receives an SMS from his security company to inform him that his daughter has arrived home and keyed in her access code.
- WAP Proxy Server. A WAP Proxy Server acts as the WAP gateway for wireless Internet applications. A WAP Proxy Server may select an SMS or USSD bearer for sending WDP datagrams to and receiving WDP datagrams from a mobile station.
- Online Banking, Share Dealing and E-Commerce, A mobile user could use SMS to send messages to an ESME requesting the purchase of products, shares etc. Likewise, a subscriber may use SMS to access banking services such as bill payment and funds transfer.
- Gaming and SMS Chat. Mobile users can interact with each other by means of a central server (ESME) and use this interaction as a means of playing wireless games, dating or SMS chat services similar to the concept of instant messaging and Internet room. These services have already appeared in the form of SMS-TV and SMS-Radio services.
- MMS Notification. In Multimedia Messaging, SMS is a bearer for the Multimedia Message Notification, which informs the recipient MMS user agent that a multimedia message is available on the Multimedia Message Centre.



 Cell Broadcast Services. Applications designed to support geographical messaging such as traffic alerts and emergency services, may use the Cell Broadcast features of SMPP to upload messages for periodic broadcast to subscribers within a given location.

1.4.4 SMPP Sessions

In order to make use of the SMPP Protocol, a SMPP session must be established between the ESME and Message Centre or SMPP Routing Entity where appropriate. The established session is based on an application layer TCP/IP or X.25 connection between the ESME and MC/RE and is usually initiated by the ESME.

There are three forms of ESME-initiated session:

- Transmitter (TX) when authenticated as a transmitter, an ESME may submit short messages to the MC for onward delivery to Mobile Stations (MS). A transmitter session will also allow an ESME cancel, query or replace previously submitted messages. Messages sent in this manner are often called mobile terminated messages.
- Receiver (RX)

A receiver session enables an ESME to receive messages from a MC. These messages typically originate from mobile stations and are referred to as mobile originated messages.

• Transceiver (TRX)

A TRX session is a combination of TX and RX, such that a single SMPP session can be used to submit mobile terminated messages and receive mobile originated messages.

Additionally, the Message Centre can establish a SMPP session by connecting to the ESME. This is referred to as an Outbind Session.



1.4.5 **Protocol Operations and PDUs**

The SMPP protocol is basically a set of operations, each one taking the form of a request and response Protocol Data Unit (PDU). For example, if an ESME wishes to submit a short message, it may send a *submit_sm* PDU to the MC. The MC will respond with a *submit_sm_resp* PDU, indicating the success or failure of the request. Likewise, if a MC wishes to deliver a message to an ESME, it may send a *deliver_sm* PDU to an ESME, which in turn will respond with a *deliver_sm_resp* PDU as a means of acknowledging the delivery.

Some operations are specific to an ESME with others specific to the MC. Others may be specific to a given session type. Referring to the *submit_sm* and deliver_sm examples above, an ESME may send a submit_sm to a MC only if it has established a TX or TRX session with that Message Centre. Likewise, a MC may send *deliver_sm* PDUs only to ESMEs that have established RX or TRX sessions.

Operations are broadly categorised into the following groups:

- Session Management
 These operations are designed to enable the establishment of SMPP sessions
 between an ESME and MC and provide means of handling unexpected errors.
- Message Submission These operations are designed specifically for the submission of messages from ESME(s) to the MC.
- Message Delivery These operations enable a MC to deliver messages to the ESME.
- Message Broadcast These operations are designed to provide Cell Broadcast service within a Message Centre.
- Ancillary Operations These operations are designed to provide enhanced features such as cancellation, query or replacement of messages.

The following sub-sections list each category and its associated operations.

SMPP PDU Name	Description
bind_transmitter	Authentication PDU used by a transmitter ESME to bind to the Message Centre. The PDU contains identification information and an access password for the ESME.
bind_transmitter_resp	Message Centre response to a bind_transmitter PDU. This PDU indicates the success or failure of the ESME's attempt to bind as a transmitter
bind_receiver	Authentication PDU used by a receiver ESME to bind to the Message Centre. The PDU contains identification information, an access password for the ESME and may also contain routing information specifying the range of addresses serviced by the ESME.
bind_receiver_resp	Message Centre response to a bind_receiver PDU. This PDU indicates the success or failure of the ESME's attempt to bind as a receiver
bind_transceiver	Authentication PDU used by a transceiver ESME to bind to the Message Centre. The PDU contains identification information, an access password for the ESME and may also contain routing information specifying the range of addresses serviced by the ESME.

1.4.5.1 Session Management Operations



SMPP PDU Name	Description
bind_transceiver_resp	Message Centre response to a <i>bind_transceiver</i> PDU. This PDU indicates the success or failure of the ESME's attempt to bind as a transceiver
outbind	Authentication PDU used by a Message Centre to Outbind to an ESME to inform it that messages are present in the MC. The PDU contains identification, and access password for the ESME. If the ESME authenticates the request, it will respond with a <i>bind_receiver</i> or <i>bind_transceiver</i> to begin the process of binding into the MC.
unbind	This PDU can be sent by the ESME or MC as a means of initiating the termination of a SMPP session.
unbind_resp	This PDU can be sent by the ESME or MC as a means of acknowledging the receipt of an unbind request. After sending this PDU the MC typically closes the network connection.
enquire_link	This PDU can be sent by the ESME or MC to test the network connection. The receiving peer is expected to acknowledge the PDU as a means of verifying the test.
enquire_link_resp	This PDU is used to acknowledge an <i>enquire_link</i> request sent by an ESME or MC.
alert_notification	A MC sends an <i>alert_notification</i> to an ESME as a means of alerting it to the availability of an SME.
generic_nack	This PDU can be sent by an ESME or MC as a means of indicating the receipt of an invalid PDU. The receipt of a <i>generic_nack</i> usually indicates that the remote peer either cannot identify the PDU or has deemed it an invalid PDU due to its size or content.

Table 1-4 Session Management Operations

1.4.5.2 Message Submission Operations

SMPP PDU Name	Description
submit_sm	A transmitter or transceiver ESME, wishing to submit a short message, can use this PDU to specify the sender, receiver and text of the short message. Other attributes include message priority, data coding scheme, validity period etc.
submit_sm_resp	The MC response to a <i>submit_sm</i> PDU, indicating the success or failure of the request. Also included is a MC <i>message_id</i> that can be used in subsequent operations to query, cancel or replace the contents of an undelivered message.
submit_multi	A variation of the <i>submit_sm</i> PDU that supports up to 255 recipients for the given message.
submit_multi_resp	The MC response to a <i>submit_multi</i> PDU. This is similar to the <i>submit_sm_resp</i> PDU. The main difference is that where some of the specified recipients were either invalid or rejected by the Message Centre, the PDU can specify the list of failed recipients, appending a specific error code for each one, indicating the reason the recipient was invalid. Also included is a MC <i>message_id</i> that can be used in subsequent operations to query, cancel or replace the contents of an undelivered message.
data_sm	<i>data_sm</i> is a streamlined version of the <i>submit_sm</i> operation, designed for packet-based applications that do not demand extended functionality normally available in the <i>submit_sm</i> operation. ESMEs implementing WAP over a SMS bearer typically use this operation.
data_sm_resp	The MC response to a <i>data_sm</i> PDU, indicating the success or



SMPP PDU Name	Description
	failure of the request. Also included is a MC <i>message_id</i> that can be used in subsequent operations to query, cancel or replace the contents of an undelivered message.

Table 1-5 Message Submission Operations

1.4.5.3 Message Delivery Operations

SMPP PDU Name	Description
deliver_sm	Deliver_sm is the symmetric opposite to submit_sm and is used by
	a MC to deliver a message to a receiver or transceiver ESME.
deliver_sm_resp	This PDU indicates the ESMEs acceptance or rejection of the
	delivered message. The error returned by the ESME can cause the
	message to be retried at a later date or rejected there and then.
data_sm	Data_sm can also be used for message delivery from Message
	Centre to the ESME. ESMEs implementing WAP over SMS
	typically use this operation.
data_sm_resp	The ESME response to a <i>data_sm</i> PDU, indicating the success or
	failure of the MC-initiated delivery request.

Table 1-6 Message Delivery Operations

1.4.5.4 Message Broadcast Operations

SMPP PDU Name	Description
broadcast_sm	A broadcast ESME, wishing to broadcast a short message, can use this PDU to specify the alias, geographical areas, and text of the short message.
broadcast_sm_resp	The MC response to a <i>broadcast_sm</i> PDU, indicating the success or failure of the request. Also included is a MC <i>message_id</i> that can be used in subsequent operations to query or cancel the message.

Table 1-7 Message Broadcast Operations

1.4.5.5 Anciliary Submission Operations

SMPP PDU Name	Description
cancel_sm	This PDU is used to cancel a previously submitted message. The PDU contains the source address of the original message and the message_id returned in the original submit_sm_resp, submit_multi_resp or data_sm_resp PDU. This PDU may also omit the message_id and instead contain a source address, destination address and optional service_type field as a means of cancelling a range of messages sent from one address to another.
cancel_sm_resp	The MC returns this PDU to indicate the success or failure of a cancel_sm PDU.
query_sm	This PDU is used to query the state of a previously submitted message. The PDU contains the source address of the original message and the message_id returned in the original submit_sm_resp, submit_multi_resp or data_sm_resp PDU.
query_sm_resp	The MC returns a <i>query_sm_resp</i> PDU as a means of indicating the result of a message query attempt. The PDU will indicate the success or failure of the attempt and for successful attempts will also include the current state of the message.
replace_sm	The <i>replace_sm</i> PDU is used by an ESME to pass a <i>message_id</i> of a previously submitted message along with



SMPP PDU Name	Description
	several other fields used to update the text, validity period and other attributes of the message.
replace_sm_resp	The <i>replace_sm_resp</i> PDU indicates the success or failure of a <i>replace_sm</i> PDU

Table 1-8 Anciliary Submission Operations

1.4.5.6 Anciliary Broadcast Operations

SMPP PDU Name	Description
cancel_broadcast_sm	This PDU is used to cancel the state of a previously
	broadcast message.
cancel_broadcast_sm_resp	Response to cancel_broadcast_sm PDU.
query_broadcast_sm	This PDU is used to query the state of a previously
	broadcast message. The PDU contains the source
	address of the original message and the message_id
	returned in the original <i>broadcast_sm_resp</i> PDU.
query_broadcast_sm_resp	The MC returns a query_broadcast_sm_resp PDU as a
	means of indicating the result of a broadcast query
	attempt. The PDU will indicate the success or failure of the
	attempt and for successful attempts will also include the
	current state of the message.

Table 1-9 Anciliary Broadcast Operations



2 SMPP Sessions

As described earlier, the ESME and MC communication is based on a SMPP session. This section describes this in detail.

2.1 Application Layer Communication

The Open Systems Interconnect model or OSI stack as it is more commonly known, defines a layered approach to data communications working from the most basic electronic data communications (physical), up to link level communication involving the transmission of octets and onwards to fully formed network packets (network) and ultimately to transport layers that manage packets and the reliable transport of data, ensuring the appropriate resending of packets that are not properly received at the remote end.

SMPP is an application layer protocol, using the same underlying communications as protocols such as well known services like telnet, ftp, http etc. An application layer connection is typically presented as a buffer through which an application can send and receive data. The transport of this data between one peer and another is completely hidden from the ESME or MC. In fact, nowhere in SMPP is there any support for parity, CRC checking or any other form of corruption detection .This is all automatically handled by the application layer functionality of TCP/IP or X.25. The only assumption made by a SMPP-based application, ESME or MC, is that the remote peer conforms to the protocol and that a PDU sent from one peer to another is fully recognisable as a SMPP PDU.

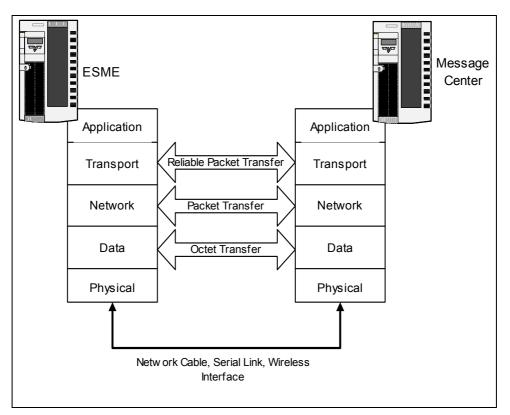


Figure 2-1 Application Layer Communication Between ESME and MC



2.2 Establishing a SMPP Session

Establishing a Session first requires the ESME to connect to the MC. This is achieved using a TCP/IP or X.25 connection. The MC will typically be listening for connections on one or more TCP/IP ports or X.25 interfaces (X.25 programmatic interfaces, DTE addresses and X.25 protocol Ids). For TCP/IP, IANA has standardised port 2775 for SMPP. However ports may vary across MC vendors and operators.

2.3 Session States

As already described, an ESME begins a session by connecting to the MC across TCP/IP or X.25. This connection is referred to as a SMPP session and can have several states:

2.3.1 Open

An ESME has established a network connection to the MC but has not yet issued a Bind request. The MC is only aware of the TCP/IP or X.25 connection. No identification details have yet been exchanged.

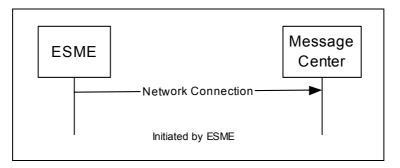


Figure 2-2 Open State

2.3.2 Bound_TX

A connected ESME has requested to bind as a Transmitter (by issuing a *bind_transmitter* PDU) and has received a *bind_transmitter_resp* PDU from the MC authorising its bind request. An ESME bound as a transmitter may send short messages to a MC for onward delivery to a Mobile Station or to another ESME. The ESME may also replace, query or cancel a previously submitted short message. Refer to section 2.4 for a full list of applicable operations in Bound_TX state.

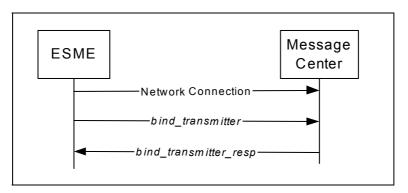


Figure 2-3 Bound_TX State



2.3.3 Bound_RX

A connected ESME has requested to bind as a Receiver (by issuing a *bind_receiver* PDU) and has received a *bind_receiver_resp* PDU from the MC authorising its Bind request. An ESME bound as a receiver may receive short messages from a MC, which may be originated, by a mobile station, by another ESME or by the MC itself (for example a MC delivery receipt). Refer to section 2.4 for a full list of applicable operations in Bound_RX state.

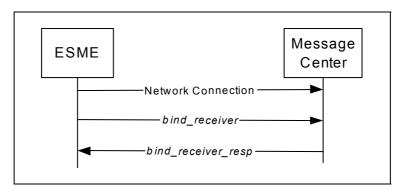


Figure 2-4 Bound_RX State

2.3.4 Bound_TRX

A connected ESME has requested to bind as a Transceiver (by issuing a *bind_transceiver* PDU) and has received a *bind_transceiver_resp* PDU from the MC authorising its Bind request. An ESME bound as a Transceiver is authorised to use all operations supported by a Transmitter ESME and a Receiver ESME. A transceiver session is effectively the combination of a Transmitter and a Receiver session.

Thus an ESME bound as a transceiver may send short messages to a MC for onward delivery to a Mobile Station or to another ESME and may also receive short messages from a MC, which may be originated by a mobile station, by another ESME or by the MC itself (for example a MC delivery receipt). Refer to section 2.4 for a full list of applicable operations in Bound_TRX state.

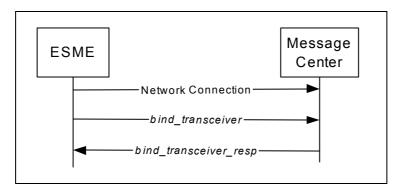


Figure 2-5 Bound_TRX State



2.3.5 Unbound

An ESME bound as a TX, RX or TRX ESME has issued an *unbind* request to the MC requesting termination of the SMPP session. The MC may also issue an unbind request to the ESME. The receiving peer will then respond with an *unbind_resp* PDU acknowledging the request to end the session.

2.3.6 Closed

The ESME or MC has closed the network connection. This typically results as follow-on to an Unbound state where one peer has requested termination of the session. Closed state can also result from either peer terminating the connection unexpectedly or due to a communications error within the underlying network that results in termination of the network connection.

2.3.7 Outbound

The purpose of the *outbind* operation is to allow the MC initiate a SMPP session. A typical example of where such a facility might be applicable would be where the MC had outstanding messages for delivery to the ESME.

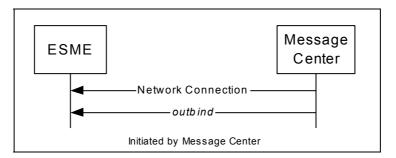


Figure 2-6 Outbound State

The following diagram illustrates the concept of Outbind when used to request a receiver ESME to bind.

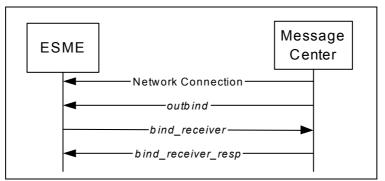


Figure 2-7 Bound_RX State from Outbound State



2.4 Operation Matrix

The following table lists each SMPP operation PDU by name and the appropriate Session states for its usage, indicating in terms of ESME and MC, which peer can issue the PDU.

Note: A SMPP Routing Entity (RE) is capable of emulating an ESME and MC at the same time and therefore, all MC or ESME operations listed below are also simultaneously applicable to a RE. For example, a RE may issue a *bind_transmitter* to a MC while a session is in an open state (RE binding to Message Center). Additionally, the RE may return a *bind_transmitter_resp* PDU to an ESME with an open state session (ESME binding to RE).

Session State	Open		Outbound		Bound_TX		Bound_RX		Bound_TRX		Unbound	
SMPP Entity	ESME	MC	ESME	MC	ESME	MC	ESME	MC	ESME	MC	ESME	МС
PDU												
alert_notification								•		٠		
 bind_receiver	•		•									
 bind_receiver_resp		•		٠								
bind_transceiver	•		•									
 bind_transceiver_resp		•		٠								
bind_transmitter	•		•									
bind transmitter resp		•		٠								
broadcast_sm					٠				٠			
broadcast_sm_resp						٠				٠		
cancel_broadcast_sm					٠				٠			
cancel_broadcast_sm_resp						٠				٠		
cancel_sm					٠				•			
cancel_sm_resp						٠				٠		
data_sm					٠			•	•	٠		
data_sm_resp						٠	٠		٠	٠		
deliver_sm								٠		٠		
deliver_sm_resp							٠		٠			
enquire_link	٠	٠	٠	٠	٠	٠	٠	٠	٠	٠	٠	٠
enquire_link_resp	٠	٠	٠	٠	٠	٠	٠	٠	٠	٠	٠	٠
generic_nack	٠	٠	٠	٠	٠	٠	٠	٠	٠	٠	٠	٠
outbind		•										
query_broadcast_sm					٠				•			
query_broadcast_sm_resp						•				٠		
query_sm					•				•			
query_sm_resp						•				•		
replace_sm					٠				٠			
replace_sm_resp						•				٠		
submit_multi					٠				٠			
submit_multi_resp						٠				٠		
submit_sm					•				•			



Session State	Open		Outbound		Bound_TX		Bound_RX		Bound_TRX		Unbound	
SMPP Entity	ESME	MC	ESME	MC	ESME	MC	ESME	MC	ESME	MC	ESME	МС
PDU												
submit_sm_resp						٠				•		
unbind					٠	٠	٠	٠	٠	٠		
unbind_resp					٠	•	٠	•	•	•		

 Table 2-1 Operation Matrix



2.5 Sample Sessions

To help explain the context of SMPP operations and their related states, the following examples illustrate typical dialogues for the three types of ESME.



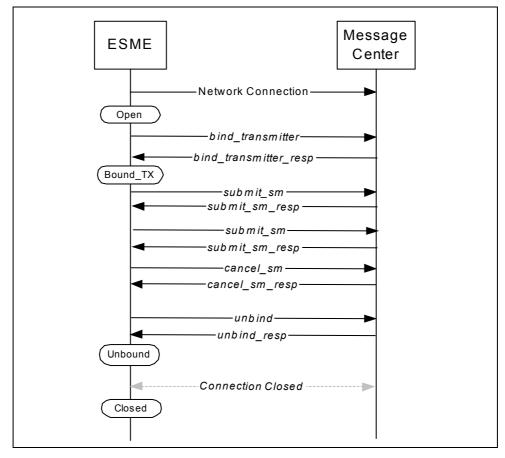
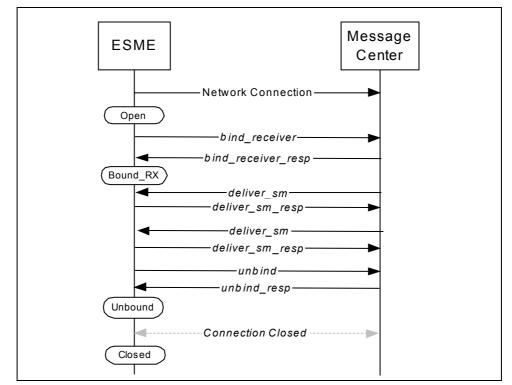


Figure 2-8 Example Transmitter Session

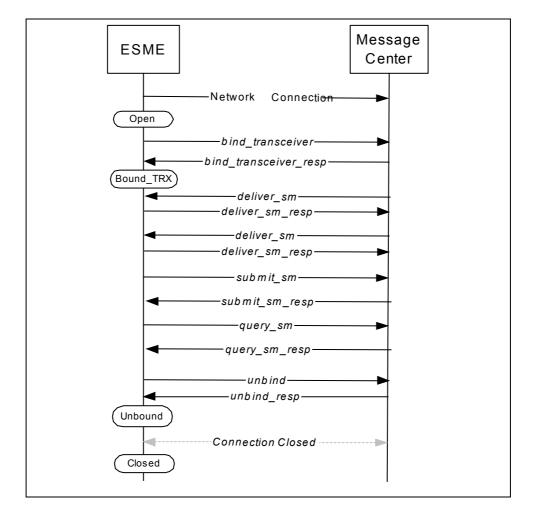




2.5.2 Example Receiver Session

Figure 2-9 Example Receiver Session

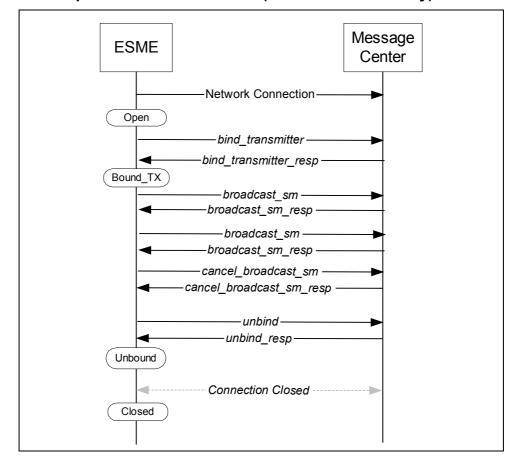




2.5.3 Example Transceiver Session

Figure 2-10 Example Transceiver Session





2.5.4 Example Transmitter Session (Cell Broadcast Entity)

Figure 2-11 Example Transmitter Session (Cell Broadcast Entity)



2.5.5 Example Outbind Session

This example depicts an outbind session that results in the binding of a receiver ESME.

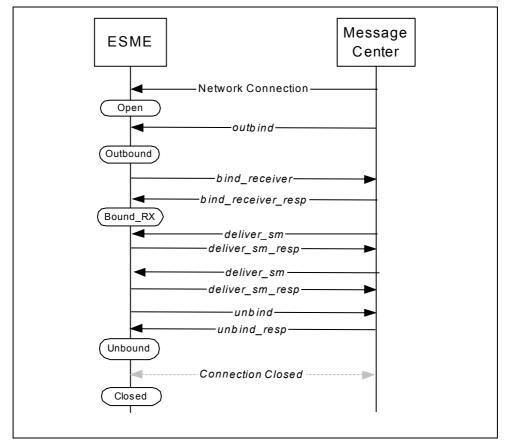


Figure 2-12 Example Outind Session



2.6 PDU Sequencing

Up to now, we have referred to PDUs by name and indicated the request/response pairs in the form of the session diagrams. The impression can be formed that SMPP is a handshake protocol where each request is first acknowledged before issuing the next request. However this is not the case.

2.6.1 The PDU Sequence Number

Each SMPP request PDU has an identifier called a sequence number that is used to uniquely identify the PDU in the context of its' originating entity and the current SMPP session. The resulting response PDU (which must be returned on the same SMPP session) is expected to mirror the sequence number of the original request. The following diagram illustrates the use of sequence numbers.

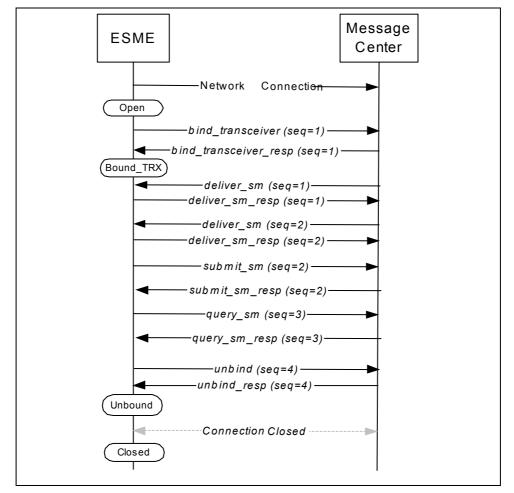


Figure 2-13 Transceiver Session demonstrating PDU Sequencing

Referring to the above example, sequence numbers are uniquely issued per request PDU. This means that for every PDU request issued by an ESME, it must use a different sequence number. The recommended approach is to use monotonically increasing sequence numbers, starting at 1. The first issued PDU request has a sequence number of 1, the next uses 2 and so on.

Each response PDU must carry the sequence number used in the matching request. In the above example, the MC responded with a *bind_transceiver_resp* carrying a sequence number of 1, simply because the *bind_transceiver* request had a sequence number of 1. The next request issued by the ESME was the *submit_sm* PDU and it carried a sequence number



of 2. The third and forth request PDUs to be sent by the ESME further incremented this value to 3 and 4 respectively.

At the same time, all *deliver_sm* requests issued by the MC use monotonically increasing numbers. These can very easily match those issued by the ESME. But the confusion is avoided by the context of a PDU. Basically every request must emanate from either the ESME or MC and the resulting response must emanate from the other party. So in effect, each SMPP session involves two sets of sequence numbers; the set used by the ESME for ESME-originated requests and the set used by the MC for MC-originated requests. They can cross over each other in value, but will or should not be confused with each other.

2.6.2 Why use Monotonically Increasing Sequence numbers?

Monotonically increasing sequence numbers are easy to implement and handle. They also have the additional characteristic of providing a running operation count for the session. Thus for any session employing monotonically increasing sequence numbers, a sequence number of 100, identifies the 100th PDU issued within the session.

While the recommendation is that sequence numbers should be monotonically increased, this is not a mandatory requirement and some ESMEs or MCs may deliberately select random numbers or values based on some predetermined sequence.

Another approach for an ESME or MC is to use a selected range of sequence numbers reusing values as soon as the associated response has been received.

Whatever the approach taken by the originating peer, the responding peer is expected to honour these values and use the same sequence number in the response PDU.

2.6.3 Sequence Numbers Across Sessions

Sequence numbers are designed for use within a single session. The recommended approach is to begin each session with a sequence number of 1 and increase monotonically from that point.

The numbers used will not affect any other sessions that may already exist between the ESME and MC. Nor can PDUs from one session be acknowledged through another.

If the ESME-MC connection is closed or lost, then the expected recovery would be that the ESME or MC might re-establish the session. All unacknowledged PDUs from the lost session will not be acknowledged in the new recovery session, i.e. if the session was lost at a point where the MC had yet to send a *submit_sm_resp* to the ESME, then a new session established between the ESME and MC will not result in this response PDU being returned. Instead, the ESME is expected to begin numbering PDUs from 1. The same expectation applies for the Message Centre.

2.6.4 Synchronous Vs. Asynchronous

SMPP is an asynchronous protocol. This means that an ESME or MC can send several requests at a time to the other party. The PDU sequence number plays a crucial role in supporting the asynchronous nature of SMPP. All example sessions shown in the previous sections have been synchronous. Here is an example of an asynchronous session.



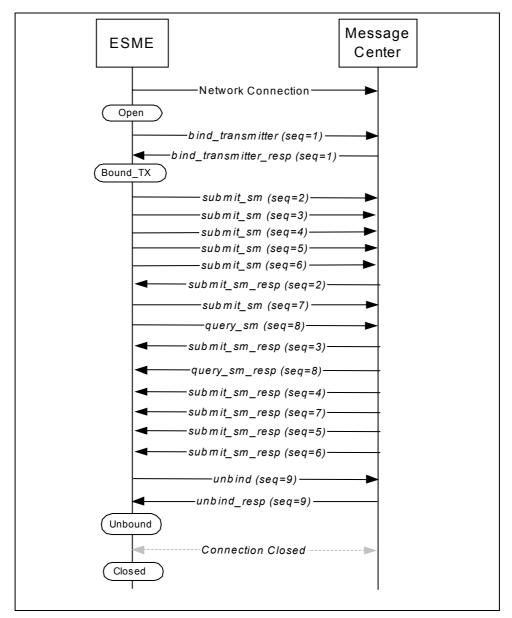


Figure 2-14 Asynchronous Transmitter Session

The asynchronous behaviour of both the ESME and Message Centre is evident in the above session. The ESME issues 5 *submit_sm* requests to the MC before receiving its first *submit_sm_resp*. Note that the order in which the MC acknowledges these requests is by no means guaranteed to match the transmission order of the original requests. A Message Centre, because of it using a distributed architecture or because it is in fact a SMPP Routing Entity and is distributing the ESME requests to other Message Centres, is likely to acknowledge requests in the order they are completed. Some requests may be distributed to busier parts of the system than others and as such may take longer to process. The result is that the asynchronous sequence of acknowledgements returned to the ESME may not carry the same order as used by the requests. The same applies for messages delivered by the MC to the ESME. The MC must support the ability to process response PDUs in non-contiguous order.

The PDU sequence numbers make the request/response matching possible. So regardless of when an asynchronous response arrives, it can be immediately re-matched to the original request PDU. Thus, if only for this reason, each PDU request should use a unique sequence number within the context of the session.



2.6.5 Why Asynchronous?

Synchronous behaviour may appear the easier route to take when developing an application. Sending at most one PDU request, then waiting for the response is an easy alternative over the management of an entire window of PDUs, which may be acknowledged in a non-contiguous order.

However for an application to efficiently utilise the SMPP session bandwidth, asynchronous transmission can make significant improvements. The following diagram helps explain the reasoning for using the protocol in an asynchronous manner.

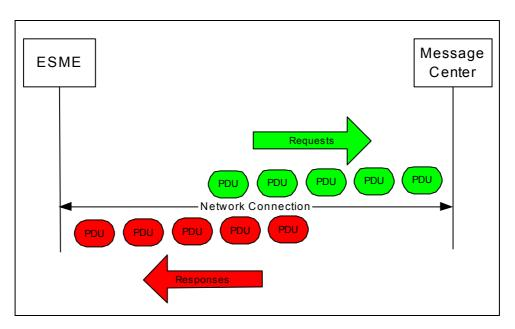


Figure 2-15 Asychronous Windowing

The above example shows 5 PDUs asynchronously transmitted across the SMPP session from the ESME to MC. If the MC can process only one PDU at a time, then the benefit of asynchronous transmission is actually not lost. In this situation, the window of PDUs becomes a queue of requests for the MC. As soon as the MC acknowledges each request, it will immediately find another request waiting. The same benefits apply to receiver and transceiver sessions where the MC is issuing deliver_sm or data_sm PDUs to the ESME.

If the ESME is synchronous and can only send a single PDU at a time, then as soon as the MC acknowledges the PDU, the SMPP session will be idle until the response PDU has been processed by the ESME and the next request dispatched to the MC.

If we consider the transport time from ESME to MC to take α microseconds, then the overall idle time per operation is 2α . This is the elapsed idle time while the response is in transit to the ESME and when the next request is in transit to the MC. An asynchronous window of requests effectively avoids this inefficiency.



2.7 Session Timers

SMPP operations are based on the exchange of operation PDUs between ESME and MC. In order to control the amount of time spent waiting for a response to arrive or particular operation to occur, the following timers are defined:

Timer	Required	Action on expiration	Description
	SMPP		
Session Init Timer	Session State Open Outbound	The network connection should be terminated.	This timer specifies the time lapse allowed between a network connection being established by an ESME and a <i>bind_transmitter</i> , <i>bind_receiver</i> or <i>bind_transceiver</i> request being sent to the MC.
			The timer can also be used by a MC supporting Outbind and applied to the time interval between an Outbind request being sent to an ESME and its response with a bind request.
			This timer can also be used by an ESME supporting Outbind where an ESME will close the MC-initiated connection within the defined period if the MC fails to send an Outbind request.
			This timer should always be active on the MC and on ESMEs supporting Outbind.
Enquire Link Timer	Open Unbound Outbound Bound_TX Bound_RX Bound_TRX	An <i>enquire_link</i> request should be initiated.	This timer specifies the time lapse allowed between operations after which a SMPP entity should interrogate whether its' peer still has an active session. This timer may be active on either peer (i.e. MC or ESME).



Timer	Required SMPP Session State	Action on expiration	Description
Inactivity Timer	Bound_TX Bound_RX Bound_TRX	The SMPP session should be dropped.	This timer specifies the maximum time lapse allowed between transactions, after which period of inactivity, a SMPP entity may assume that the session is no longer active. The resulting behaviour is to either close the session or issue an unbind request. This timer may be active on either peer (i.e. MC or
Response Timer	Open Unbound Outbound Bound_TX Bound_RX Bound_TRX	Given operation assumed to have failed.	ESME). This timer specifies the time lapse allowed between a SMPP request and the corresponding SMPP response. This timer may be active on either communicating SMPP entity (i.e. MC or ESME).

Table 2-2 SMPP Session Timers

2.8 Error Handling

This section addresses typical error scenarios that can occur and how an ESME or MC should go about handling such scenarios

2.8.1 Handling Connection Failure

An ESME or MC may experience a failed connection attempt or may suddenly lose its connection to the other peer. This can be due to any of the following reasons.

- The IP address and port or X.25 details are incorrect (for failed connection attempts)
- The remote MC or ESME is down or unable to accept the connection
- The network between the two hosts is down

The recommended approach is to continually try to connect or reconnect again at intervals. Many ESME systems provide crucial services to an SMS network. If a network or Message Centre becomes unavailable, causing ESMEs to lose their SMPP connections, then as long as an ESME enters a mode whereby it attempts to reconnect at intervals of say five seconds, then as soon as the network or Message Centre service is restored, the ESME will be quickly reconnected to resume service.

Most SMPP sessions will be ESME-initiated, but as we have seen from Outbind, the MC can itself be in a position to connect to an ESME that is configured for Outbind. The likely reason for attempting an Outbind is that messages for the ESME have arrived in the MC. If the connection attempt fails, it is recommend that the MC use a similar mechanism of periodically attempting to Outbind to the ESME. This may be driven by a retry sequence that controls the frequency of delivery attempts made for a given message. Every time the ESMEs message is scheduled for retry, the MC attempts to Outbind to the ESME.



2.8.2 Operation Failure

There are a number of reasons why a MC or ESME may reject an operation request PDU. These are:

• The PDU is unrecognised

This is one of the most common reasons for rejecting a PDU. It can result from an ESME or MC sending a PDU that the receiving peer does not recognise. The typical response in this scenario is a *generic_nack* PDU being returned to the sender with the sequence number of the offending PDU. The command status is usually ESME_RINVCMDID, which indicates that the ESME or MC cannot recognise the PDU. In this situation the error is with the receiving peer and is effectively a non-compliance scenario. However some ESMEs and MCs will not support all operations and will usually provide this information in their SMPP PICS document.

• The PDU is malformed

When this happens, it indicates that the sending entity is at fault for sending a nonstandard PDU. Typical responses will depend on how the malformed PDU is detected. If the *command_id* is the reason for rejection, the receiving peer should respond with a *generic_nack* and command status set to ESME_RINVCMDID. If the *command_length* of the PDU appeared too large, suggesting that it was invalid, the ESME or MC should respond with a *generic_nack* and command status set to ESME_RINVCMDLEN.

• Invalid Field Length

If any PDU field is too long or too short, then the PDU is essentially malformed, but an ESME or MC may indeed recognise the PDU and as such will respond with a *submit_sm_resp* or whatever is the appropriate PDU to use and set the command status to the appropriate error. For example, if an ESME submits a message with a 20 character scheduled delivery time, the rejection should be a *command_status* set to ESME_RINVSCHED

- The PDU data is unexpected and deemed invalid This type of rejection is an application rather than a protocol compliance issue and an absolute list of causes is well beyond the scope of this document. An example of such a scenario could be an Email gateway that provides a service to convert Mobile originated SMS messages into emails. The email addressing might be based on the text content of the message. If the ESME found that the message forwarded by the MC did not contain the correct formatting it would reject the message. The typical error code would be ESME_RX_R_APPN, which is a means of rejecting a message and ensuring that it is not retried at a later point.
- The PDU is not allowed in the current session state
 This is a violation of the rules of the SMPP sessions and a simple example would be
 an ESME in Bound_RX state, attempting to submit a message by sending a
 submit_sm PDU or by attempting to submit a message across an Open State
 session without first binding. The expected command status in the submit_sm_resp
 PDU would be ESME_RINVBNDSTS
- The ESME or MC is restricting the use of certain PDUs or features SMPP has a broad scope of functionality and some Message Centres or ESMEs may deliberately provide mechanisms to disable certain features. For example if an operator configured a message centre to reject attempts by ESMEs to request delivery receipts for messages, it would force the MC to reject the message with a command status set to ESME_RINVREGDLVFLG. Although the field may be correctly encoded, its usage is disabled and the MC is authorised to reject the message using that error code.



2.9 Flow Control and Congestion Avoidance

It is a common misconception that windowing provides full flow control. However, as already discussed in section 2.6.4, all that is gained is a finite limit to an asynchronous window. A maxed out window prevents the originator from issuing more requests until responses arrive, but this is not flow control.

Flow control relates to the concept of a receiver informing the sender that it can't accept any more data.

In TCP, this concept is supported by a 'receiver buffer advertisement', which can be passed with every packet acknowledgement. The sender uses this data as a means of judging how much more data can be sent in subsequent transmissions. This mechanism works fine for TCP, given that congestion is based mostly on volumes of data being sent across busy networks or to a congested receiver.

In terms of SMPP, if an ESME or MC submits/delivers messages at a rate that exceeds the capabilities of its peer, congestion may occur. Relying on windowing to solve the problem is not enough. The ESME will continue to top up its window of unacknowledged requests, keeping the MC under load to process these requests.

To better assist a peer (ESME or MC) in avoiding congestion, the peer needs a mechanism to provide the receiving peer with an indication of its state of congestion.

This is accomplished with the addition of an optional *congestion_state* TLV. This parameter may be optionally included in any response PDU sent between an ESME and MC. This TLV contains a simple integer from 0-100 to indicate the Congestion state ranging from idle to congested. Refer to 4.8.4.18 for details on the values acceptable for this TLV.

The ESME or MC can use this value as a means of detecting increased load scenarios on its peer and take the appropriate action to reduce its input rates. In order to get the maximum throughput from the transfer of messages, the MC or ESME should try to maintain the Congestion state between 80-90 (Optimum Load).

When commencing a SMPP session, the ESME or MC would begin transmission of requests, with a maximum window of N. If the ESME or MC supports the Congestion_State TLV, then as the responses arrive, the ESME/MC can increase/decrease its transmission rate according to the indicated Congestion state of its peer. If the Congestion_State TLV is supported, then the Window of N can actually be discarded as the Congestion_State itself acts as a better indicator and preventative measure of congestion avoidance.

If the TLV is not present in response PDUs, then simple linear windowing is the only means of applying flow control within the session.

The advantage of using *congestion_state* over a fixed window is that the ESME can avail of the optimum performance available at a particular time instead of predetermining some window limit and using this consistently. This recognises that a MC or ESME may be under varying levels of stress and that predetermined performance is not always guaranteed.



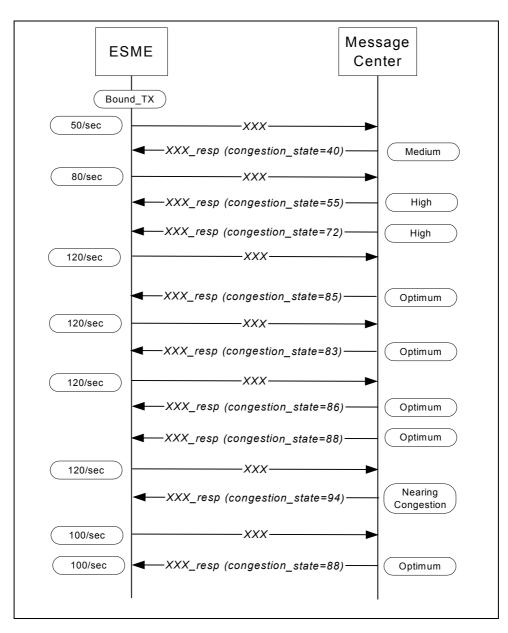


Figure 2-16 Flow Control & Congestion Avoidance using the congestion_state TLV.

The above diagram shows a session where an ESME is transmitting PDUs at a rate of 50/second. On recognising the *congestion_state* TLV and its below Optimum value, the ESME increased its rate until the *congestion_state* enters an optimum range. At this point, the ESME maintains the 120 PDUs/second until the *congestion_state* enters 'Nearing Congestion', at which time the ESME relaxes the messaging rate to return the *congestion_state* to an optimum level.

2.10 Session Security and Encryption

SMPP itself, does not define any native encryption mechanisms. The content exchanged across a SMPP session is open to unauthorised interception or impersonation if transmitted across an open medium such as the Internet. To combat this risk, there are two recommended approaches to securing SMPP sessions.



2.10.1 Leased Lines

A common approach to securing a session between ESME and MC is to use a leased line. This avoids using publicly accessible media such as the Internet and the risk of a security breach is reduced.

2.10.2 Secure Transport Layer

The well known Secure Socket Layer (SSL) and its standardised form TLS provide an excellent means of securing a connection between two peers by using a variety of encryption ciphers and authentication certificates. SSL/TLS is the backbone of how E-commerce is managed and has proven itself very reliable. Many commercial and some open source libraries exist to facilitate the adaptation of SSL/TLS-based transport layers into applications. The ESME or MC, in supporting the SSL/TLS approach would connect using the SSL/TLS mechanism, first establishing a secure and authenticated connection before commencing the SMPP session.

2.10.3 Secure VPN

A Virtual Private Network is typically used within organizations to consolidate intranets, extranets and other forms of networks. Security solutions within VPNs can vary from system to system. However the typical approach is to encrypt at the packet or data layers. The result is that an insecure session from one VPN to another can be transparently encrypted using a variety of encryption mechanisms. The ESME and MC need not support encryption directly.

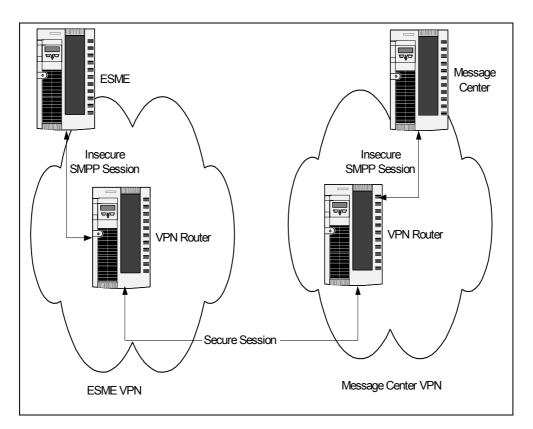


Figure 2-17 ESME-MC SMPP session using a secure VPN



2.10.4 Secure Tunnel

Another approach to securing a SMPP session is to use a secure tunnel. This is where the ESME-MC connection is not made directly from one peer to another but by connecting to a secure tunnel server. The tunnel server is configured to match a particular insecure connection from an ESME with a secure connection to another tunnel usually located in the peers network. The remote tunnel, then matches the incoming connection with another insecure connection onwards to the other peer. The result is that an ESME and MC combination unable to support direct SSL/TLS can still be secured for Internet ready communication by means of a tunnel server.

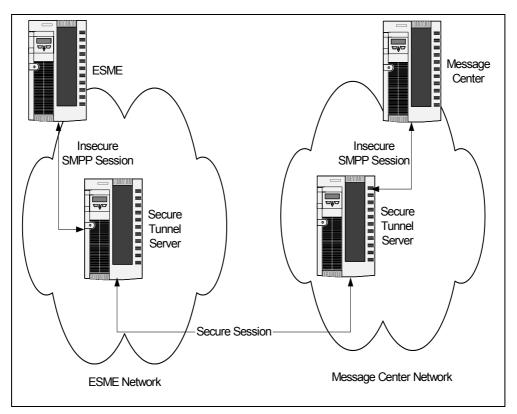


Figure 2-18 ESME-MC SMPP session using a secure tunnel



2.11 Forward and Backward Compatibility

SMPP is an evolving protocol and V5.0 represents another version of the protocol. The previous versions that are commonly used are V3.3 and V3.4.

Version 3.4 introduced many new features that enhanced existing PDUs to support TLVs. To preserve backwards compatibility for older V3.3 compliant applications, V3.4 required the *bind* operations to set the *interface_version* to 0x34. V5.0 continues this approach and requires the *interface_version* to be set to 0x50.

2.11.1 Forward Compatibility

Forward Compatibility procedures allow a functional entity (i.e. MC or ESME) using one version of the SMPP protocol to easily communicate with an entity using a later, more enhanced version of the protocol. Hence, new enhancements to existing SMPP PDUs are implemented using TLVs.

The following guidelines must be applied in SMPP implementations to ensure that this process is implemented successfully and consistently:

- If a SMPP entity receives an unrecognized PDU/command, it must return a *generic_nack* PDU with the *command_status* field set to ESME_RINVCMDID.
- The SMPP entity receiving a message which includes TLVs shall first inspect the Tag field of the TLV, as follows:
 - If the TLV Tag is recognized and supported by the receiving SMPP entity for the particular SMPP operation, the TLV shall be processed.
 - If a TLV Tag is recognized but not expected for the particular SMPP operation, the TLV shall be ignored.
 - If the TLV Tag is unrecognized or unsupported by the receiving SMPP entity, that particular TLV shall be ignored and the next TLV in the sequence shall be processed.
- A SMPP entity receiving a parameter value defined as "reserved" should use the default value if a "default" setting is defined, otherwise the parameter should be ignored.
- If the Parameter value is otherwise unrecognized or invalid, the SMPP entity should return an error indicating the Parameter Value is invalid.
- A SMPP entity detecting that a TLV, which is required in the context of the operation, is not present should return the ESME_RMISSINGTLV *command_status*.
- A Variable length field Parameter may have its' maximum length definition extended in subsequent versions of the SMPP protocol. A SMPP entity receiving a variable length Parameter whose length is greater than the maximum length the entity supports for that Parameter should reject the parameter with its appropriate *command_status* value.



2.11.2 Backward Compatibility

Backward Compatibility procedures allow a functional entity using one version of the SMPP protocol to communicate with an entity using an older version of the protocol. The following guidelines must be followed in SMPP implementations to ensure that this process is implemented successfully and consistently:

- Existing SMPP PDUs must not be removed from the protocol.
- The effect of receiving any existing message in a new modified format must be same as that in previous versions. Thus the addition of new parameters or parameter values is purely additive.
- TLVs shall not become mandatory parameters. No field formatted as a TLV can be deprecated and replaced by a standard integer, C-Octet string or Octet String field.
- Mandatory parameters shall not become TLVs. No mandatory field can be deprecated and replaced by a TLV. TLVs may be defined to supercede mandatory fields (e.g *message_payload* supercedes *short_message*) but the original mandatory field remains in place and usable by legacy applications.
- In situations where TLVs are defined to supercede a mandatory C-Octet or Octet String, it may become plausable to allow NULL values to be specified for the superceded field, where its' previous definition disallowed the use of NULL settings.
- Additional mandatory parameters shall not be added to an existing SMPP PDU.
- Existing mandatory parameters shall not be removed from an existing SMPP PDU.
- The meaning of any existing parameter value shall not be changed in the new version of the protocol.

As the concept of TLVs was first introduced in V3.4 of the protocol, the following special guidelines were defined:

- A MC that implements SMPP V3.4 or a later version of this protocol must not send TLVs to an ESME that implements an earlier SMPP version (e.g. V3.3). A MC shall determine the SMPP version supported by an ESME during the bind operation. An ESME supporting SMPP V3.3 or earlier will set the *interface_version* parameter in the bind operation to a value less than 0x34 or equal to 0x00.
- A MC supporting V3.4 or later should return the SMPP version it supports in the sc_interface_version parameter of the bind response PDU. If a bind response does not contain the sc_interface_version parameter, then the ESME should assume that the MC does not support the use of TLVs.
- An ESME that implements SMPP V3.4 or a later version of this protocol must not send TLVs to a MC that implements an earlier version of this protocol. The ESME shall determine the MC version support from the SMPP bind response PDU.
- A MC that implements SMPP V3.4 or later must not generate message IDs greater than 8 octets when communicating with an ESME that supports SMPP V3.3 or earlier.



3 SMPP Parameter and PDU Format

This section defines the various types used to build SMPP PDUs. It also describes the layout of a PDU and how it appears when encoded.

3.1 Parameter Type Definitions

All SMPP PDUs comprise of organised sets of parameters. These parameters can have any of the following formats:

Note: Values depicted with a 0x prefix are in Hexidecimal format, meaning that each digit represents 4 binary bits. Thus, a 2-digit hex number is represented by 1 octet of data.

Deremeter Ture	Description
Parameter Type Integer	Description An unsigned integer value, which can be 1, 2 or 4 octets in size. The octets are always encoded in Most Significant Byte (MSB) first order, otherwise known as Big Endian Encoding.
	A 1-octet Integer with a value 5, would be encoded in a single octet with the value 0x05
	A 2-octet integer with the decimal value of 41746 would be encoded as 2 octets with the value 0xA312
	A 4-octet integer with the decimal value of 31022623 would be encoded as 4 octets with the value 0x1D95E1F
C-Octet String	A C-Octet String is a sequence of ASCII characters terminated with a NULL octet (0x00).
	The string "Hello" would be encoded in 6 octets (5 characters of "Hello" and NULL octet) as follows:
	0x48656C6C6F00
	Two special variants exist for use within SMPP. These are C-octet String (Decimal) and C-Octet String (Hexadecimal), which are used to carry decimal and hexadecimal digit sequences respectively. These fields are encoded the same way as any ASCII string, but are specifically used to designate decimal and hexadecimal numbers when presented in string format.
	A Decimal C-Octet String "123456789" would be encoded as follows:
	0x31323334353637383900
	A Hexadecimal C-Octet String "A2F5ED278FC" would be encoded as follows:
	0x413246354544323738464300

Parameter Type	Description
Octet String	An Octet String is a sequence of octets not necessarily terminated with a NULL octet. Such fields using Octet String encoding, typically represent fields that can be used to encode raw binary data. In all circumstances, the field will be either a fixed length field or explicit length field where another field indicates the length of the Octet String field. An example of this is the <i>short_message</i> field of the submit_sm PDU that is Octet String encoded and the previous message_length field specifies its length.
Tagged Length Value (TLV)	A Tagged Length Value Field is a special composite field that comprises of three parts:
	 A 2-octet Integer (Tag) The tag identifies the parameter. A 2-octet Integer (Length) The length field indicates the length of the value field in octets. Note that this length does not include the length of the tag and length fields. An Octet String (Value) The value field contains the actual data for the TLV field. The Tag identifies the parameter. The Length indicates the size of the Value field in octets.
	An example of a TLV is the <i>dest_bearer_type</i> . Its Tag is 0x0007 and has a value size of 1 octet. The value 0x04 indicates USSD as a bearer type. In its encoded form, this TLV would appear as follows:
	0x0007000104
	The first 2 octets 0x0007 identifies the Tag dest_bearer_type. The next two octets 0x0001 indicate the 1-octet length of the value field. The value field 0x04 indicates USSD ref. 4.8.4.64

Table 3-1 SMPP PDU Parameter Types



3.1.1 NULL Settings

References to a NULL setting for a field imply that the field is not carrying a value. However the NULL octet must still be encoded in the PDU. The following examples indicate how NULL settings are handled for each of the SMPP PDU Parameter Types.

Parameter Type	NULL Setting Encoding
Integer	1-Octet: 0x00
	2-Octet: 0x0000
	4-Octet: 0x0000000
C-Octet String	A NULL string "" is encoded as 0x00
Octet String	A NULL Octet-String is not encoded. The explicit length
	field that indicates its length should be set to zero.
Tagged Length Value	There are two types of NULL encoding for a TLV. The
(TLV)	first is a TLV that may not carry a value part. An example
	of such a TLV is <i>alert_on_message_delivery</i> . This TLV is typically used as an indicator only, i.e. its function is
	driven by its very presence in the PDU. No data is
	typically present. However it may carry up to 1 octet of
	data if required.
	Here are two examples of how this TLV can be encoded,
	the first example carries a value, the second example
	does not:
	T 0-4000
	Tag=0x130C
	Length=0x0001 Value=0x01
	Value-0x01
	Encoded Format: 0x130C000101
	Tag=0x130C
	Length=0x0000
	Value=NULL
	Encoded Format: 0x130C0000
	Note: Only the Tag and Length are encoded. No NULL
	octets are specified for the zero length Value field.
	If the TLV itself is not required, then it is not encoded at
	all. The very absence of the TLV from the PDU is the
	means by which we set the values to NULL.

Table 3-2 SMPP PDU Parameter T	Type NULL Settings
--------------------------------	--------------------



3.1.2 SMPP Parameter Field Size Notation

The following notation style is used throughout. Note that some SMPP strings are optional and others mandatory.

Size octets	Туре	Description of String type specified
1	Integer	Fixed size integer field. In this example the integer is of size 8 bits (1 octet)
2	Integer	Fixed size integer field. In this example the integer is of size 16 bits (2 octets)
4	Integer	Fixed size integer field. In this example the integer is of size 32 bits (4 octets)
Var Max 16	C-Octet String	This string is of variable length from 1-15 ASCII characters, followed by an octet containing the NULL terminator.
		An empty string is encoded as a single octet containing the NULL character (0x00).
Fixed	C-Octet	This string has two possible lengths:
1 or 17	String	1 octet containing the NULL character or
		A fixed number of characters terminated with the NULL character (in this example 16 characters plus the NULL character).
Var 0 - 255	Octet String	Variable size octet string field. In this example the size of the octet string field can vary from 0 to 255 octets.

Table 3-3 SMPP PDU Parameter Type Size Notation



3.2 General PDU Format

The general format of a SMPP PDU consists of a PDU header followed by a body as outlined in the following:

SMPP PDU										
	PDU Heade	PDU Body (Optional)								
Command length	Command id	PDU Body								
4 octets	4 octets	4 octets	4 octets	Length = (Command Length value - 16) octets						
4 octets	Command Length - 4									

Table 3-4 SMPP PDU Format

The 16-Octet SMPP Header is a mandatory part of every SMPP PDU and must always be present. The SMPP PDU Body is optional and may not be included with every SMPP PDU. There are two ways of viewing a PDU; either as a 16-octet header plus (command_length – 16) octets for the body or as a 4-octet command_length plus (command_length – 4) octets for the remaining PDU data.

3.2.1 PDU Format

	SMPP PDU Field	Size (Octets)	Туре	Description
HEADER	command_length	4	Integer	Overall size of PDU including header and body
HE/	command_id	4	Integer	Identifies the PDU
PDU	command_status	4	Integer	Used to carry a SMPP error code
Ъ.	sequence_number	4	Integer	Used to uniquely identify a SMPP PDU in the context of a SMPP session
вору	Standard Parameters	var.	mixed	The Body part of a PDU differs from PDU to PDU and in some
B(TLV Parameters	var.	mixed	cases, there is no body at all.

Table 3-5 SMPP PDU Format

The layout of every SMPP PDU consists of a mandatory 16 octets representing the PDU header. The above fields are now explained in detail:

3.2.1.1 Command_length

Command_length represents the actual size of the PDU including the PDU header and body. Note that the command_length is included.

The reason for requiring a command_length field is that SMPP is a binary protocol and also supports asynchronous transmission. This means that an ESME or MC must support the ability to decode a PDU from a network connection buffer that may contain several PDUs. The key to achieving the means of decoding each PDU within a buffer is based on the knowledge of how big each PDU is. The *command_length* represents the first field of a PDU and its value contains the overall size of the PDU. An application can easily decode a PDU from a buffer by extracting the first 4 octets, assuming these to represent the



command_length and then deduce from the value, the overall size of the PDU. Considering that 4 octets have been read from the buffer, the deduced value is decremented by 4 to indicate the remaining PDU data to extract from the buffer.

An alternative approach to this is to view each SMPP PDU as a mandatory block of 16 octets representing the PDU header. So an application wishing to decode a PDU for processing must wait until there are at least 16 octets available in the network connection buffer or continually read octets of data until 16 octets have been read. This can then be broken down into the four 4-octet fields that make up the PDU Header. By subtracting 16 from *command_length* value, the application can evaluate the size of the PDU Body and use the same means of reading data from its buffers until the remaining data has been received. Ref. 4.7.4

3.2.1.2 Command_id

The *command_id* identifies the SMPP operation e.g. *submit_sm*, *bind_transmitter* etc. The *command_id* is encoded as a 4-octet integer value.

Command_ids for request PDUs are allocated from a range of numbers; 0x00000000 to 0x0000001FF.

Command_ids for response PDUs are allocated from a range of numbers; 0x80000000 to 0x800001FF.

The relationship between the *command_id* for a request PDU and its associated response PDU is that bit 31 is cleared for the request and set for the response. For example, *replace_sm* has a *command_id* = 0×00000007 and its' response PDU *replace_sm_resp* has a *command_id* = 0×80000007 . Ref. 4.7.5

3.2.1.3 Command_status

The *command_status* represents the means by which an ESME or MC sends an error code to its peer. This field is only relevant in response PDUs. Thus PDU requests always have this field set to NULL (0x0000000).

Note: When a response PDU carries a non-NULL *command_status* field, it is indicating some form of error or rejection of the original request PDU. In such circumstances, a PDU body should not be included in the PDU and the *command_length* of the PDU should therefore be set to 16 (0x00000010). However some ESMEs or Message Centers may always include a PDU body regardless of the *command_status* being returned. In such circumstances, the receiving ESME or MC should ignore its contents, based on the knowledge that the original request failed. Ref. 4.7.6

3.2.1.4 Sequence_number

The sequence_number as already described in section 2.6 represents a means of uniquely identifying each PDU within a SMPP session. It also provides a means of correlating request and response PDUs based on matching sequence number. Ref. 4.7.24

3.2.1.5 Standard Parameters

Standard Parameters consist of combinations of Integer, C-Octet Strings and Octet-Strings that form the basic layout of any PDU body. These fields are always present even if specified in NULL form.

3.2.1.6 TLV Parameters

Tagged Length Value (TLV) parameters as described in section 3.1 are identified by a tag, length and value and can be appended to a PDU in any order. The only requirement is that the PDU's standard fields are first encoded, and then followed by the TLV parameters. Otherwise, the PDU decoding by the peer would be unable to decode the PDU.

TLVs were originally referred to as Optional Parameters in SMPP V3.4. In Version 5.0 of the protocol, the term Optional Parameter applies only to TLVs that are not mandatory within a



PDU. Therefore TLVs are described in the context of a PDU as Mandatory TLVs and Optional TLVs. The Term Optional Parameter is no longer used.

The reason for the change of terminology is that some new PDUs now feature TLVs as mandatory fields that must always be present. In this context, generally referring to these fields as Optional Parameters, is misleading, hence the change of terminology.

3.2.2 A sample PDU

The following PDU example illustrates how a SMPP PDU is decoded:

 Sample PDU (Values are shown in Hex format):

 00
 00
 2F
 00
 00
 02
 00
 00
 00
 00
 00
 00
 00
 00
 00
 00
 00
 00
 00
 00
 00
 00
 00
 00
 00
 00
 00
 00
 00
 00
 00
 00
 00
 00
 00
 00
 00
 00
 00
 00
 00
 00
 00
 01
 01
 00
 10
 00

 53
 4D
 50
 50
 33
 54
 45
 53
 54
 00
 73
 65
 63
 72
 65
 74

 30
 38
 00
 53
 55
 42
 4D
 49
 54
 31
 00
 50
 01
 01
 00

The 16-octet header would be decoded as follows:

00 00 00 2F	Command Length	0x000002F
00 00 00 02	Command ID	0x00000002 (bind_transmitter)
00 00 00 00	Command Status	0x0000000
00 00 00 01	Sequence Number	0x0000001

The remaining data represents the PDU body (which in this example relates to the *bind_transmitter* PDU).

This is diagnosed as follows:

73	65	63	72	65	54 74 54	30	38		00	system_id ("SMPP3TEST") password ("secret08") system_type ("SUBMIT1") interface_version (0x50 "V5.0 compliant") addr_ton (0x01) addr_npi (0x01) addr_range (NULL)
----	----	----	----	----	----------------	----	----	--	----	---



4 SMPP PDU Definitions

This section defines the various Operation PDUs that make up the SMPP protocol. The Operations are described in 6 categories: Session Management, Message Submission, Message Delivery, Message Broadcast, Anciliary Submission and Anciliary Broadcast operations.

4.1 Session Management Operations

These operations are used to establish and maintain a SMPP session.

4.1.1 Bind Operation

The purpose of the SMPP bind operation is to register an instance of an ESME with the MC system and request a SMPP session over this network connection for the submission or delivery of messages. Thus, the Bind operation may be viewed as a form of MC login request to authenticate the ESME entity wishing to establish a connection.

As described previously, an ESME may bind to the MC as a Transmitter (called ESME Transmitter), a Receiver (called ESME Receiver), or a Transceiver (called ESME Transceiver). There are three SMPP bind PDUs to support the various modes of operation, namely *bind_transmitter*, *bind_transceiver* and *bind_receiver*. The *command_id* field setting specifies which PDU is being used.

An ESME may bind as both a SMPP Transmitter and Receiver using separate *bind_transmitter* and *bind_receiver* operations (having first established two separate network connections). Alternatively an ESME can also bind as a Transceiver having first established a single network connection.

4.1.1.1 *bind_transmitter* Syntax

The format of the SMPP *bind_transmitter* PDU is defined in the following table:

Field Name	Size Type octets		Description	Ref.	
command_length	4	Integer	Defines the overall length of the bind_transmitter PDU.	4.7.4	
command_id	4	Integer	0x0000002	4.7.5	
command_status	4	Integer	0x0000000	4.7.6	
sequence_number	4	Integer	Set to a unique sequence number. The associated <i>bind_transmitter_resp</i> PDU will echo the same sequence number.	4.7.24	
system_id	Var. max 16	C-Octet String	Identifies the ESME system requesting to bind as a transmitter with the MC.	4.7.30	
password	Var. max 9	C-Octet String	The password may be used by the MC to authenticate the ESME requesting to bind.	4.7.18	
system_type	Var. max 13	C-Octet String	Identifies the type of ESME system requesting to bind as a transmitter with the MC.	4.7.31	



Field Name	Size octets	Туре	Description	Ref.
interface_version	1	Integer	Indicates the version of the SMPP protocol supported by the ESME.	4.7.13
addr_ton	1	Integer	Indicates Type of Number of the ESME address.	4.7.1
			If not known set to NULL.	
addr_npi	1	Integer	Numbering Plan Indicator for ESME address. If not known set to NULL.	4.7.2
	Mar	O Ostat		470
address_range	Var. max 41	C-Octet String	The ESME address.	4.7.3
	11107 41	Sung	If not known set to NULL.	

Table 4-1 bind_transmitter PDU

4.1.1.2 *bind_transmitter_resp* Syntax

The SMPP *bind_transmitter_resp* PDU is used to reply to a bind_transmitter request. The format of the SMPP *bind_transmitter_resp* PDU is defined in the following table.

Field Name	Size	Туре	Description	Ref.	
	octets				
command_length	4	Integer	Defines the overall length of the bind_transmitter_resp PDU.	4.7.4	
command_id	4	Integer	0x80000002	4.7.5	
command_status	4	Integer	Indicates status (success or error code) of original <i>bind_transmitter</i> request.	4.7.6	
sequence_number	4	Integer	Set to sequence number of original bind_transmitter request.	4.7.24	
system_id	Var.	C-Octet	MC identifier.	4.7.30	
	max 16	String	Identifies the MC to the ESME.		
Optional TLVs:					
sc_interface_version		TLV	SMPP version supported by MC	4.8.4.51	

Table 4-2 *bind_transmitter_resp* PDU



4.1.1.3 *bind_receiver* Syntax

The format of the SMPP *bind_receiver* PDU is defined in the following table.

Field Name	Size	Туре	Description	Ref.
	octets			
command_length	4	Integer	Defines the overall length of the PDU in octets.	4.7.4
command_id	4	Integer	0x0000001	4.7.5
command_status	4	Integer	0x0000000	4.7.6
sequence_number	4	Integer	Set to a unique sequence number.	4.7.24
			The associated <i>bind_receiver_resp</i> PDU will echo the same sequence number.	
System_id	Var. max 16	C-Octet String	Identifies the ESME system requesting to bind as a receiver with the MC.	4.7.30
password	Var. max 9	C-Octet String	The password may be used by the MC for security reasons to authenticate the ESME requesting to bind.	4.7.18
system_type	Var. max 13	C-Octet String	Identifies the type of ESME system requesting to bind as a receiver with the MC.	4.7.31
interface_version	1	Integer	Identifies the version of the SMPP protocol supported by the ESME.	4.7.13
addr_ton	1	Integer	Type of Number (TON) for ESME address(es) served via this SMPP receiver session.	4.7.1
a dala sera l	4	late we w	Set to NULL if not known.	470
addr_npi	1	Integer	Numbering Plan Indicator (NPI) for ESME address(es) served via this SMPP receiver session. Set to NULL if not known.	4.7.2
address_range	Var.	C-Octet		4.7.3
	max 41	String	ESME addresses served via this SMPP receiver session.	4.1.0
			Set to NULL if not known.	

Table 4-3 *bind_receiver* PDU



4.1.1.4 *bind_receiver_resp* Syntax

The format of the SMPP *bind_receiver_resp* PDU is defined in the following table.

Field Name	Size Octets	Туре	Description	Ref.	
command_length	4	Integer	Defines the overall length of the PDU.	4.7.4	
command_id	4	Integer	0x80000001	4.7.5	
command_status	4	Integer	Indicates status (success or error code) of original <i>bind_receiver</i> request.	4.7.6	
sequence_number	4	Integer	Set to sequence number of original bind_receiver request.	4.7.24	
System_id	Var. max 16	C- Octet String	MC identifier. Identifies the MC to the ESME.	4.7.30	
Optional TLVs:					
TLV Name		Туре	Description		
sc_interface_version		TLV	SMPP version supported by MC	4.8.4.51	

Table 4-4 *bind_receiver_resp* PDU

4.1.1.5 *bind_transceiver* Syntax

The format of the SMPP *bind_transceiver* PDU is defined in the following table.

Field Name	Size	Туре	Description	Ref.
	Octets			
command_length	4	Integer	Defines the overall length of the PDU.	4.7.4
command_id	4	Integer	0x0000009	4.7.5
command_status	4	Integer	0x0000000	4.7.6
sequence_number	4	Integer	Set to a unique sequence number. The associated <i>bind_transceiver_resp</i> PDU will echo the same sequence number.	4.7.24
system_id	Var. max 16	C-Octet String	Identifies the ESME system requesting to bind as a transceiver with the MC.	4.7.30
password	Var. max 9	C-Octet String	The password may be used by the MC to authenticate the ESME requesting to bind.	4.7.18
system_type	Var. max 13	C-Octet String	Identifies the type of ESME system requesting to bind as a transceiver with the MC.	4.7.31



Field Name	Size Octets	Туре	Description	Ref.
interface_version	1	Integer	Identifies the version of the SMPP protocol supported by the ESME.	4.7.13
addr_ton	1	Integer	Type of Number (TON) for ESME address(es) served via this SMPP transceiver session. Set to NULL (Unknown) if not known.	4.7.1
addr_npi	1	Integer	Numbering Plan Indicator (NPI) for ESME address(es) served via this SMPP transceiver session. Set to NULL (Unknown) if not known.	4.7.2
address_range	Var. max 41	C-Octet String	A single ESME address or a range of ESME addresses served via this SMPP transceiver session. Set to NULL if not known.	4.7.3

Table 4-5 bind_transceiver PDU

4.1.1.6 *bind_transceiver_resp* Syntax

The format of the SMPP *bind_transceiver_resp* PDU is defined in the following table.

Field Name	Size	Туре	Description	Ref.	
	Octets				
command_length	4	Integer	Defines the overall length of the PDU.	4.7.4	
command_id	4	Integer	0x80000009	4.7.5	
command_status	4	Integer	Indicates status (success or error code) of original <i>bind_transceiver</i> request.	4.7.6	
sequence_number	4	Integer	Set to sequence number of original <i>bind_transceiver</i> request.	4.7.24	
system_id	Var.	C-	MC identifier.	4.7.30	
	max 16	Octet String	Identifies the MC to the ESME.		
Optional TLVs:					
TLV Name		Туре	Description		
sc_interface_version		TLV	SMPP version supported by MC	4.8.4.51	

Table 4-6 bind_transceiver_resp PDU



4.1.1.7 *outbind* Syntax.

This operation is used by the MC to signal an ESME to originate a *outbind* request to the MC. The format of the SMPP *outbind* PDU is defined in the following table.

Field Name	Size Octets	Туре	Description	Ref.
command_length	4	Integer	Defines the overall length of the PDU.	4.7.4
command_id	4	Integer	0x000000B	4.7.5
command_status	4	Integer	0x0000000	4.7.6
sequence_number	4	Integer	Set to a unique sequence number.	4.7.24
system_id	Var. max 16	C-Octet String	MC identifier. Identifies the MC to the ESME.	4.7.30
password	Var. max 9	C-Octet String	The password may be used by the ESME for security reasons to authenticate the MC originating the outbind.	4.7.18

Table 4-7outbind PDU

4.1.1.8 *unbind* Syntax

The purpose of the SMPP *unbind* operation is to deregister an instance of an ESME from the MC and inform the MC that the ESME no longer wishes to use this network connection for the submission or delivery of messages.

Thus, the *unbind* operation may be viewed as a form of MC logoff request to close the current SMPP session. The format of the SMPP *unbind* PDU is defined in the following table:

Field Name	Size octets	Туре	Description	Ref.
command_length	4	Integer	Defines the overall length of the PDU.	4.7.4
command_id	4	Integer	0x0000006	4.7.5
command_status	4	Integer	0x0000000	4.7.6
sequence_number	4	Integer	Set to a unique sequence number.	4.7.24
			The associated <i>unbind_resp</i> PDU will echo the same sequence number.	

Table 4-8 unbind PDU



4.1.1.9 *unbind_resp* Syntax

The SMPP *unbind_resp* PDU is used to reply to an *unbind* request. It comprises the SMPP message header only.

The format of the SMPP *unbind_resp* PDU is defined in the following table:

Field Name	Size octets	Туре	Description	Ref.
command_length	4	Integer	Defines the overall length of the PDU.	4.7.4
command_id	4	Integer	0x80000006	4.7.5
command_status	4	Integer	Indicates outcome of original <i>unbind</i> request.	4.7.6
sequence_number	4	Integer	Set to sequence number of original unbind request.	4.7.24

Table 4-9 unbind_resp PDU



4.1.2 Enquire Link Operation

This PDU can be originated by either the ESME or MC and is used to provide a confidencecheck of the communication path between an ESME and a MC. On receipt of this request the receiving party should respond with an *enquire_link_resp*, thus verifying that the application level connection between the MC and the ESME is functioning. The ESME may also respond by sending any valid SMPP primitive.

4.1.2.1 enquire_link Syntax

Field Name	Size octets	Туре	Description	Ref.
command_length	4	Integer	Set to overall length of PDU	4.7.4
command_id	4	Integer	0x0000015	4.7.5
command_status	4	Integer	0x0000000	4.7.6
sequence_number	4	Integer	Set to a unique sequence number. The associated <i>enquire_link_resp</i> PDU should echo the same sequence number	4.7.24

Table 4-10 enquire_link PDU

4.1.2.2 enquire_link_resp Syntax

The *enquire_link_resp* PDU is used to reply to an *enquire_link* request.

Field Name	Size octets	Туре	Description	Ref.
command_length	4	Integer	Set to overall length of PDU	4.7.4
command_id	4	Integer	0x80000015	4.7.5
command_status	4	Integer	0×0000000	4.7.6
sequence_number	4	Integer	Set to the same sequence number of original <i>enquire_link</i> PDU	4.7.24

Table 4-11 enquire_link_resp PDU



4.1.3 Alert Notification Operation

The *alert_notification* PDU is sent by the MC to the ESME across a Receiver or Transceiver session. It is sent when the MC has detected that a particular mobile subscriber has become available and a delivery pending flag had been previously set for that subscriber by means of the *set_dpf* TLV (ref. 4.8.4.52).

A typical use of this operation is to trigger a data content 'Push' to the subscriber from a WAP Proxy Server.

Note: There is no associated *alert_notification_resp* PDU.

4.1.3.1 *alert_notification* Syntax

Following is the format of the SMPP alert_notification PDU.

Field Name	Size octets	Туре	Description	Ref.
command_length	4	Integer	Defines the overall length of the PDU.	4.7.4
command_id	4	Integer	0x00000102	4.7.5
command_status	4	Integer	0x0000000	4.7.6
sequence_number	4	Integer	Set to a unique sequence number.	4.7.24
source_addr_ton	1	Integer	Type of Number for alert SME.	4.7.1
source_addr_npi	1	Integer	Numbering Plan Indicator for alert SME.	4.7.2
source_addr	Var. max 65	C-Octet String	Address of alert SME.	4.7.29
esme_addr_ton	1	Integer	Type of Number for ESME address which requested the alert	4.7.1
esme_addr_npi	1	Integer	Numbering Plan Indicator for ESME address which requested the alert	4.7.2
esme_addr	Var. max 65	C-Octet String	Address for ESME which requested the alert	4.7.11
Optional TLVs:	•		•	·
TLV Name		Туре	Description	
ms_availability_statu	S	TLV	The status of the mobile station	4.8.4.39

Table 4-12 alert_notification PDU



4.1.4 Generic NACK Operation

The *generic_nack* PDU is used to acknowledge the submission of an unrecognized or corrupt PDU. The scenarios for returning this PDU are explained in detail in section 2.8.2

4.1.4.1 generic_nack Syntax

Following is the format of the SMPP *generic_nack* PDU. It comprises the SMPP message header only.

Field Name	Size octets	Туре	Description	Ref.
command_length	4	Integer	Defines the overall length of the PDU.	4.7.4
command_id	4	Integer	0×8000000	4.7.5
command_status	4	Integer	Error code corresponding to reason for sending the <i>generic_nack</i> .	4.7.6
sequence_number	4	Integer	Set to sequence number of original PDU or to NULL if the original PDU cannot be decoded.	4.7.24

Table 4-13 generic_nack PDU



4.2 Message Submission Operations

Message submission operations provide an ESME with the ability to submit messages for onward delivery to mobile stations.

4.2.1 *submit_sm* Operation

This operation is used by an ESME to submit a short message to the MC for onward transmission to a specified short message entity (SME).

Field Name	Size octets	Туре	Description	Ref.
command_length	4	Integer	Set to overall length of PDU.	4.7.4
command_id	4	Integer	0x0000004	4.7.5
command_status	4	Integer	0x0000000	4.7.6
sequence_number	4	Integer	Set to a Unique sequence number. The associated submit_sm_resp PDU will echo this sequence number.	4.7.24
service_type	Var. max 6	C-Octet String	The service_type parameter can be used to indicate the SMS Application service associated with the message. Specifying the service_type allows the ESME to avail of enhanced messaging services such as "replace by service_type" or to control the teleservice used on the air interface. Set to NULL for default MC settings	4.7.25
source_addr_ton	1	Integer	Type of Number for source address. If not known, set to NULL (Unknown).	4.7.1
source_addr_npi	1	Integer	Numbering Plan Indicator for source address. If not known, set to NULL (Unknown).	4.7.2
source_addr	Var. max 21	C-Octet String	Address of SME which originated this message. If not known, set to NULL (Unknown).	4.7.29
dest_addr_ton	1	Integer	Type of Number for destination	4.7.1

4.2.1.1 *submit_sm* Syntax



Field Name	Size octets	Туре	Description	Ref.
dest_addr_npi	1	Integer	Numbering Plan Indicator for destination	4.7.2
destination_addr	Var. max 21	C-Octet String	Destination address of this short message For mobile terminated messages, this is the directory number of the recipient MS	4.7.8
esm_class	1	Integer	Indicates Message Mode and Message Type	4.7.12
protocol_id	1	Integer	Protocol Identifier. Network specific field.	4.7.20
priority_flag	1	Integer	Designates the priority level of the message	4.7.19
schedule_delivery_time	1 or 17	C-Octet String	The short message is to be scheduled by the MC for delivery. Set to NULL for immediate message delivery	4.7.23.1
validity_period	1 or 17	C-Octet String	The validity period of this message. Set to NULL to request the MC default validity period Note: this is superseded by the <i>qos_time_to_live</i> TLV if specified. Ref. 4.8.4.46	4.7.23.2
registered_delivery	1	Integer	Indicator to signify if a MC delivery receipt, manual ACK, delivery ACK or an intermediate notification is required.	4.7.21
replace_if_present_flag	1	Integer	Flag indicating if the submitted message should replace an existing message.	4.7.22
data_coding	1	Integer	Defines the encoding scheme of the short message user data.	4.7.7
sm_default_msg_id	1	Integer	Indicates the short message to send from a list of pre- defined ('canned') short messages stored on the MC. If not using a MC canned message, set to NULL.	4.7.27
sm_length	1	Integer	Length in octets of the short_message user data.	4.7.28



Field Name	Size octets	Туре	Description	Ref.
short_message	Var. 0-255	Octet String	Up to 255 octets of short message user data. The exact physical limit for <i>short_message</i> size may vary according to the underlying network	4.7.26
			Note: this field is superceded by the <i>message_payload</i> TLV if specified. Ref. 4.8.4.36	
Message Submission TLVs	Var.	TLV		4.2.4

Table 4-14 *submit_sm* PDU

4.2.1.2 *submit_sm_resp* Syntax

Field Name	Size octets	Туре	Description	Ref.
command_length	4	Integer	Set to overall length of PDU.	4.7.4
command_id	4	Integer	0x80000004	4.7.5
command_status	4	Integer	Indicates outcome of submit_sm request.	4.7.6
sequence_number	4	Integer	Set to sequence number of original <i>submit_sm</i> PDU.	4.7.24
message_id	Var. max 65	C-Octet String	This field contains the MC message ID of the submitted message. It may be used at a later stage to query the status of a message, cancel or replace the message.	4.7.14
Message Submission Response TLVs	Var.	TLV		4.2.5

Table 4-15 *submit_sm_resp* PDU



4.2.2 data_sm Operation

www.smsforum.net

The *data_sm* operation is similar to the *submit_sm* in that it provides a means to submit a mobile-terminated message. However, *data_sm* is intended for packet-based applications such as WAP in that it features a reduced PDU body containing fields relevant to WAP or packet-based applications.

4.2.2.1 *data_sm* Syntax

Field Name	Size octets	Туре	Description	Ref.
command_length	4	Integer	Set to overall length of PDU.	4.7.4
command_id	4	Integer	0x00000103	4.7.5
command_status	4	Integer	0x0000000	4.7.6
sequence_number	4	Integer	Set to a Unique sequence number. The associated <i>data_sm_resp</i> PDU will echo this sequence number.	4.7.24
service_type	Var. max 6	C-Octet String	The service_type parameter can be used to indicate the SMS Application service associated with the message. Specifying the service_type allows the ESME to avail of enhanced messaging services such as "replace by service_type" or control the teleservice used on the air interface. Set to NULL for default MC settings	4.7.25
source_addr_ton	1	Integer	Type of Number for source address. If not known, set to NULL (Unknown).	4.7.1
source_addr_npi	1	Integer	Numbering Plan Indicator for source address. If not known, set to NULL (Unknown).	4.7.2
source_addr	Var. max 65	C-Octet String	Address of SME which originated this message. If not known, set to NULL (Unknown).	4.7.29
dest_addr_ton	1	Integer	Type of Number for destination	4.7.1
dest_addr_npi	1	Integer	Numbering Plan Indicator for destination	4.7.2



Field Name	Size octets	Туре	Description	Ref.
destination_addr	Var. max 65	C-Octet String	Destination address of this short message For mobile terminated messages, this is the directory number of the recipient MS.	4.7.8
esm_class	1	Integer	Indicates Message Mode and Message Type	4.7.12
registered_delivery	1	Integer	Indicator to signify if a MC delivery receipt or an SME acknowledgement is required.	4.7.21
data_coding	1	Integer	Defines the encoding scheme of the short message user data.	4.7.7
Message Submission TLVs	Var.	TLV		4.2.4

Table 4-16 data_sm PDU

4.2.2.2 data_sm_resp Syntax

Field Name	Size octets	Туре	Description	Ref.
command_length	4	Integer	Set to overall length of PDU.	4.7.4
command_id	4	Integer	0x80000103	4.7.5
command_status	4	Integer	Indicates outcome of <i>data_sm</i> request.	4.7.6
sequence_number	4	Integer	Set to sequence number of original <i>data_sm</i> PDU.	4.7.24
message_id	Var. max 65	C-Octet String	This field contains the MC message ID of the submitted message. It may be used at a later stage to query the status of a message, cancel or replace the message.	4.7.14
Message Submission Response TLVs	Var.	TLV		4.2.5

Table 4-17 data_sm_resp PDU



4.2.3 submit_multi Operation

The *submit_multi* operation is an enhanced variation of *submit_sm* designed to support up to 255 different destinations instead of the default single destination. It provides an efficient means of sending the same message to several different subscribers at the same time.

4.2.3.1 *submit_multi* Syntax

Field Name	Size	Tuno	Description	Ref.
Field Name	octets	Туре	Description	Ret.
command_length	4	Integer	Set to overall length of PDU.	4.7.4
command_id	4	Integer	0x0000021	4.7.5
command_status	4	Integer	0x0000000	4.7.6
sequence_number	4	Integer	Set to a Unique sequence number. The associated <i>submit_multi_resp</i> PDU will echo this sequence number.	4.7.24
service_type	Var. max 6	C-Octet String	The service_type parameter can be used to indicate the SMS Application service associated with the message. Specifying the <i>service_type</i> allows the ESME to avail of enhanced messaging services such as "replace by <i>service_type</i> " or control the teleservice used on the air interface.	4.7.25
			Set to NULL for default MC settings	
source_addr_ton	1	Integer	Type of Number for source address.	4.7.1
			lf not known, set to NULL (Unknown).	
source_addr_npi	1	Integer	Numbering Plan Indicator for source address.	4.7.2
			lf not known, set to NULL (Unknown).	
source_addr	Var. max 21	C-Octet String	Address of SME which originated this message.	4.7.29
			lf not known, set to NULL (Unknown).	



	Field Name	Size octets	Туре	Description	Ref.
numbe	r_of_dests	1	Integer	Number of destination addresses – indicates the number of destinations that are to follow.	4.7.17
				A maximum of 255 destination addresses are allowed.	
				Note: Set to 1 when submitting to one SME Address or when submitting to one Distribution List.	
dest_a	ddress ¹	Var. max 24		SME Format Destination Address (Composite field)	
	dest_flag	1	Integer	0x01 (SME Address)	4.7.9
	dest_addr_ton	1	Integer	Type of Number for destination	4.7.1
	dest_addr_npi	1	Integer	Numbering Plan Indicator for destination	4.7.2
	destination_addr	Var. max 21	C-Octet String	Destination address of this short message. For mobile terminated messages, this is the directory number of the recipient MS	4.7.8
dest_a	ddress ¹	Var. max 23		Distribution List Format Destination Address (Composite Field)	
	dest_flag	1	Integer	0x02 (Distribution List)	4.7.9
	dl_name	Var. max 21	C-Octet String	Name of Distribution List	4.7.10
esm_	class	1	Integer	Indicates Message Mode and Message Type	4.7.12
protoc	col_id	1	Integer	Protocol Identifier.	4.7.20
				Network specific field.	
priorit	y_flag	1	Integer	Designates the priority level of the message	4.7.19
sched	ule_delivery_time	1 or 17	C-Octet String	The short message is to be scheduled by the MC for delivery.	4.7.23.1
				Set to NULL for immediate message delivery	

¹ This field is a composite field containing a mandatory *dest_flag* field and then either an SME address (*dest_ton, dest_npi* & *destination_addr*) or a Distribution List (*dl_name*). Additionally the field can be encoded multiple times according to the value specified in the *number_of_dests* field.



Field Name	Size octets	Туре	Description	Ref.
validity_period	1 or 17	C-Octet String	The validity period of this message.	4.7.23.2
			Set to NULL to request the MC default validity period	
			Note: this is superseded by the qos_time_to_live TLV if specified. Ref. 4.8.4.46	
registered_delivery	1	Integer	Indicator to signify if a MC delivery receipt or an SME acknowledgement is required.	4.7.21
replace_if_present_flag	1	Integer	Flag indicating if submitted message should replace an existing message.	4.7.22
data_coding	1	Integer	Defines the encoding scheme of the short message user data.	4.7.7
sm_default_msg_id	1	Integer	Indicates the short message to send from a list of pre- defined ('canned') short messages stored on the MC. If not using a MC canned message, set to NULL.	4.7.27
sm_length	1	Integer	Length in octets of the short_message user data.	4.7.28
short_message	Var. 0-255	Octet String	Up to 255 octets of short message user data. The exact physical limit for <i>short_message</i> size may vary according to the underlying network Note: this field is superceded by the <i>message_payload</i> TLV if specified. Ref. 4.8.4.36 Applications which need to send messages longer than 255 octets should use the <i>message_payload</i> TLV. In this case the <i>sm_length</i> field should be set to zero	4.7.26
Message Submission TLVs	Var.	TLV		4.2.4

Table 4-18 submit_multi PDU



4.2.3.2 *submit_multi_resp* Syntax

Field Name	Size octets	Туре	Description	Ref.
command_length	4	Integer	Set to overall length of PDU.	4.7.4
command_id	4	Integer	0x80000021	4.7.5
command_status	4	Integer	Indicates outcome of submit_multi request.	4.7.6
sequence_number	4	Integer	Set to sequence number of original <i>submit_multi</i> PDU.	4.7.24
message_id	Var. max 65	C-Octet String	This field contains the MC message ID of the submitted message. It may be used at a later stage to query the status of a message, cancel or replace the message.	4.7.14
no_unsuccess	1	Integer	The number of messages to destination SME addresses that were unsuccessfully submitted to the MC. This is followed by the specified number of unsuccessful SMEs, each specified in a unsuccess_sme field.	4.7.16
unsuccess_sme ²	Var. max 27		Unsucessful SME (Composite Field)	
dest_addr_ton	1	Integer	Type of number for destination	4.7.1
dest_addr_npi	1	Integer	Numbering Plan Indicator for SME	4.7.2
destination_addr	Var. max 21	C-Octet String	Destination Address of SME	4.7.8
error_status_code	4	Integer	Indicates the success or failure of the <i>submit_multi</i> request to this SME address	
Message Submission Response TLVs	Var.	TLV		4.2.5

Table 4-19 submit_multi_resp PDU

² This field is a composite field containing an SME address (*dest_addr_ton*, *dest_addr_npi* & *destination_addr*) and an error code (*error_status_code*). Additionally the field can be encoded multiple times according to the value specified in the *no_unsuccess* field.



4.2.4 Message Submission Request TLVs

This section lists TLVs that may be used for message submission operations.

de billing_identification Bi callback_num A	5 I	4.8.4.2
callback_num A	5 I	4040
ТІ	all back number appointed with the abort measure	4.8.4.3
	A call-back number associated with the short message.	4.8.4.15
m	his parameter can be included a number of times for nultiple call-back addresses.	
	Associates a displayable alphanumeric tag with the call- back number.	4.8.4.16
in pa th ca	f this parameter is present and there are multiple instances of the <i>callback_num</i> parameter then this parameter must occur an equal number of instances and the order of occurrence determines the particular callback_num_atag which corresponds to a particular callback_num.	
callback_num_pres_ind	Defines the call-back number presentation and screening.	4.8.4.17
in pa th ca	f this parameter is present and there are multiple instances of the <i>callback_num</i> parameter then this parameter must occur an equal number of instances and the order of occurrence determines the particular <i>callback_num_pres_ind</i> which corresponds to a particular <i>callback_num</i> .	
dest_addr_np_country E	.164 information to the operator country code	4.8.4.20
dest_addr_np_information N	Sumber portability information for the destination address	4.8.4.21
dest_addr_np_resolution	Jumber portability query indicator	4.8.4.22
	he subcomponent in the destination device for which the user data is intended.	4.8.4.23
	he correct bearer type for delivering the user data to the lestination	4.8.4.24
dest_network_id Id	dentification of destination network	4.8.4.25
dest_network_type	he correct network for the destination device	4.8.4.26
dest_node_id Id	dentification of destination node	4.8.4.27
dest_subaddress TI	he sub-address of the message destination.	4.8.4.28
dest_telematics_id	he telematics identifier associated with the destination	4.8.4.29
de	ndicates the application port number associated with the lestination address of the message. This parameter should be present for WAP applications.	4.8.4.30
	Provides the receiving MS with a display time associated vith the message.	4.8.4.31
re	The MS user's reply method to an SMS delivery message eceived from the network, is indicated and controlled by his parameter.	4.8.4.33
its_session_info Se	Session control information for Interactive Teleservice.	4.8.4.34



TLV Name	Description	Ref.			
language_indicator	Indicates the language of an alphanumeric text message.	4.8.4.35			
message_payload	Contains the extended short message user data. Up to 64K octets can be transmitted.	4.8.4.36			
	Note: The short message data should be inserted in either the <i>short_message</i> or <i>message_payload</i> fields. Both fields should not be used simultaneously.				
	The <i>sm_length</i> field should be set to zero if using the <i>message_payload</i> parameter.				
	Note: In the case of <i>data_sm</i> , the <i>message_payload</i> TLV is the only means of specifying text.				
more_messages_to_send	Indicates that there are more messages to follow for the destination SME.	4.8.4.38			
ms_msg_wait_facilities	This parameter controls the indication and specifies the message type (of the message associated with the MWI) at the mobile station.	4.8.4.40			
ms_validity	Indicates validity information for this message to the recipient MS.	4.8.4.41			
number_of_messages	Indicates the number of messages stored in a mail box	4.8.4.43			
payload_type	defines the type of payload (e.g. WDP, WCMP, etc.).	4.8.4.44			
privacy_indicator	Indicates the level of privacy associated with the message.	4.8.4.45			
qos_time_to_live	Time to live as a relative time in seconds from submission.	4.8.4.46			
sar_msg_ref_num	The reference number for a particular concatenated short message.	4.8.4.48			
sar_segment_seqnum	Indicates the sequence number of a particular short message fragment within the concatenated short message.	4.8.4.49			
sar_total_segments	Indicates the total number of short message segments within the concatenated short message.	4.8.4.50			
set_dpf	Indicator for setting Delivery Pending Flag on delivery failure.	4.8.4.52			
sms_signal	Indicates the alerting mechanism when the message is received by an MS.	4.8.4.53			
source_addr_subunit	The subcomponent in the destination device, which created the user data.	4.8.4.54			
source_bearer_type	The correct bearer type for delivering the user data to the destination	4.8.4.55			
source_network_id	Identification of source network	4.8.4.56			
source_network_type	The correct network associated with the originating device.	4.8.4.57			
source_node_id	Identification of source node	4.8.4.58			
source_port	Indicates the application port number associated with the source address of the message. This parameter should be present for WAP applications.	4.8.4.59			
source_subaddress	The sub-address of the message originator.	4.8.4.60			



TLV Name	Description	Ref.
source_telematics_id	The telematics identifier associated with the source.	4.8.4.61
user_message_reference	ESME assigned message reference number.	4.8.4.62
user_response_code	A user response code. The actual response codes are implementation specific.	4.8.4.63
ussd_service_op	This parameter is used to identify the required USSD Service type when interfacing to a USSD system.	4.8.4.64

Table 4-20 Message Submission Request TLVs

4.2.5 Message Submission Response TLVs

The following table contains TLVs that can be returned in a *submit_sm_resp* or *data_sm_resp* PDU. All TLVs are relevant to transaction message mode only (ref. 4.2.10.4)

TLV Name	Description	Ref.
additional_status_info_text	ASCII text giving a description of the meaning of the response.	4.8.4.1
delivery_failure_reason	Include to indicate reason for delivery failure.	4.8.4.19
dpf_result	Indicates whether the Delivery Pending Flag was set.	4.8.4.32
network_error_code	Error code specific to a wireless network.	4.8.4.42

Table 4-21 Message Submision Response TLVs

4.2.6 Source and Destination Addressing

The *submit_sm* and *data_sm* PDUs include provision for both 'source address' (message sender) and 'destination address' (message recipient). The common concept of a source or destination address is a sequence of digits representing a mobile or fixed-line number. However the reality is more complex. Both addresses comprise of three parts, namely the TON (Type of Number), NPI (Numbering Plan Indicator) and Address (Digit sequence). Every time a message is sent either to or from a mobile, the source and destination addresses comprise of the three parts. This three-part relationship is visible in the PDUs in the form of *source_addr_ton*, *source_addr_npi*, *source_addr, dest_addr_ton*, *dest_addr_npi* and *destination_addr* fields.

Note: Setting the source_addr field to NULL, will force the MC to default the address to some predetermined value. This is useful for interfaces that are not normally familiar with the notion of a source address for a short message, e.g. one-way paging systems, voice mail systems.

4.2.6.1 TON

4.2.6.1.1 International and National Format

In daily life, people talk about national and international numbers they use for dialing. Such numbers contain an international trunk prefix or the '+' sign, and for many countries a national trunk prefix. In most European countries the '00' indicates the international trunk prefix whereas the '0' is in many countries the national trunk prefix. In the telecommunications world where numbers are digitally transmitted through multiple networks, the Type of Number (TON) values of National and International are an easy means of indicating mobile numbers without dialing prefixes (international trunk prefix, national trunk prefix). The value Unknown is used when number analysis is to be performed for destination routing purposes.

An international TON means that the number starts with the country code followed by the national destination code and the subscriber number. The national destination code is also known as the operator code, operator prefix, and is similar to the fixed-line network area codes. It is common for numbering plans to have multiple national destination codes. In



some countries, the wireless and fixed-line network numbering plans are fully integrated. On the mobile terminal the '+' is used as a visible cue to indicate an international number. The '+' itself is not encoded in the address, it simply translates to TON International.

Example: a mobile sending a message to +4467811223344 is in fact using a

TON=1 and dest_addr = 4467811223344

A national TON means that the number starts with the national destination code followed by the subscriber number. Effectively, it is the international number format with the country code stripped off. When a mobile sends a message, unlike the '+' for international number format, there is no visual cue to indicate a national number. It is purely an address encoding value.

Message Centers typically operate with international numbers as the mobile network interface usually requires this. So ESMEs sending message to the MS should expect that a national number will be expanded into international format. ESMEs should expect the source_addr TON of a mobile originated message to be set to international or national, and that the TON can vary from one message to another, even if they are from the same mobile device. This is especially important for application-based database lookups using the mobile number.

4.2.6.1.2 Alphanumeric Format

Alphanumeric addressing provides a means of using human-readable names for addresses. In SMPP, an alphanumeric address can carry any digit 0-9 and alphabetical character a-z or A-Z. For example a voice mail server may send "Voicemail" as a alphanumeric source address and as a means of indicating this, it will set the TON=5. Some mobiles are capable of sending alphanumeric numbers and accomplish this by means of a TON value of 5. NPI is usually set to 0, when TON is 5.

4.2.6.2 NPI

NPI is generally set to 1 by mobile devices. Its purpose is to specify the numbering plan of the target device, but because these generally tend to be mobiles, the value is generally set to 1.

4.2.6.3 ESME Addresses

Specifying addresses for ESMEs is very much prone to the network operator's preferences and the message center implementation. An ESME will typically use one of the following approaches:

• Service Short Code

Short codes are brief and often easy to remember. Operators providing services that allow a subscriber avail of stock quotes, lotto results etc, will often configure the service to respond to a short digit sequence such as "1234". The subscriber will mobile originate a message addressed to "1234" (TON=0 "unknown") and the message center routing will deliver this to an ESME receiver or transceiver. In responding to the message, the ESME will usually set the source address to the short code, making it easy for the recipient to reply to the message if another request is desired.

International Number

With growth in the numbers of subscribers roaming internationally with their mobiles, ESME services that they use, need to be accessible regardless of location. One approach to supporting this accessibility is for the ESME to use an international number in the source address of the message (TON=1, NPI=1).

NULL Address

An ESME Transmitter may enter NULL values in the 'source address' fields. In this event, the MC may then substitute a default address for that particular ESME. This feature is designed for interfaces that are not normally familiar with the notion of a source address for a short message, e.g., paging systems, voice mail systems,



which were developed before the advent of SMS technologies and were based on one-way paging, hence the lack of a source address.

4.2.7 Message Replace operation in *submit_sm*

Though SMPP offers a dedicated *replace_sm* operation, the *submit_sm* operation also facilitates replacement of a short message which has been previously submitted but has not yet been delivered to the designated destination.

This feature is designed for applications needing the ability to update an undelivered message. A common application of this feature is with a voicemail system. The first message may read "You have 1 message in your mail box". If the mobile is unavailable, the message will remain undelivered and in retry within the message center. If another message is left for the same subscriber, the voicemail server will send another message with the updated text "You have 2 messages in your mail box". If the *replace_flag* of the *submit_sm* PDU is set to 1, then this message should replace the undelivered first message. The result is that the subscriber gets the latest message instead of all messages.

Alternatively, a MC administrator may define a specific *service_type* to provide 'replace-ifpresent' functionality. In this case, the replace function can be activated in the *submit_sm* PDU by setting the *service_type* field to the defined value.

For both methods of replacing a message using the *submit_sm* operation, the data contained in the short message found in the MC, whose source and destination addresses and *service_type* match those addresses specified in the latest submit_sm operation, will be replaced with the text contained in the *short_message* field of that latest submit_sm operation.

If the *submit_sm* PDU is used to replace an as yet undelivered message in the MC, and a matching message is not found in the MC, a new short message will be submitted to the MC.

If a matching message is not found when using the *replace_sm* operation, the *replace_sm* operation will not result in a new message being submitted to the MC - a SMPP error will be returned to the ESME in the *replace_sm_resp* PDU.

4.2.8 Message Length

Each network variation is limited to some fixed maximum length. This may be further affected by the data coding scheme. In the case of GSM, a message can have a maximum length of 140 octets (8 bits each). However, if the message is being sent using the standard GSM 7-bit alphabet or one of the supported 7-bit alphabets, 160 characters can be encoded.

The ANSI-41 technologies, CDMA and TDMA, are more complicated in defining limits on the text length. Both technologies encode the text in a generic bearer data field that is also used to populate other optional fields. The restriction on text is based on the amount of optional attributes included with the message.

The MC, depending on configuration, may also reject or truncate messages that exceed the network allowed maximum.

4.2.9 Message Types

4.2.9.1 Registered

The *registered_delivery* field (ref. 4.7.21) allows an ESME request a delivery receipt for the message. Under normal circumstances, a receipt is typically sent to the ESME when the message reached a final delivery state, regardless of whether the message was actually delivered or not. However the *registered_delivery* field provides a number of settings that dictate the requirements for generating the receipt. One such example is the value of 2, which requests a receipt only if the message is not delivered when it reaches its final state.

The following diagram illustrates the use of registered delivery as a means of obtaining a delivery confirmation.



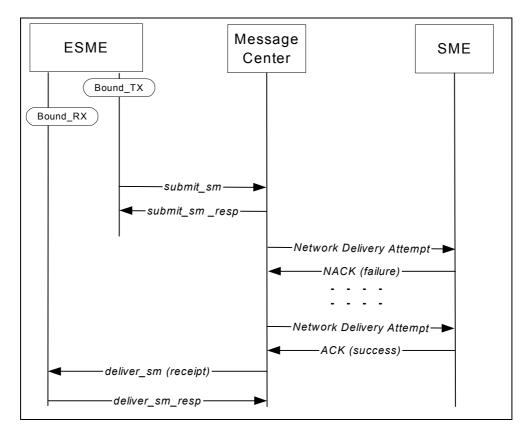


Figure 4-1 Registered Delivery

4.2.9.2 Scheduled

A scheduled message is one that is not immediately dispatched for delivery to the destination SME. Instead the scheduled date provided with the message (ref. 4.7.23.1) dictates the time that the message will become eligible for delivery. Typical uses of this feature include timed services such as news reports that a user wishes to receive at a certain time. The newsagent ESME may submit batches of messages every few hours, each message scheduled according to the preferences of the recipient.

Another use of scheduled messages is to provide for birthday services or SMS-based reminder applications that pre populate the MC with various scheduled messages for a user.

4.2.9.3 Pre-defined

A pre-defined message is a "canned" message that is provisioned on a MC. The ESME specifies the message by providing its ID in the *sm_default_msg_id* field (ref. 4.7.27). The purpose of the predefined message is to relieve the ESME from specifying the actual text, allowing the operator control over what goes to the subscriber.



4.2.10 Message Modes

The *esm_class* field (ref. 4.7.12) provides a Message Mode feature, which, if supported on the MC, allows an ESME to select the MC message submission/delivery mechanism. The options are as follows:

- Default Message Mode This can be any of the following three modes, but usually maps to "Store and Forward" mode
- Datagram Mode
 Message delivery is attempted only once
- Transaction Mode Message delivery is attempted once, with the *submit_sm_resp* or *data_sm_resp* delayed until the delivery attempt has been made.
- Store and Forward Mode The message is stored in the MC message database.

These Message Modes are described in more detail in the following sections.

4.2.10.1 Default Message Mode

The concept of a default message mode relates to scenarios where an ESME does not specifically request a message mode. In this scenario, bits 0-1 of the *esm_class* are both set to 0 and the default MC mode applies.

4.2.10.2 Store and Forward Message Mode

The conventional approach to SMS has been to store the message in a MC storage area (e.g. message database) before forwarding the message for delivery to the recipient SME. With this model, the message remains securely stored until the MC has made all delivery attempts or until the message expires. This mode of messaging is commonly referred to as "store and forward".

Note: With store and forward mode, messages can be cancelled, queried or replaced using the *cancel_sm*, *query_sm* and *replace_sm* operations or submit w/replace mode of *submit_sm*.

The following diagram illustrates store and forward mode. The message is first accepted by the Message Center and acknowledged with the *submit_sm_resp* PDU that is returned to the ESME. The message center then makes an attempt to deliver the message, which fails due to some network error. Several retry attempts may occur until the message is finally delivered to the subscriber. Store and forward is based on the concept of giving the message to the MC and relying on the MC to do a "best effort" attempt to deliver the message to its destination.



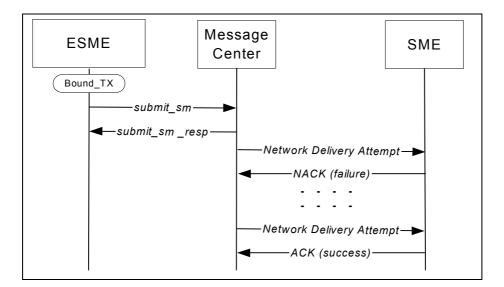


Figure 4-2 Store and Forward Mode



4.2.10.3 Datagram Message Mode

The Datagram Message Mode emulates the datagram paradigm used in other data communication protocols such as UDP datagram packet transfer and focuses on high message throughput without the associated secure storage and retry guarantees of Store and Forward Message Mode. In Datagram Message Mode the message originator (i.e. the ESME) does not receive any form of delivery acknowledgement.

In Datagram Message Mode, typical MC functions such as scheduled delivery, registered delivery etc. do not apply. Datagram Message Mode is designed for high throughput applications that may not require the highly secure delivery functionality offered by the Store and Forward message mode. It is ideally suited for applications where the data content is transient in nature, for example, vehicle tracking applications.

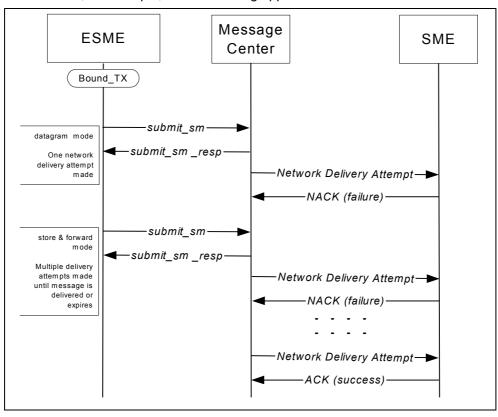


Figure 4-3 Datagram Message Mode compare to Store and Forward Mode



4.2.10.4 Transaction Message Mode

Transaction Message Mode allows the ESME message originator to receive a form of delivery acknowledgment (that indicates if the message has been successfully or unsuccessfully delivered to the destination MS) within the SMPP response PDU.

Transaction Message Mode is designed for applications that involve real-time messaging where an ESME requires a synchronous end-to-end delivery outcome, without the need for long term MC storage.

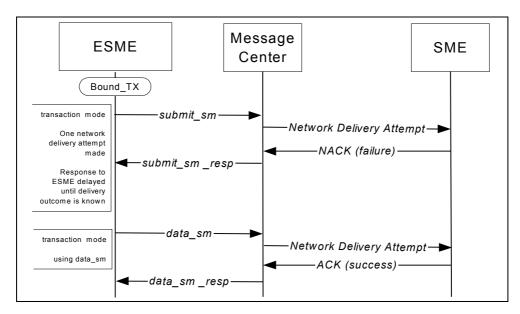


Figure 4-4 Transaction Mode



4.3 Message Delivery Operations

Message delivery operations provide the means of delivering short messages from a MC to an ESME. These messages typically originate from mobile stations.

4.3.1 *deliver_sm* Operation

The *deliver_sm* is issued by the MC to send a message to an ESME. Using this command, the MC may route a short message to the ESME for delivery.

4.3.1.1 *deliver_sm* Syntax

Field Name	Size octets	Туре	Description	Ref.
command_length	4	Integer	Set to overall length of PDU.	4.7.4
command_id	4	Integer	0x0000005	4.7.5
command_status	4	Integer	0x0000000	4.7.6
sequence_number	4	Integer	Set to a Unique sequence number. The associated <i>deliver_sm_resp</i> PDU will echo this sequence number.	4.7.24
service_type	Var. max 6	C-Octet String	The service_type parameter can be used to indicate the SMS Application service associated with the message. Specifying the service_type allows the ESME to avail of enhanced messaging services such as "replace by service_type" or control the teleservice used on the air interface. Set to NULL if not known by MC	4.7.25
source_addr_ton	1	Integer	Type of Number for source address.	4.7.1
source_addr_npi	1	Integer	Numbering Plan Indicator for source address.	4.7.2
source_addr	Var. max 21	C-Octet String	Address of SME which originated this message.	4.7.29
dest_addr_ton	1	Integer	Type of Number for destination	4.7.1
dest_addr_npi	1	Integer	Numbering Plan Indicator for destination	4.7.2
destination_addr	Var. max 21	C-Octet String	Destination address of this short message For mobile terminated messages, this is the directory number of the recipient MS	4.7.8



Field Name	Size octets			Ref.
esm_class	1	Integer	Indicates Message Mode and Message Type	4.7.12
protocol_id	1	Integer	Protocol Identifier. Network specific field.	4.7.20
priority_flag	1	Integer	Designates the priority level of the message	4.7.19
schedule_delivery_time	1 or 17	C-Octet String	The short message is to be scheduled by the receiving MC or ESME for delivery.	4.7.23.1
			This field is only applicable if the short message is being forwarded to another MC. In this case it is the time at which the receiving MC should schedule the short message.	
			Set to NULL if not scheduled.	
validity_period	1 or 17	C-Octet String	The validity period of this message. This field is only applicable if this short message is being forwarded to another MC. In this case it specifies how long the receiving MC should retain the SM and continue trying to deliver it. Set to NULL if the current validity period is unavailable.	4.7.23.2
registered_delivery	1	Integer	Indicator to signify if a MC delivery receipt or an SME acknowledgement is required.	4.7.21
replace_if_present_flag	1	Integer	Flag indicating if delivered message should replace an existing message.	4.7.22
data_coding	1	Integer	Defines the encoding scheme of the short message user data.	4.7.7



Field Name	Size octets	Туре	Description	Ref.
sm_default_msg_id	1	Integer	Indicates the short message to send from a list of pre- defined ('canned') short messages stored on the receiving MC.	4.7.27
			This field is only applicable if this message is being forwarded to another MC.	
			Set to NULL. If not known or applicable	
sm_length	1	Integer	Length in octets of the short_message user data.	4.7.28
short_message	Var. 0-255	Octet String	Up to 255 octets of short message user data.	4.7.26
			The exact physical limit for short_message size may vary according to the underlying network	
			Note: this field is superceded by the <i>message_payload</i> TLV if specified. Ref. 4.8.4.36	
			Applications which need to send messages longer than 255 octets should use the <i>message_payload</i> TLV. In this case the <i>sm_length</i> field should be set to zero	
Message Delivery Request TLVs	Var.	TLV		4.3.3

Table 4-22 deliver_sm PDU

4.3.1.2 deliver_sm_resp Syntax

Field Name	Size octets	Туре	Description	Ref.
command_length	4	Integer	Set to overall length of PDU.	4.7.4
command_id	4	Integer	0x8000005	4.7.5
command_status	4	Integer	Indicates outcome of <i>deliver_sm</i> request.	4.7.6
sequence_number	4	Integer	Set to sequence number of original <i>deliver_sm</i> PDU.	4.7.24
message_id	Var. Max 65	C-Octet String	This field is unused and should be set to NULL	4.7.14



Field Name	Size octets	Туре	Description	Ref.
Message Delivery Response TLVs	Var.	TLV		4.3.4

Table 4-23	deliver	sm	resp	PDU

4.3.2 *data_sm* Operation

The *data_sm* operation is symmetrically used for delivery as it is used to submit messages. For detail on the specification of data_sm, refer to section 4.2.2.

4.3.3 Message Delivery Request TLVs

The following table lists TLVs appropriate for message delivery using *deliver_sm* or *data_sm* operations.

TLV Name	Description	Ref.
callback_num	A call-back number associated with the short message.	4.8.4.15
	This parameter can be included a number of times for multiple call-back addresses.	
callback_num_atag	Associates a displayable alphanumeric tag with the call- back number.	4.8.4.16
	If this parameter is present and there are multiple instances of the <i>callback_num</i> parameter then this parameter must occur an equal number of instances and the order of occurrence determines the particular <i>callback_num_atag</i> which corresponds to a particular <i>callback_num</i> .	
callback_num_pres_ind	Defines the call-back number presentation and screening.	4.8.4.17
	If this parameter is present and there are multiple instances of the <i>callback_num</i> parameter then this parameter must occur an equal number of instances and the order of occurrence determines the particular <i>callback_num_pres_ind</i> which corresponds to a particular <i>callback_num</i> .	
dest_addr_np_country	E.164 information to the operator country code	4.8.4.20
dest_addr_np_information	Number portability information for the destination address	4.8.4.21
dest_addr_np_resolution	Number portability query indicator	4.8.4.22
dest_addr_subunit	The subcomponent in the destination device for which the user data is intended.	4.8.4.23
dest_network_id	Identification of destination network	4.8.4.25
dest_node_id	Identification of destination node	4.8.4.27
dest_subaddress	The sub-address of the message destination.	4.8.4.28
dest_port	Indicates the application port number associated with the destination address of the message. This parameter should be present for WAP applications.	4.8.4.30
dpf_result	Indicates whether the Delivery Pending Flag was set.	4.8.4.32



TLV Name	Description	Ref.
its_reply_type	The MS user's reply method to an SMS delivery message received from the network is indicated and controlled by this parameter.	4.8.4.33
its_session_info	Session control information for Interactive Teleservice.	4.8.4.34
language_indicator	Indicates the language of an alphanumeric text message.	4.8.4.35
message_payload	Contains the extended short message user data. Up to 64K octets can be transmitted.	4.8.4.36
	Note: The short message data should be inserted in either the <i>short_message</i> or <i>message_payload</i> fields. Both fields should not be used simultaneously.	
	The <i>sm_length</i> field should be set to zero if using the <i>message_payload</i> parameter.	
	Note: In the case of <i>data_sm</i> , the <i>message_payload</i> TLV is the only means of specifying text.	
message_state	Should be present for MC Delivery Receipts and Intermediate Notifications.	4.8.4.37
network_error_code	May be present for delivery receipts and Intermediate Notifications	4.8.4.42
payload_type	defines the type of payload (e.g. WDP, WCMP, etc.).	4.8.4.44
privacy_indicator	Indicates the level of privacy associated with the message.	4.8.4.45
receipted_message_id	MC message ID of message being receipted. Should be present for MC Delivery Receipts and Intermediate Notifications.	4.8.4.47
sar_msg_ref_num	The reference number for a particular concatenated short message.	4.8.4.48
sar_segment_seqnum	Indicates the sequence number of a particular short message fragment within the concatenated short message.	4.8.4.49
sar_total_segments	Indicates the total number of short message segments within the concatenated short message.	4.8.4.50
source_addr_subunit	The subcomponent in the destination device, which created the user data.	4.8.4.54
source_network_id	Identification of source network	4.8.4.56
source_node_id	Identification of source node	4.8.4.58
source_port	Indicates the application port number associated with the source address of the message. This parameter should be present for WAP applications.	4.8.4.59
source_subaddress	The sub-address of the message originator.	4.8.4.60
user_message_reference	ESME assigned message reference number.	4.8.4.62
user_response_code	A user response code. The actual response codes are implementation specific.	4.8.4.63
ussd_service_op	This parameter is used to identify the required USSD Service type when interfacing to a USSD system.	4.8.4.64

Table 4-24 Message Delivery Request TLVs



4.3.4 Message Delivery Response TLVs

TLV Name	Description	Ref.
additional_status_info_text	ASCII text giving a description of the meaning of the response.	4.8.4.1
delivery_failure_reason	Include to indicate reason for delivery failure.	4.8.4.19
network_error_code	Error code specific to a wireless network.	4.8.4.42

Table 4-25 Message Delivery Response TLVs

4.3.5 Delivery Message Types

There are a number of different types of message that can be delivered to an ESME Receiver or Transceiver. These are as follows:

- Normal Message This can be any normal message originally submitted by a mobile phone or another ESME.
- MC Delivery Receipt
- Intermediate Notification
- SME User/Manual Acknowledgement
- SME Delivery Acknowledgement
- Conversation Abort
- MC-MC Handover Message

4.3.5.1 MC Delivery Receipt

This message type is used to carry a MC delivery receipt. The MC, on detecting the final state of a registered message (ref. 4.7.21 & 4.7.15), would normally generate a new receipt message addressed to the originator of the first message. The MC Delivery Receipt is then delivered to the ESME in a *deliver_sm* or *data_sm* operation.

The following fields are relevant in the *deliver_sm* and *data_sm* operations when used for transmitting delivery receipts.

- source address (i.e. source_addr_ton, source_addr_npi, source_addr)
 The source address will be taken from the destination address of the original short
 message, which generated the delivery receipt. The receipt appears as if it emanated
 from the recipient of the original registered message.
- destination address (i.e. dest_addr_ton, dest_addr_npi, destination_addr)
 The destination address will be taken from the source address of the original short
 message, which generated the delivery receipt. The receipt is addressed to the SME
 that originally sent the registered message.
- esm_class
 Bit 2 of the esm_class is set to 1 to indicate that the message is a delivery receipt.
- message_state TLV This TLV indicates the final state of the original message.
- *network_error_code* TLV
- receipted_message_id TLV



Note: Many pre-V3.4 interfaces and Message Centers supporting V3.3 are likely to have a means of passing receipt information within the *short_message* field. The format specifics of this information is product specific and beyond the scope of this specification.

Note: The returning of a message receipt is dependent on the value set in the *registered_delivery* field of the original message. This can be configured for non-delivery and delivery-only scenarios that can result in circumstances where the receipt will not be returned. See section 4.7.21 for more information on these settings.

4.3.5.2 Intermediate Notification

An intermediate notification is a special form of message that the MC may send to an ESME for a mobile terminated message delivery. It provides an intermediate status of a message delivery attempt.

Typical uses are to report the outcome of delivery attempts made during the message's retry lifetime within the MC. This could be used to track the various reasons why a message is not delivered to its destination and use this to profile the subscriber's availability.

In such cases the following TLVs would be of importance:

- message_state TLV
- *network_error_code* TLV
- receipted_message_id TLV

However, support for Intermediate Notification functionality is specific to the MC implementation and the MC Service Provider and is beyond the scope of this specification.

4.3.5.3 SME Delivery Acknowledgement

Despite its name, an SME Delivery Acknowledgement is not an indication that the short message has arrived at the SME, but rather an indication from the recipient SME that the user has read the short message.

For an MS-based SME, an SME Delivery Acknowledgement is sent when the MS user or MS application has read the message from the SMS storage unit.

For a fixed SME (i.e. ESME) the circumstances in which an SME Delivery Acknowledgement may be sent are beyond the scope of this specification.

Note: SME Delivery Acknowledgements are supported in TDMA and CDMA only.

4.3.5.4 SME Manual/User Acknowledgement

A Manual/User Acknowledgement is an application generated reply message sent in response to an application request message. For example, this message type could contain a selected menu item number from a menu list sent in an application request message.

Note: SME Manual/User Acknowledgements are supported in TDMA and CDMA only.

4.3.5.5 Conversation Abort

This message type is unique to Interactive Teleservice defined by the Korean CDMA Carriers Organization. It is sent by a MS-based SME to indicate the unexpected termination of an interactive session. A Conversation Abort may be carried in a *deliver_sm* or *data_sm* PDU.





4.4 Message Broadcast Operations

Message Broadcast operations provice Cell Broadcast services to ESMEs.

Note: Message broadcast operations are applicable to Cell Broadcast Centres only or to SMSCs with integrated CBC functionality. Although the term ESME is used through-out this section, the term Cell Broadcast Entity (CBE) is inferred.

4.4.1 *broadcast_sm* Operation

This operation is issued by the ESME to submit a message to the Message Centre for broadcast to a specified geographical area or set of geographical areas.

Field Name	Size octets	Туре	Description	Ref.
command_length	4	Integer	Set to overall length of PDU.	4.7.4
command_id	4	Integer	0x00000111	4.7.5
command_status	4	Integer	0x0000000	4.7.6
sequence_number	4	Integer	Set to a Unique sequence number. The associated <i>broadcast_sm_resp</i> PDU will echo this sequence number.	4.7.24
service_type	Var. max 6	C-Octet String	The service_type parameter can be used to indicate the SMS Application service associated with the message. Specifying the service_type allows the ESME to avail of enhanced messaging services such as "replace by service_type" or control the teleservice used on the air interface. Set to NULL for default MC settings	4.7.25
source_addr_ton	1	Integer	Type of Number for source address. If not known, set to NULL (Unknown).	4.7.1
source_addr_npi	1	Integer	Numbering Plan Indicator for source address. If not known, set to NULL (Unknown).	4.7.2

4.4.1.1 *broadcast_sm* Syntax



Field Name	Size octets	Туре	Description	Ref.
source_addr	Var. max 21	C-Octet String	Address of SME, which originated this message. If not known, set to NULL (Unknown).	4.7.29
message_id	Var. max 65	C-Octet String	If using broadcast_sm to replace a message, previously submitted for broadcast, then set message_id to the MC assigned message ID allocated to the original message and returned in the broadcast_sm_resp (to the original broadcast_sm request). Note: For "broadcast replace", either the message_id or the user_message_reference field should be used. Both fields must not be used simultaneously. Set to NULL: • if not using MC message ID in	4.7.14
			 message ID In broadcast_sm to replace a message, previously submitted for broadcast. if setting user_message_ reference TLV. 	
priority_flag	1	Integer	Designates the propriety level of the message	4.7.19
schedule_delivery_time	1 or 17	C-Octet String	The short message is to be scheduled by the MC for delivery. Set to NULL for immediate message broadcast.	4.7.23.1



Field Name	Size octets	Туре	Description	Ref.
validity_period	1 or 17	C-Octet String	The validity period of this message.	4.7.23.2
			Set to NULL to specify that a 'broadcast_rep_num' parameter and a 'broadcast_ frequency_interval' parameter have been specified from which a default value should be derived.	
replace_if_present_flag	1	Integer	Flag indicating if the submitted message should replace an existing message which has:	4.7.22
			(1) MC message ID matching the ID supplied in the message_id field	
			(2) or ESME assigned message reference number supplied in the <i>user_message_reference</i> field.	
data_coding	1	Integer	Defines the encoding scheme of the short message user data.	4.7.7
sm_default_msg_id	1	Integer	Indicates the short message to send from a list of pre- defined ('canned') short messages stored on the MC. If not using a MC canned message, set to NULL.	4.7.27
broadcast_area_identifier	Var.	TLV	Identifies the target Broadcast Area(s) for the requested message broadcast.	4.8.4.4
			This parameter can be included a number of times for multiple target Broadcast Areas(s).	
broadcast_content_type	Var.	TLV	Specifies the content type of the message.	4.8.4.8
broadcast_rep_num	Var.	TLV	This field indicates the number of repeated broadcasts of a message requested by the submitter.	4.8.4.13
broadcast_frequency_ interval	Var.	TLV	This field indicates the frequency interval at which the broadcasts of a message should be repeated.	4.8.4.11





Field Name	Size octets	Туре	Description	Ref.
Broadcast Request Optional TLVs	Var.	TLV		4.4.2

Table 4-26 broadcast_sm PDU



4.4.1.2 *broadcast_sm_resp* Syntax

Field Name	Size octets	Туре	Description	Ref.
command_length	4	Integer	Set to overall length of PDU.	4.7.4
command_id	4	Integer	0x80000111	4.7.5
command_status	4	Integer	Indicates outcome of broadcast_sm request.	4.7.6
sequence_number	4	Integer	Set to sequence number of original <i>broadcast_sm</i> PDU.	4.7.24
message_id	Var. max 65	C-Octet String	This field contains the MC message ID of the submitted message. It may be used at a later stage to perform subsequent operations on the message.	4.7.14
Broadcast Response Optional TLVs	Var.	TLV		4.4.3

Table 4-27 broadcast_sm_resp PDU

4.4.2 Broadcast Request Optional TLVs

This section lists optional TLVs that may be additionally specified in a broadcast_sm PDU

Field Name	Size octets	Туре	Description	Ref.
alert_on_msg_delivery	Var.	TLV	Request an MS alert signal be invoked on message delivery.	4.8.4.2
broadcast_channel_ indicator	Var.	TLV	Specifies the Cell Broadcast channel that should be used for broadcasting the message.	4.8.4.7
broadcast_content_type_ info	Var.	TLV	This parameter contains additional free format information specific to the <i>broadcast_content_type</i> .	4.8.4.6
broadcast_message_class	Var.	TLV	This field specifies the class of message to be broadcast.	4.8.4.12
broadcast_service_group	Var.	TLV	This parameter is used to specify special target groups for broadcast information.	4.8.4.14
callback_num	Var.	TLV	A call-back number associated with the short message.	4.8.4.15
			This parameter can be included a number of times for multiple call-back addresses.	



Field Name	Size octets	Туре	Description	Ref.
callback_num_atag	Var.	TLV	Associates a displayable alphanumeric tag with the call- back number. If this parameter is present and there are multiple instances of the <i>callback_num</i> parameter then this parameter must occur an equal number of instances and the order of occurrence determines the particular <i>callback_num_atag</i> which corresponds to a particular <i>callback_num</i> .	4.8.4.16
callback_num_pres_ind	Var.	TLV	Defines the call-back number presentation and screening. If this parameter is present and there are multiple instances of the <i>callback_num</i> parameter then this parameter must occur an equal number of instances and the order of occurrence determines the particular <i>callback_num_pres_ind</i> which corresponds to a particular <i>callback_num</i> .	4.8.4.17
dest_addr_subunit	Var.	TLV	The subcomponent in the destination device for which the user data is intended.	4.8.4.23
dest_subaddress	Var.	TLV	The sub address of the message destination.	4.8.4.28
dest_port	Var.	TLV	Indicates the application port number associated with the destination address of the message. This parameter should be present for WAP applications.	4.8.4.30
display_time	Var.	TLV	Provides the receiving MS with a display time associated with the message.	4.8.4.31
language_indicator	Var.	TLV	Indicates the language of an alphanumeric text message.	4.8.4.35
message_payload	Var.	TLV	Contains the extended short message user data. Up to 64K octets can be transmitted.	4.8.4.36
ms_validity	Var.	TLV	Indicates validity information for this message to the recipient MS.	4.8.4.41
payload_type	Var.	TLV	Defines the type of payload (e.g. WDP, WCMP, etc.).	4.8.4.44



Field Name	Size octets	Туре	Description	Ref.
privacy_indicator	Var.	TLV	Indicates the level of privacy associated with the message.	4.8.4.45
sms_signal	Var.	TLV	Indicates the alerting mechanism when the message is received by an MS.	4.8.4.53
source_addr_subunit	Var.	TLV	The subcomponent in the destination device, which created the user data.	4.8.4.54
source_port	Var.	TLV	Indicates the application port number associated with the source address of the message. This parameter should be present for WAP applications.	4.8.4.59
source_subaddress	Var.	TLV	The sub address of the message originator.	4.8.4.60
user_message_reference	Var.	TLV	ESME assigned message reference number. This identifier is used to identify the new message, or in the case of "broadcast replace" (replacing a message, previously submitted for broadcast) set <i>user_message_reference</i> to the ESME assigned message reference, allocated to the original message in the original <i>broadcast_sm</i> request. Note: For broadcast replace, either the <i>message_id</i> or the <i>user_message_reference</i> field should be used. Both fields must not be used simultaneously.	4.8.4.62

Table 4-28 Broadcast Request Optional TLVs



Field Name	Size octets	Гуре	Description	Ref.
broadcast_error_status	Var.	TLV	This field will indicate the nature of the failure associated with the broadcast request for the indicated area.	4.8.4.10
			If this parameter is present and there are multiple instances of the failed_broadcast_area_ identifier(s) parameter then this parameter must occur an equal number of instances and the order of occurrence determines the particular broadcast_error_status, which corresponds to a particular failed_broadcast_area_ identifier(s).	
failed_broadcast_area_ identifier	Var.	TLV	Identifies one or more target Broadcast Area(s) for which the requested message broadcast has failed to be accepted by the Service Centre.	4.8.4.4
			This parameter can be included a number of times for multiple failed target Broadcast Areas(s).	

4.4.3 Broadcast Response Optional TLVs

Table 4-29 Broadcast Response Optional TLVs

4.4.4 Message Replacement with *broadcast_sm*

The *broadcast_sm* operation can be used to replace an existing message, which has been previously submitted to the Message Centre.

Setting the *replace_if_present flag* to 1 activates this mode. Additionally it is necessary to supply a value for the *message_id* parameter, or provide the *user_message_reference* TLV. This is required to identify the previous message by id.

If the MC cannot replace the previous message, the operation will fail. This differs from *submit_sm* w/replace where a new message is submitted, should the replace attempt fail.



4.5 Ancillary Submission Operations

Ancillary submission operations provide additional management of messages submitted by ESMEs. This includes cancellation, querying and replacement of messages.

4.5.1 *cancel_sm* Operation

This command is issued by the ESME to cancel one or more previously submitted short messages that are pending delivery. The command may specify a particular message to cancel, or all messages matching a particular source, destination and *service_type*.

If the *message_id* is set to the ID of a previously submitted message, then provided the source address supplied by the ESME matches that of the stored message, that message will be cancelled.

If the *message_id* is NULL, all outstanding undelivered messages with matching source and destination addresses (and *service_type* if specified) are cancelled.

Where the original *submit_sm, data_sm* or *submit_multi* 'source address' is defaulted to NULL, then the source address in the *cancel_sm* command should also be NULL.

Field Name	Size octets	Туре	Description	Ref.
command_length	4	Integer	Set to overall length of PDU.	4.7.4
command_id	4	Integer	0x0000008	4.7.5
command_status	4	Integer	eger 0x0000000	
sequence_number	4	Integer	ger Set to a unique sequence number. The associated <i>cancel_sm_resp</i> PDU should echo the same sequence number.	
service_type	Var. max 6	C-Octet String	Set to indicate SMS Application service, if cancellation of a group of application service messages is desired.	4.7.25
			Otherwise set to NULL.	
message_id	Var. max 65	C-Octet String	Message ID of the message to be cancelled. This must be the MC assigned Message ID of the original message.	4.7.14
			Set to NULL if cancelling a group of messages.	
source_addr_ton	1	Integer	Type of Number of message originator. This is used for verification purposes, and must match that supplied in the original message submission request PDU.	4.7.1
			If not known, set to NULL.	

4.5.1.1 *cancel_sm* Syntax



Field Name	Size octets	Туре	Description	Ref.
source_addr_npi	1	Integer	Numbering Plan Identity of message originator.	4.7.2
			This is used for verification purposes, and must match that supplied in the original message submission request PDU.	
			If not known, set to NULL.	
source_addr	Var. max 21	C-Octet String	Source address of message(s) to be cancelled. This is used for verification purposes, and must match that supplied in the original message submission request PDU(s).	4.7.29
			If not known, set to NULL.	
dest_addr_ton	1	Integer	Type of number of destination SME address of the message(s) to be cancelled.	4.7.1
			This is used for verification purposes, and must match that supplied in the original message submission request PDU (e.g. <i>submit_sm</i>).	
			May be set to NULL when the message_id is provided.	
dest_addr_npi	1	Integer	Numbering Plan Indicator of destination SME address of the message(s) to be cancelled.	4.7.2
			This is used for verification purposes, and must match that supplied in the original message submission request PDU.	
			May be set to NULL when the message_id is provided.	
destination_addr	Var. max 21	C-Octet String	Destination address of message(s) to be cancelled.	4.7.8
			This is used for verification purposes, and must match that supplied in the original message submission request PDU.	
			May be set to NULL when the <i>message_id</i> is provided.	

Table 4-30 cancel_sm PDU



4.5.1.2 *cancel_sm_resp* Syntax

The *cancel_sm_resp* PDU is used to reply to a *cancel_sm* request. It comprises the SMPP message header only.

Field Name	Size octets	Туре	be Description	
command_length	4	Integer	Set to overall length of PDU.	4.7.4
command_id	4	Integer	0x80000008	4.7.5
command_status	4	Integer	Indicates outcome of <i>cancel_sm</i> request.	4.7.6
sequence_number	4	Integer	Set to sequence number of <i>cancel_sm</i> PDU.	4.7.24

Table 4-31 cancel_sm_resp PDU

4.5.2 *query_sm* Operation

This command is issued by the ESME to query the status of a previously submitted short message.

The matching mechanism is based on the MC assigned *message_id* and source address. Where the original *submit_sm*, *data_sm* or *submit_multi* 'source address' was defaulted to NULL, then the source address in the *query_sm* command should also be set to NULL.

4.5.2.1 *query_sm* Syntax

Field Name	Size octets	Туре	Description	Ref.
command_length	4	Integer	Set to overall length of PDU	4.7.4
command_id	4	Integer	0x0000003	4.7.5
command_status	4	Integer	0x0000000	4.7.6
sequence_number	4	Integer	Set to a unique sequence number. The associated <i>query_sm_resp</i> PDU should echo the same sequence number	4.7.24
message_id	Var. Max 65	C-Octet String	Message ID of the message whose state is to be queried. This must be the MC assigned Message ID allocated to the original short message when submitted to the MC by the <i>submit_sm</i> , <i>data_sm</i> or <i>submit_multi</i> command, and returned in the response PDU by the MC.	
source_addr_ton	1	Integer	Type of Number of message originator. This is used for verification purposes, and must match that supplied in the original request PDU (e.g. <i>submit_sm</i>). If not known, set to NULL.	4.7.1



source_addr_npi	1	Integer	Numbering Plan Identity of message originator.	4.7.2
			This is used for verification purposes, and must match that supplied in the original message submission request PDU.	
			If not known, set to NULL.	
source_addr	Var.	C-Octet	Address of message originator.	4.7.29
	Max 21	String	This is used for verification purposes, and must match that supplied in the original request PDU (e.g. <i>submit_sm</i>).	
			If not known, set to NULL.	

Table 4-32 query_sm PDU

4.5.2.2 *query_sm_resp* Syntax

Field Name	Size octets	Туре	Description	Ref.
command_length	4	Integer	Set to overall length of PDU.	4.7.4
command_id	4	Integer	teger 0x8000003	
command_status	4	Integer	Indicates outcome of <i>query_sm</i> request	4.7.6
sequence_number	4	Integer	Set to sequence number of original query_sm PDU.	4.7.24
message_id	Var. max 65	C-Octet String	MC Message ID of the message whose state is being queried.	4.7.14
final_date	1 or 17	C-Octet String	Date and time when the queried message reached a final state. For messages, which have not yet reached a final state, this field will contain a single NULL octet.	4.7.23.3
message_state	1	Integer	Specifies the status of the queried short message.	4.7.15
error_code	1	Integer	Where appropriate this holds a network error code defining the reason for failure of message delivery.	
			The range of values returned depends on the underlying telecommunications network.	

Table 4-33 query_sm_resp PDU



4.5.3 *replace_sm* Operation

This command is issued by the ESME to replace a previously submitted short message that is pending delivery. The matching mechanism is based on the *message_id* and source address of the original message.

Where the original *submit_sm* 'source address' was defaulted to NULL, then the source address in the *replace_sm* command should also be NULL.

4.5.3.1 *replace_sm* Syntax

Field Name	Size octets	Туре	Description	Ref.
command_length	4	Integer	Set to overall length of PDU.	4.7.4
command_id	4	Integer	0x0000007	4.7.5
command_status	4	Integer	0x0000000	4.7.6
sequence_number	4	Integer	Set to a Unique sequence number. The associated <i>replace_sm_resp</i> PDU will echo this sequence number.	4.7.24
message_id	Var. Max 65	C-Octet String	Message ID of the message to be replaced. This must be the MC assigned Message ID allocated to the original short message when submitted to the MC by the <i>submit_sm, data_sm</i> or <i>submit_multi</i> command, and returned in the response PDU by the MC.	4.7.14
source_addr_ton	1	Integer	Type of Number of message originator. This is used for verification purposes, and must match that supplied in the original request PDU (e.g. <i>submit_sm</i>). If not known, set to NULL.	4.7.1
source_addr_npi	1	Integer	Numbering Plan Indicator for source address of original message. If not known, set to NULL (Unknown).	4.7.2
source_addr	Var. max 21	C-Octet String	Address of SME, which originated this message. If not known, set to NULL (Unknown).	4.7.29



Field Name	Size octets	Туре	Description	Ref.
schedule_delivery_time	1 or 17	C-Octet String	New scheduled delivery time for the short message.	4.7.23.1
			Set to NULL to preserve the original scheduled delivery time	
validity_period	1 or 17	C-Octet String	New expiry time for the short message.	4.7.23.2
			Set to NULL to preserve the original validity period setting.	
registered_delivery	1	Integer	Indicator to signify if a MC delivery receipt, user/manual or delivery ACK or intermediate notification is required.	4.7.21
sm_default_msg_id	1	Integer	Indicates the short message to send from a list of pre- defined ('canned') short messages stored on the MC. If not using a MC canned message, set to NULL.	4.7.27
sm_length	1	Integer	Length in octets of the short_message user data.	4.7.28
short_message	Var. 0-255	Octet String	Up to 255 octets of short message user data.	4.7.26
			The exact physical limit for short_message size may vary according to the underlying network	
			Note: this field is superceded by the <i>message_payload</i> TLV if specified. Ref. 4.8.4.36	
			Applications which need to send messages longer than 255 octets should use the <i>message_payload</i> TLV. In this case the <i>sm_length</i> field should be set to zero	
Message Replacement Request TLVs	Var.	TLV		4.5.3.3

Table 4-34 replace_sm PDU



4.5.3.2 replace_sm_resp Syntax

Field Name	Size octets	Туре	Description	Ref.
command_length	4	Integer	Set to overall length of PDU.	4.7.4
command_id	4	Integer	0x8000007	4.7.5
command_status	4	Integer	Indicates outcome of replace_sm request.	4.7.6
sequence_number	4	Integer	Set to sequence number of original replace_sm PDU.	4.7.24

Table 4-35 replace_sm_resp PDU

4.5.3.3 Message Replacement TLVs

Field Name	Size octets	Туре	Description	Ref.
message_payload	Var.	TLV	Contains the extended short message user data. Up to 64K octets can be transmitted.	4.8.4.36
			Note: The short message data should be inserted in either the <i>short_message</i> or <i>message_payload</i> fields. Both fields should not be used simultaneously.	
			The <i>sm_length</i> field should be set to zero if using the <i>message_payload</i> parameter.	

Table 4-36 Message Replacement TLVs



4.6 Ancillary Broadcast Operations

4.6.1 *query_broadcast_sm* Operation

This command is issued by the ESME to query the status of a previously submitted broadcast message. The message can be queried either on the basis of the Message Center assigned reference *message_id* returned in the *broadcast_sm_resp* or by the ESME assigned message reference number *user_message_reference* as indicated in the *broadcast_sm* operation associated with that message.

Note: Where the broadcast is queried on the basis of the ESME assigned message reference user_message_reference this should be qualified within the service by the system_id and/or the system_type associated with the query_broadcast_sm operation (specified in the bind operation). If more than one message with the same user_message_reference value is present in the Message Center, the details of the most recently submitted message with the specified user_message_reference value will be returned in the query_broadcast_sm_resp.

Field Name	Size octets	Туре	Description	Ref.
command_length	4	Integer	Set to overall length of PDU.	4.7.4
command_id	4	Integer	0x00000112	4.7.5
command_status	4	Integer	0x0000000	4.7.6
sequence_number	4	Integer	Set to a Unique sequence number. The associated <i>query_broadcast_sm_resp</i> PDU will echo this sequence number.	4.7.24
message_id	Var. max 65	C-Octet String	Message ID of the message to be queried. This must be the MC assigned Message ID allocated to the original short message when submitted to the MC by the <i>broadcast_sm</i> command, and returned in the response PDU by the MC. Set to NULL if setting <i>user_message_reference</i> .	4.7.14
source_addr_ton	1	Integer	Type of Number for source address. If not known, set to NULL (Unknown).	4.7.1
source_addr_npi	1	Integer	Numbering Plan Indicator for source address. If not known, set to NULL (Unknown).	4.7.2

4.6.1.1 *query_broadcast_sm* Syntax



Field Name	Size octets	Туре	Description	Ref.
source_addr	Var. max 21	C-Octet String	Address of SME which originated this message.	4.7.29
			lf not known, set to NULL (Unknown).	
Query Broadcast Request TLVs	Var.	TLV		4.6.1.2

Table 4-37 query_broadcast_sm PDU

4.6.1.2 Query Broadcast Request Optional TLVs

Field Name	Size octets	Туре	Description	Ref.
user_message_reference	Var.	TLV	ESME assigned message reference number.	4.8.4.62

Table 4-38 Query Broadcast Optional TLVs

4.6.1.3 *query_broadcast_sm_resp* Syntax

Field Name	Size octets	Туре	Description	Ref.
command_length	4	Integer	Set to overall length of PDU.	4.7.4
command_id	4	Integer	0x80000112	4.7.5
command_status	4	Integer	Indicates outcome of query_broadcast_sm request.	4.7.6
sequence_number	4	Integer	Set to sequence number of original <i>query_broadcast_sm</i> PDU.	4.7.24
message_id	Var. max 65	Integer	Message ID of the queried message. This must be the MC assigned Message ID allocated to the original short message when submitted to the MC by the <i>broadcast_sm</i> , command, and returned in the <i>broadcast_sm_resp</i> PDU by the MC.	4.7.14
message_state	Var.	TLV	This field indicates the current status of the broadcast message.	4.7.15



Field Name	Size octets	Туре	Description	Ref.
broadcast_area_identifier	Var.	TLV	Identifies one or more target Broadcast Area(s) for which the status information applies.	4.8.4.4
			The number of instances of this parameter will be exactly equal to the number of occurrences of the <i>broadcast_area_identifiers</i> parameter in the corresponding <i>broadcast_sm</i> .	
broadcast_area_success	Var.	TLV	The success rate indicator, defined as the ratio of the number of BTSs that accepted the message and the total number of BTSs that should have accepted the message, for a particular <i>broadcast_area_identifier</i> .	4.8.4.5
Query Broadcast Response TLVs	Var.	TLV		4.6.1.4

Table 4-39 query_broadcast_sm_resp PDU

4.6.1.4 Query Broadcast Response Optional TLVs

Field Name	Size octets	Туре	Description	Ref.
broadcast_end_time	Var.	TLV	The date and time at which the broadcasting state of this message was set to terminated in the Message Centre.	4.8.4.9
user_message_reference	Var.	TLV	ESME assigned message reference number.	4.8.4.62



4.6.2 *cancel_broadcast_sm* Operation

This command is issued by the ESME to cancel a broadcast message which has been previously submitted to the Message Centre for broadcast via *broadcast_sm* and which is still pending delivery.

If the *message_id* is set to the ID of a previously submitted message, then provided the source address supplied by the ESME matches that of the stored message, that message will be cancelled.

If the *message_id* is NULL, all outstanding undelivered messages with matching source and destination addresses (and *service_type* if specified) are cancelled.

If the *user_message_reference* is set to the ESME-assigned reference of a previously submitted message, then provided the source address supplied by the ESME matches that of the stored message, that message will be cancelled.

Where the original *broadcast_sm* 'source address' was defaulted to NULL, then the source address in the *cancel_broadcast_sm* command should also be NULL.

Description Field Name Size Туре Ref. octets Set to overall length of command_length 4 4.7.4 Integer PDU. 0x00000113 4 4.7.5 command id Integer command status 4 Integer 0x00000000 4.7.6 sequence_number 4.7.24 4 Integer Set to a Unique sequence number. The associated cancel broadcast_sm_ resp PDU will echo this sequence number. C-Octet Set to indicate CBS Var. 4.7.25 service type Application service. if max 6 String cancellation of a group of application service messages is desired. Otherwise set to NULL. C-Octet message_id Var. Message ID of the message 4.7.14 to be cancelled. This must max 65 String be the MC assigned Message ID of the original message. Set to NULL if setting user message reference. 1 Type of Number of message 4.7.1 Integer source addr ton originator. This is used for verification purposes, and must match that supplied in the original message submission request PDU. If not known, set to NULL (Unknown).

4.6.2.1 *cancel_broadcast_sm* Syntax



Field Name	Size octets	Туре	Description	Ref.
source_addr_npi	1	Integer	Numbering Plan Identity of message originator.	4.7.2
			This is used for verification purposes, and must match that supplied in the original message submission request PDU.	
			lf not known, set to NULL (Unknown).	
source_addr	Var. max 21	C-Octet String	Source address of message to be cancelled. This is used for verification purposes, and must match that supplied in the original message submission request PDU.	4.7.29
			lf not known, set to NULL (Unknown).	

Table 4-40	cancel	broadcast	sm PDU

4.6.2.2 Cancel Broadcast Optional TLVs

Field Name	Size octets	Туре	Description	Ref.
broadcast_content_type	Var.	TLV	Specifies the content type of the message.	4.8.4.8
user_message_reference	Var.	TLV	ESME assigned message reference number.	4.8.4.62
			Note: The <i>message_id</i> field should be set to NULL if using the <i>user_message_reference</i> TLV.	



4.6.2.3 cancel_broadcast_sm_resp Syntax

Field Name	Size octets	Туре	Description	Ref.
command_length	4	Integer	Set to overall length of PDU.	4.7.4
command_id	4	Integer	0x80000113	4.7.5
command_status	4	Integer	Indicates outcome of cancel_broadcast_sm request.	4.7.6
sequence_number	4	Integer	Set to sequence number of original <i>cancel_broadcast_sm</i> PDU.	4.7.24

Table 4-41 cancel_broadcast_sm_resp PDU



4.7 PDU Field Definitions

4.7.1 addr_ton, source_addr_ton, dest_addr_ton, esme_addr_ton

These fields define the Type of Number (TON) to be used in the SME address parameters. The following TON values are defined:

TON	Value	
Unknown	0000000	
International	0000001	
National	00000010	
Network Specific	00000011	
Subscriber Number	00000100	
Alphanumeric	00000101	
Abbreviated	00000110	
All other values reserved		

Table 4-42 TON Values

4.7.2 addr_npi, source_addr_npi, dest_addr_npi, esme_addr_npi

These fields define the Numeric Plan Indicator (NPI) to be used in the SME address parameters. The following NPI values are defined:

NPI	Value
Unknown	0000000
ISDN (E163/E164)	0000001
Data (X.121)	00000011
Telex (F.69)	00000100
Land Mobile (E.212)	00000110
National	00001000
Private	00001001
ERMES	00001010
Internet (IP)	00001110
WAP Client Id (to be defined by WAP Forum)	00010010
All other values reserved	

Table 4-43 NPI Values



4.7.3 address_range

The *address_range* parameter is used in the *bind_receiver* and *bind_transceiver* command to specify a set of SME addresses serviced by the ESME client. A single SME address may also be specified in the *address_range* parameter. UNIX Regular Expression notation should be used to specify a range of addresses.

Messages addressed to any destination in this range shall be routed to the ESME.

Note: For IP addresses, it is only possible to specify a single IP address. A range of IP addresses are not allowed. IP version 6.0 is not currently supported in this version of the protocol.

Note: It is likely that the addr_range field is not supported or deliberately ignored on most Message Centres. The reason for this is that most carriers will not allow an ESME control the message routing as this can carry the risk of mis-routing mesages. In such circumstances, the ESME will be requested to set the field to NULL.

4.7.3.1 UNIX Regular Expressions

Full explanations of UNIX regular expressions can be found in section 5 of the standard online UNIX manuals (man 5 regexp). Furthermore, many UNIX books explain regular expressions and the various syntax used. This section gives useful and applicable examples of regular expressions in the context of the SMPP usage of same.

SMPP uses a regular expression in the *bind_receiver* and *bind_transceiver* PDUs. The ESME uses this to provide routing criteria to the SMSC, namely, TON, NPI and routing_expr. The TON & NPI values are fixed values where the routing_expr itself is the regular expression.

• ^1234

The '^' char is used to represent "beginning with", therefore ^1234 is interpreted as MSISDNs beginning with 1234. This allows an ESME specify a specific set of numbers based on a a given prefix common to all.

• 5678\$

The '\$' char is used to represent "ending with", thus 5678\$ will match any MSISDN ending with 5678.

• ^123456\$

A combination of 'A' and '\$' at the beginning and end of a regular expression, is used to specify an absolute address, i.e the above expression will match MSISDNs beginning with and ending with 123456. The only value ever matched to this will in fact be '123456' itself.

• [13579]\$

values within [] denote a character class. The above expression will match MSISDNs ending with any of 1, 3, 5, 7 or 9. So this expression will match MSISDNs ending in an odd digit. If a 'A' character is placed inside the '[', then the match is based on any character not in the specified class; e.g [^13579]\$ will match MSISDNs not ending with any of the specified digits.

4.7.4 command_length

This 4-octet integer represents the overall length of a PDU. This is described in detail in section 3.2.1.1



4.7.5 command_id

The complete set of SMPP Command IDs and their associated values are defined in the following table.

Command ID	Value
bind_receiver	0x0000001
bind_transmitter	0x0000002
query_sm	0x0000003
submit_sm	0x0000004
deliver_sm	0x0000005
unbind	0x0000006
replace_sm	0x0000007
cancel_sm	0x0000008
bind_transceiver	0x0000009
outbind	0x000000B
enquire_link	0x00000015
submit_multi	0x0000021
alert_notification	0x00000102
data_sm	0x00000103
broadcast_sm	0x00000111
query_broadcast_sm	0x00000112
cancel_broadcast_sm	0x00000113
generic_nack	0x80000000
bind_receiver_resp	0x80000001
bind_transmitter_resp	0x80000002
query_sm_resp	0x80000003
submit_sm_resp	0x80000004
deliver_sm_resp	0x80000005
unbind_resp	0x80000006
replace_sm_resp	0x80000007
cancel_sm_resp	0x80000008
bind_transceiver_resp	0x80000009
enquire_link_resp	0x80000015
submit_multi_resp	0x80000021
data_sm_resp	0x80000103
broadcast_sm_resp	0x80000111
query_broadcast_sm_resp	0x80000112
cancel_broadcast_sm_resp	0x80000113
Reserved for MC Vendor	0x00010200 - 0x000102FF 0x80010200 - 0x800102FF



Command ID	Value	
All other values reserved		

Table 4-44 command_id Values

4.7.6 command_status, error_status_code

The *command_status* field of a SMPP message response indicates the success or failure of a SMPP request. It is relevant only in the SMPP response message and should be set to NULL in SMPP request messages.

The SMPP Error status codes are returned by the MC in the *command_status* field of the SMPP message header and in the *error_status_code* field of a *submit_multi_resp* message.

The complete set of SMPP Error Codes and their associated values are defined in the following table.

Command Status Name	Value	Description
ESME_ROK	0x0000000	No Error.
		Specified in a response PDU to indicate
		the success of the corresponding request
		PDU.
ESME_RINVMSGLEN	0x0000001	Message Length is invalid.
		short_message field or
		message_payload TLV has an invalid
		length (usually too long for the given MC
	0	or underlying network technology).
ESME_RINVCMDLEN	0x0000002	Command Length is invalid.
		PDU length is considered invalid, either
		because the value is too short or too
		large for the given PDU.
ESME_RINVCMDID	0x0000003	Invalid Command ID.
		Command ID is not recognised, either
		because the operation is not supported
		or unknown.
ESME_RINVBNDSTS	0x00000004	Incorrect BIND Status for given com- mand.
		PDU has been sent in the wrong session
		state. E.g. sending a <i>submit_sm</i> without
		first establishing a Bound_TX session state.
ESME RALYBND	0x00000005	ESME Already in Bound State.
		A bind request has been issued within a
		session that is already bound.
ESME_RINVPRTFLG	0x0000006	Invalid Priority Flag.
		Priority flag contains an illegal or
		unsupported value.
ESME_RINVREGDLVFLG	0x0000007	Invalid Registered Delivery Flag.
		Registered field contains an invalid
		setting.



Command Status Name	Value	Description
ESME_RSYSERR	0x0000008	System Error.
		MC system error indicating that all or part
		of the MC is currently unavailable. This
		can be returned in any response PDU.
ESME_RINVSRCADR	0x0000000A	Invalid Source Address.
		Source address of message is
		considered invalid. Usually this is
		because the field is either too long or
		contains invalid characters.
ESME RINVDSTADR	0x000000B	Invalid Destination Address.
		Destination address of message is
		considered invalid. Usually this is
		because the field is either zero length,
		too long or contains invalid characters.
ESME RINVMSGID	0x000000C	Message ID is invalid.
	0.00000000	Message ID is invalid.
		Message ID specified in <i>cancel_sm</i> ,
		<i>query_sm</i> or other operations is invalid.
	0,0000000	Bind Failed.
ESME_RBINDFAIL	0x000000D	Bind Falled.
		A generic feilure cooperie for a hind
		A generic failure scenario for a bind
		attempt. This may be due to a
		provisioning error, incorrect password or
		other reason. A MC will typically return
		this error for an invalid system_id,
		system_type, password or other attribute
		that may cause a bind failure.
ESME_RINVPASWD	0x0000000E	Invalid Password.
		Password field in bind PDU is invalid.
		This is usually returned when the length
		is too short or too long. It is not supposed
		to be returned when the ESME has
		specified the incorrect password.
ESME_RINVSYSID	0x000000F	Invalid System ID.
		The System ID field in bind PDU is
		invalid. This is usually returned when the
		length is too short or too long. It is not
		supposed to be returned when the ESME
		has specified the incorrect system id.
ESME RCANCELFAIL	0x00000011	Cancel SM Failed.
		Generic failure error for cancel_sm
		operation.
ESME RREPLACEFAIL	0x00000013	Replace SM Failed.
_		
		Generic failure for <i>replace_sm</i> operation.
	·	· — ·



Command Status Name	Value	Description
ESME RMSGQFUL	0x00000014	Message Queue Full.
	0x00000014	Message Queue Full.
		Used to indicate a resource error within
		the MC. This may be interpreted as the
		maximum number of messages
		addressed to a single destination or a
		global maximum of undelivered
		messages within the MC.
ESME_RINVSERTYP	0x00000015	Invalid Service Type.
		Service type is rejected either because it
		is not recognised by the MC or because
		its length is not within the defined range.
ESME_RINVNUMDESTS	0x0000033	Invalid number of destinations.
		The <i>number of dests</i> field in the
		submit multi PDU is invalid.
ESME RINVDLNAME	0x0000034	Invalid Distribution List name.
		The <i>dl_name</i> field specified in the
		submit multi PDU is either invalid, or
		non-existent.
ESME_RINVDESTFLAG	0x00000040	Destination flag is invalid (submit_multi).
		The dest flow field in the submit would
		The <i>dest_flag</i> field in the <i>submit_multi</i>
		PDU has been encoded with an invalid
		setting.
ESME_RINVSUBREP	0x00000042	Submit w/replace functionality has been
		requested where it is either unsupported
		or inappropriate for the particular MC.
		This can typically occur with submit_multi
		where the context of "replace if present"
		is often a best effort operation and MCs
		may not support the feature in
		submit_multi.
		Another reason for returning this error
		would be where the feature has been
		denied to an ESME.
ESME_RINVESMCLASS	0x00000043	Invalid esm_class field data.
		The <i>esm_class</i> field has an unsupported
	0,00000044	setting.
ESME_RCNTSUBDL	0x00000044	Cannot Submit to Distribution List.
		Distribution lists are not supported, are
		denied or unavailable.
ESME RSUBMITFAIL	0x00000045	submit_sm, data_sm or submit_multi
		failed.
		Generic failure error for submission
	0x00000040	operations.
ESME_RINVSRCTON	0x00000048	Invalid Source address TON.
		The source TON of the message is either
		invalid or unsupported.
•		· · ·



Command Status Name	Value	Description
ESME RINVSRCNPI	0x00000049	Invalid Source address NPI.
	0x00000049	
		The source NPI of the message is either
		invalid or unsupported.
	0.0000050	Invalid Destination address TON.
ESME_RINVDSTTON	0x00000050	Invalid Destination address TON.
		The destination TON of the message is
		either invalid or unsupported.
ESME_RINVDSTNPI	0x00000051	Invalid Destination address NPI.
		The destination NPI of the message is
		either invalid or unsupported.
ESME_RINVSYSTYP	0x00000053	Invalid system_type field.
_		
		The System type of bind PDU has an
		incorrect length or contains illegal
		characters.
ESME RINVREPFLAG	0x00000054	Invalid replace_if_present flag.
		The <i>replace_if_present</i> flag has been
		encoded with an invalid or unsupported
		setting.
ESME RINVNUMMSGS	0x00000055	Invalid number of messages.
ESME_RTHROTTLED	0x00000058	Throttling error (ESME has exceeded
		allowed message limits).
		This type of error is usually returned
		where an ESME has exceeded a
		predefined messaging rate restriction
		applied by the operator.
ESME_RINVSCHED	0x0000061	Invalid Scheduled Delivery Time.
		Scheduled delivery time is either the
		incorrect length or is invalid.
ESME RINVEXPIRY	0x0000062	Invalid message validity period (Expiry
_		time).
		,
		Expiry time is either the incorrect length
		or is invalid.
ESME RINVDFTMSGID	0x0000063	Predefined Message ID is Invalid or
		specified predefined message was not
		found.
		iounu.
		The default (pre-defined) message id is
		either invalid or refers to a non-existent
	0000000001	pre-defined message.
ESME_RX_T_APPN	0x0000064	ESME Receiver Temporary App Error
		Code.
		Rx or Trx ESME is unable to process a
		delivery due to a temporary problem and
		is requesting that the message be retried
		at some future point.



Command Status Name	Value	Description
ESME RX P APPN	0x00000065	ESME Receiver Permanent App Error
		Code.
		Rx or Trx ESME is unable to process a
		delivery due to a permanent problem
		relating to the given destination address
		and is requesting that the message and
		all other messages queued to the same
		destination should NOT be retried any
		further.
ESME_RX_R_APPN	0x0000066	ESME Receiver Reject Message Error
		Code.
		Rx or Trx ESME is unable to process a
		delivery due to a problem relating to the
		given message and is requesting that the
		message is rejected and not retried. This
		does not affect other messages queued
		for the same ESME or destination
		address.
ESME_RQUERYFAIL	0x0000067	<i>query_sm</i> request failed.
		Generic failure scenario for a query
		request.
ESME_RINVTLVSTREAM	0x00000C0	Error in the optional part of the PDU
		Body.
		Decoding of TLVs (Optional Parameters)
		has resulted in one of the following
		scenarios:
		 PDU decoding completed with 1-
		3 octets of data remaining,
		indicating a corrupt PDU.
		 A TLV indicated a length that
		was not present in the remaining
		PDU data (e.g. a TLV specifying
		a length of 10 where only 6
		octets of PDU data remain).
ESME_RTLVNOTALLWD	0x000000C1	TLV not allowed.
		A TLV has been used in an invalid
		context, either inappropriate or
	0.0000000	deliberately rejected by the operator.
ESME_RINVTLVLEN	0x000000C2	Invalid Parameter Length.
		A TLV has specified a length that is
	0	considered invalid.
ESME_RMISSINGTLV	0x000000C3	Expected TLV missing.
		A mandatory TLV such as the
		message_payload TLV within a data_sm
		PDU is missing.
ESME_RINVTLVVAL	0x00000C4	Invalid TLV Value.
		The data content of a TLV is invalid and
1		cannot be decoded.



Command Status Name	Value	Description
Command Status Name ESME RDELIVERYFAILURE	0x000000FE	Description Transaction Delivery Failure.
ESME_RDELIVERTFAILORE		A data_sm or submit_sm operation
		issued in transaction mode has resulted in a failed delivery.
ESME RUNKNOWNERR	0x000000FF	Unknown Error.
ESME RSERTYPUNAUTH	0x00000100	Some unexpected error has occurred. ESME Not authorised to use specified
ESME_RSERTFUNAUTH	0x00000100	service_type.
		Specific <i>service_type</i> has been denied for use by the given ESME.
ESME_RPROHIBITED	0x00000101	ESME Prohibited from using specified operation.
		The PDU request was recognised but is denied to the ESME.
ESME_RSERTYPUNAVAIL	0x00000102	Specified <i>service_type</i> is unavailable.
		Due to a service outage within the MC, a service is unavailable.
ESME_RSERTYPDENIED	0x00000103	Specified <i>service_type</i> is denied.
		Due to inappropriate message content wrt. the selected <i>service_type.</i>
ESME RINVDCS	0x00000104	Invalid Data Coding Scheme.
		Specified DCS is invalid or MC does not support it.
ESME_RINVSRCADDRSUBUNIT	0x00000105	Source Address Sub unit is Invalid.
ESME_RINVDSTADDRSUBUNIT	0x00000106	Destination Address Sub unit is Invalid.
ESME_RINVBCASTFREQINT	0x00000107	Broadcast Frequency Interval is invalid.
		Specified value is either invalid or not supported.
ESME_RINVBCASTALIAS_NAME	0x00000108	Broadcast Alias Name is invalid.
		Specified value has an incorrect length or contains invalid/unsupported characters.
ESME_RINVBCASTAREAFMT	0x00000109	Broadcast Area Format is invalid.
		Specified value violates protocol or is unsupported.
ESME_RINVNUMBCAST_AREAS	0x0000010A	Number of Broadcast Areas is invalid.
		Specified value violates protocol or is
	0.00000400	unsupported.
ESME_RINVBCASTCNTTYPE	0x0000010B	Broadcast Content Type is invalid.
		Specified value violates protocol or is unsupported.
ESME_RINVBCASTMSGCLASS	0x0000010C	Broadcast Message Class is invalid.
		Specified value violates protocol or is unsupported.



Command Status Name	Value	Description
ESME_RBCASTFAIL	0x0000010D	broadcast_sm operation failed.
ESME_RBCASTQUERYFAIL	0x0000010E	query_broadcast_sm operation failed.
ESME_RBCASTCANCELFAIL	0x0000010F	cancel_broadcast_sm operation failed.
ESME_RINVBCAST_REP	0x00000110	Number of Repeated Broadcasts is invalid.
		Specified value violates protocol or is unsupported.
ESME_RINVBCASTSRVGRP	0x00000111	Broadcast Service Group is invalid.
		Specified value violates protocol or is unsupported.
ESME_RINVBCASTCHANIND	0x00000112	Broadcast Channel Indicator is invalid.
		Specified value violates protocol or is unsupported.
Reserved for MC vendor	0x00000400-	Reserved for MC vendor specific errors.
specific errors	0x000004FF	
All other values reserved		

Table 4-45 command_status Values



4.7.7 data_coding

The following values are defined for this field:

dat	ta_	co	dir	ng	Bit	ts		Meaning	Notes
7	6	5	4	3	2	1	0		
0	0	0	0	0	0	0	0	MC Specific (See footnote)	3
0	0	0	0	0	0	0	1	IA5 (CCITT T.50)/ASCII (ANSI X3.4)	4
0	0	0	0	0	0	1	0	Octet unspecified (8-bit binary)	4
0	0	0	0	0	0	1	1	Latin 1 (ISO-8859-1)	4
0	0	0	0	0	1	0	0	Octet unspecified (8-bit binary)	5
0	0	0	0	0	1	0	1	JIS (X 0208-1990)	4
0	0	0	0	0	1	1	0	Cyrillic (ISO-8859-5)	4
0	0	0	0	0	1	1	1	Latin/Hebrew (ISO-8859-8)	4
0	0	0	0	1	0	0	0	UCS2 (ISO/IEC-10646)	5
0	0	0	0	1	0	0	1	Pictogram Encoding	4
0	0	0	0	1	0	1	0	ISO-2022-JP (Music Codes)	4
0	0	0	0	1	0	1	1	Reserved	
0	0	0	0	1	1	0	0	Reserved	
0	0	0	0	1	1	0	1	Extended Kanji JIS (X 0212-1990)	4
0	0	0	0	1	1	1	0	KS C 5601	4
0	0	0	0	1	1	1	1	reserved	
1	0	1	1	1	1	1	1		
1	1	0	0	Х	Х	Х	х	GSM MWI control - see [GSM 03.38]	6
1	1	0	1	Х	Х	Х	х	GSM MWI control - see [GSM 03.38]	6
1	1	1	0	Х	Х	Х	х	Reserved	
1	1	1	1	Х	Х	x	X	GSM message class control - see [GSM 03.38]	7

Table 4-46 data_coding Values

³ This represents the default alphabet assumed by the MC. This coding scheme may differ from vendor to vendor or may vary according to location and network technology of MC. For portability of applications, it is strongly recommended to avoid using this setting.

 ⁴ In cases where a Data Coding Scheme is defined for TDMA and/ or CDMA but not defined for GSM, SMPP uses GSM 03.38 reserved values.
 ⁵ These coding schemes are common to GSM, TDMA and CDMA. The SMPP protocol allows

⁵ These coding schemes are common to GSM, TDMA and CDMA. The SMPP protocol allows ESME applications to use the same DCS value (i.e. the GSM 03.38 value) for all three technologies.

⁶ The *data_coding* parameter will evolve to specify Character code settings only. Thus the recommended way to specify GSM MWI control is by specifying the relevant settings in the TLVs *ms_msg_wait_facilities* and *ms_validity*.

⁷ The *data_coding* parameter will evolve to specify Character code settings only. Thus the recommended way to specify GSM message class control is by specifying the relevant setting in the TLV *dest_addr_subunit*.



4.7.8 destination_addr

Specifies the destination SME address. For mobile terminated messages, this is the directory number of the recipient MS.

<u>Notes</u>

An IP address is specified in "aaa.bbb.ccc.ddd" notation. IP version 6.0 is not supported.

4.7.9 dest_flag

A flag, which will identify whether destination address is a Distribution List (DL) name or SME address.

dest_flag Value	Meaning
0x01	SME Address
0x02	Distribution List Name

Table 4-47 dest_flag Values

4.7.10 dl_name

The reference name for a distribution list provisioned on the MC. Distribution list names are defined by mutual agreement between the MC and the ESME.

4.7.11 esme_addr

Specifies the address of an ESME address to which an *alert_notification* should be routed.

<u>Notes</u>

An IP address is specified in "aaa.bbb.ccc.ddd" notation. IP version 6.0 is not supported.



4.7.12 esm_class

The *esm_class* parameter is used to indicate special message attributes associated with the short message.

The *esm_class* parameter is encoded as follows in the *submit_sm, submit_multi* and *data_sm* (ESME -> MC) PDUs:

	esm_class Bits	Meaning
	7 6 5 4 3 2 1 0	
e	x x x x x x 0 0	Default MC Mode (e.g. Store and Forward)
Moc ()	x x x x x x 0 1	Datagram mode
ssaging M (bits 1-0)	x x x x x x 1 0	Forward (i.e. Transaction) mode
Messaging Mode (bits 1-0)	x x x x x x 1 1	Store and Forward mode (use to select Store and Forward mode if Default MC Mode is non Store and Forward)
ype 5)	x x 0 0 0 0 x x	Default message Type (i.e. normal message)
Message Type (bits 2 and 5)	x x 0 0 0 1 x x	Short Message contains MC Delivery Receipt
Mes (bit	x x 1 0 0 0 x x	Short Message contains Intermediate Delivery Notification
ecific)	x x 0 0 1 0 x x	Short Message contains Delivery Acknowledgement
ANSI-41 Specific (bits 5-2)	x x 0 1 0 0 x x	Short Message contains Manual/User Acknowledgement
ANSI (I	x x 0 1 1 0 x x	Short Message contains Conversation Abort (Korean CDMA)
fic	0 0 x x x x x x 0 0	No specific features selected
oeci 7-6)	0 1 x x x x x x	UDH Indicator
A Sp its 7	1 0 x x x x x x	Set Reply Path (only relevant for GSM network)
GSM Specific (bits 7-6)	1 1 x x x x x x	Set UDHI and Reply Path (only relevant for GSM network)

Table 4-48 esm_class Bit Values

The default setting of the *esm_class* parameter is 0x00.

Notes:

- If an ESME encodes GSM User Data Header information in the short message user data, it must set the UDHI flag in the *esm_class* field.
- If the MC delivers a short message that contains GSM User Data Header information encoded in the short_message or message_payload parameter, it must set the UDHI flag in the esm_class field.
- UDH encoded messages have all UDH-related information encoded directly into the message text. This includes the settings for fragmentation and port settings.
- For GSM networks, the concatenation related TLVs (*sar_msg_ref_num*, *sar_total_segments, sar_segment_seqnum*) or port addressing related TLVs



(*source_port, dest_port*) cannot be used in conjunction with encoded User Data Header in the *short_message* (user data) field. This means that the above listed TLVs cannot be used if the User Data Header Indicator flag is set.

4.7.13 interface_version

This parameter is used to indicate the version of the SMPP protocol. The following interface version values are defined:

Interface Version	Value
Indicates that the ESME supports version 3.3 or earlier of the SMPP protocol.	0x00-0x33
Indicates that the ESME is supporting SMPP version 3.4	0x34
Indicates that the ESME is supporting SMPP version 5.0	0x50
All other values reserved	

Table 4-49 interface_version Values

4.7.14 message_id

The unique message identifier reference assigned by the MC to each submitted short message. It is an opaque value and is set according to MC implementation. It is returned by the MC in the *submit_sm_resp*, *submit_multi_resp* and *data_sm_resp* PDUs and may be used by the ESME in subsequent SMPP operations relating to the short message, e.g. the ESME can use the *query_sm* operation to query a previously submitted message using the MC *message_id* as the message handle.

The *message_id* is also returned in the *broadcast_sm_resp* and may be used by the ESME in subsequent SMPP broadcast operations relating to the short message, e.g. the ESME can use the *query_broadcast_sm* operation to query a previously submitted broadcast message using the MC *message_id* as the message handle.



4.7.15 message_state

The following is a list of allowable states for a short message. The MC returns the *message_state value* to the ESME as part of the *query_sm_resp* or *query_broadcast_sm_resp* PDU.

Intermediate states are states that can change. Final states are states that represent an end of life state for a message.

For example, a message in retry may return an ENROUTE state. At some point in the future, this message will either expire or be delivered. The state will then progress to EXPIRED or DELIVERED. Thus a message in ENROUTE state is said to be in an intermediate state.

A message in DELIVERED or EXPIRED state cannot progress to another state. These states are therefore final states.

Message State	Value	Туре	Description
SCHEDULED	0	Intermediate	The message is scheduled. Delivery has not yet been initiated.
			A message submitted with a scheduled delivery time may return this state when queried. This value was added for V5.0 of SMPP and V3.4 and earlier MCs are likely to return ENROUTE for scheduled messages.
ENROUTE	1	Intermediate	The message is in enroute state.
			This is a general state used to describe a message as being active within the MC. The message may be in retry or dispatched to a mobile network for delivery to the mobile.
DELIVERED ⁸	2	Final	Message is delivered to destination
			The message has been delivered to the destination. No further deliveries will occur.
EXPIRED	3	Final	Message validity period has expired.
			The message has failed to be delivered within its validity period and/or retry period. No further delivery attempts will be made.
DELETED	4	Final	Message has been deleted.
			The message has been cancelled or deleted from the MC. No further delivery attempts will take place.
UNDELIVERABLE	5	Final	Message is undeliverable.
			The message has encountered a delivery error and is deemed permanently undeliverable. No further delivery attempts will be made.
			Certain network or MC internal errors result in the permanent non-delivery of a message. Examples of such errors would be an unknown subscriber or network error that indicated that the given destination mobile was denied SMS service or could not support SMS.

⁸ Not relevant for Cell Broadcast Service



Message State	Value	Туре	Description
ACCEPTED	6	Final	Message is in accepted state (i.e. has been manually read on behalf of the subscriber by customer service)
			This state is used to depict intervention on the MC side. Sometimes a malformed message can cause a mobile to power-off or experience problems. The result is that all messages to that mobile may remain queued until the problem message is removed or expires.
			In certain circumstances, a mobile network support service or administrator may manually accept a message to prevent further deliveries and allow other queued messages to be delivered.
UNKNOWN	7	N/A	Message is in invalid state
			The message state is unknown. This may be due to some internal MC problem which may be intermediate or a permanent.
			This state should never be returned. A MC experiencing difficulties that prevents it from returning a message state, would use this state.
REJECTED	8	Final	Message is in a rejected state
			The message has been rejected by a delivery interface. The reasons for this rejection are vendor and network specific. No further delivery attempts will be made
SKIPPED	9	Final	The message was accepted but not transmitted or broadcast on the network.
			A skipped message is one that was deliberately ignored according to vendor or network-specific rules. No further delivery attempts will be made.

Table 4-50 message_state Values



4.7.16 no_unsuccess

The number of unsuccessful SME destinations to which delivery was attempted for a *submit_multi* operation.

4.7.17 number_of_dests

The *number_of_dests* parameter indicates the number of *dest_address* structures that are to follow in the *submit_multi* operation.

A maximum of 255 destination address structures are allowed.

4.7.18 password

The *password* parameter is used by the MC to authenticate the identity of the binding ESME. The Service Provider may require ESME's to provide a password when binding to the MC. This password is normally issued by the MC system administrator.

The *password* parameter may also be used by the ESME to authenticate the identity of the binding MC (e.g. in the case of the *outbind* operation).

4.7.19 priority_flag

The *priority_flag* parameter allows the originating SME to assign a priority level to the short message:

Priority	GSM (SMS) ⁹	GSM (CBS)	ANSI-136	IS-95	ANSI-41 (CBS)
0	non-priority	Normal	Bulk	Normal	Normal
1	Priority	Immediate Broadcast	Normal	Interactive	Interactive
2	Priority	High priority	Urgent	Urgent	Urgent
3	Priority	reserved	Very Urgent	Emergency	Emergency
4	N/A	Priority Background ¹⁰	N/A	N/A	N/A
All other	values reserved			1	

Table 4-51 priority_flag Values

Note: For CDMA and TDMA, priority is a visual message urgency indicator, hence the different wording above. GSM does not support presentation of priority on the mobile station.

4.7.20 protocol_id

<u>GSM</u>

Set according to GSM 03.40 [GSM 03.40]

ANSI-136 (TDMA)

For mobile terminated messages, this field is not used and is therefore ignored by the MC. For ANSI-136 mobile originated messages, the MC should set this value to NULL.

⁹ For GSM mobile terminated, messages with priority greater than Level 0 are treated as priority when making a delivery attempt (i.e. a delivery attempt is made even when MWD is set in the HLR).

¹⁰ For GSM Cell Broadcast service the category of the message can have priority background, see [GSM 03.41] Section 9.2.7.



IS-95 (CDMA)

For mobile terminated messages, this field is not used and is therefore ignored by the MC. For IS-95 mobile originated messages, the MC should set this value to NULL.

4.7.21 registered_delivery

The *registered_delivery* parameter is used to request a MC delivery receipt and/or SME originated acknowledgements. The following values are defined:

	registered_delivery Bits	Meaning
	7 6 5 4 3 2 1 0	
	x x x x x x 0 0	No MC Delivery Receipt requested (default)
Receipt d 0)	x x x x x x 0 1	MC Delivery Receipt requested where final delivery outcome is delivery success or failure
MC Delivery Receipt (bits 1 and 0)	x x x x x x 1 0	MC Delivery Receipt requested where the final delivery outcome is delivery failure. This includes scenarios where the message was cancelled via the cancel_sm operation.
Z	x x x x x x 1 1	MC Delivery Receipt requested where the final delivery outcome is success
d ent	x x x x 0 0 x x	No recipient SME acknowledgment requested (default)
SME originated Acknowledgement (bits 3 and 2)	x x x x 0 1 x x	SME Delivery Acknowledgement requested
ME originate knowledgem (bits 3 and 2)	x x x x 1 0 x x	SME Manual/User Acknowledgment requested
Ac	x x x x 1 1 x x	Both Delivery and Manual/User Acknowledgment requested
ediate ation 4)	x x x 0 x x x x	No Intermediate notification requested (default)
Intermediate Notification (bit 4)	x x x 1 x x x x	Intermediate notification requested Support for Intermediate Notification Functionality is specific to the MC implementation and is beyond the scope of the SMPP Protocol Specification.
All Other Bits	Reserved	

Table 4-52 registered_delivery Values





4.7.22 replace_if_present_flag

The *replace_if_present_flag* parameter is used to request the MC to replace a previously submitted message that is pending delivery. The MC will replace an existing message provided that the source address, destination address and *service_type* match the same fields in the new message.

Value	Meaning
0	Don't replace (default)
1	Replace
2 - 255	Reserved

Table 4-53 replace_if_present Values

ESME applications that use this MC messaging function should use the same *service_type* and set the *replace_if_present_flag* parameter consistently to "1" for all messages, including the first message. This ensures that the MC has at most one message pending per destination SME for a particular application (e.g. voice mail notification).

4.7.23 scheduled_delivery_time, validity_period, final_date

4.7.23.1 scheduled_delivery_time

This parameter specifies the scheduled time at which the message delivery should be first attempted.

It defines either the absolute date and time or relative time from the current MC time at which delivery of this message will be attempted by the MC.

It can be specified in either absolute time format or relative time format.

4.7.23.2 validity_period

The *validity_period* parameter indicates the MC expiration time, after which the message should be discarded if not delivered to the destination. It can be defined in absolute time format or relative time format.

4.7.23.3 final_date

The *final_date* parameter indicates the completion time for a message. It can only be specified in absolute format. See section 4.7.23.4 for more details.



4.7.23.4 Absolute Time Format

This is the default format used by SMPP. Scheduled delivery times, expiry times and message completion dates are specified in UTC format, including the quarter hour offset and direction symbol '+' or '-'.

Absolute time is formatted as a 16-character string (encoded as a 17-octet C-octet String) "**YYMMDDhhmmsstnnp**" where:

Digits	Meaning
'YY'	last two digits of the year (00-99)
'MM'	month (01-12)
'DD'	day (01-31)
'hh'	hour (00-23)
'mm'	minute (00-59)
'SS'	second (00-59)
ʻť'	tenths of second (0-9)
'nn'	Time difference in quarter hours between local time (as expressed in the first 13 octets) and UTC (Universal Time Constant) time (00-48).
ʻp'	"+" Local time is in quarter hours advanced in relation to UTC time.
	"-" Local time is in quarter hours retarded in relation to UTC time.

Table 4-54 Absolute UTC Time Format

4.7.23.5 Relative Time Format

Relative Time can be indicated by setting the UTC orientation flag to 'R' instead of '+' or '-'. In this form, the MC interprets the time format as the number of years, months, days, hours, minutes and seconds from the current MC time. Values for tenths of seconds 't' and UTC offset 'nn' are ignored and should be set to '0' and '00' respectively.

Absolute time is formatted as a 16 character string (encoded as a 17-octet C-octet String) "YYMMDDhhmmsstnnp" where:

Digits	Meaning
'YY'	year (00-99)
'MM'	month (01-12)
'DD'	day (01-31)
'hh'	hour (00-23)
'mm'	minute (00-59)
'SS'	second (00-59)
'ť'	Unused. Should be set to '0'
ʻnn'	Unused. Should be set to '00'
ʻp'	"R" Local time is relative to the current MC time.

Table 4-55 Relative Time Format



For example, the following time format '020610233429000R":

would be interpreted as a relative period of 2 years, 6 months, 10 days, 23 hours, 34 minutes and 29 seconds from the current MC time. A MC operator may choose to impose a limit on relative time offsets, thus either rejecting a message that exceeds such a limit or reducing the offset to the maximum relative time allowed.

For example: a typical validity period might be 7 days and a typical scheduled delivery times might be 14 days from the submission time.

4.7.24 sequence_number

A sequence number allows a response PDU to be correlated with a request PDU. The associated SMPP response PDU must preserve this field. The allowed *sequence_number* range is from 0x00000001 to 0x7FFFFFFF. In the event of a session using the full range of values for the *sequence_number*, the ESME or MC should wrap around to 0x00000001. The value 0x00000000 is recommended for use when issuing a *generic_nack* where the original PDU was deemed completely invalid and its PDU header, was not used to derive a *sequence_number* for the response PDU. Detailed information on how PDU sequencing works is available in section 2.6.

4.7.25 service_type

The *service_type* parameter can be used to indicate the SMS Application service associated with the message. Specifying the *service_type* allows the ESME to:

- Avail of enhanced messaging services such as *replace_if_present* by service type (generic to all network types).
- Control the teleservice used on the air interface (e.g. ANSI-136/TDMA, IS-95/CDMA).

MCs may implicitly associate a 'replace if present' function from the indicated *service_type* in a message submission operation, i.e., the MC will always replace an existing message pending delivery, that has the same originating and destination address as the submitted message. For example, a MC can ensure that a Voice Mail System using a *service_type* of "VMA" has at most one outstanding notification per destination MS by automatically invoking the "replace if present" function.

Note: In the case of Cell Broadcast Service replace functionality by service type is not supported.

The following generic *service_types* are defined:

Service Type	Description	
"" (NULL)	Default	
"CMT"	Cellular Messaging	
"CPT"	Cellular Paging	
"VMN"	Voice Mail Notification	
"VMA"	Voice Mail Alerting	
"WAP"	Wireless Application Protocol	
"USSD" Unstructured Supplementary		
Services Data		
"CBS"	Cell Broadcast Service	
"GUTS"	Generic UDP Transport Service	

Table 4-56 service_type Values

All other values are carrier specific and are defined by mutual agreement between the MC Service Provider and the ESME application.



4.7.26 short_message

The *short_message* parameter contains the user data. A maximum of 255 octets can be sent. ESME's should use the optional *message_payload* parameter in *submit_sm, submit_multi,* and *deliver_sm* to send larger user data sizes.

Note: The *short_message* field is designed to carry binary payloads. This is why it is not specified as a C-Octet String. The value of the *sm_length* field indicates the explicit number of octets that the *short_message* field contains. NULL terminator octets (for ASCII content) should not be used in this field but if a NULL octet is included with the *short_message* data, then this octet MUST be included in the *sm_length* field.

4.7.27 sm_default_msg_id

The *sm_default_msg_id* parameter specifies the MC index of a pre-defined ('canned') message.

sm_default_msg_id Value	Meaning
0	unused
1-255	Allowed values

Table 4-57 sm_default_msg_id Values

4.7.28 sm_length

The *sm_length* parameter specifies the length of the *short_message* parameter in octets. The *sm_length* field should be set to 0 in the *submit_sm, submit_multi,* and *deliver_sm* PDUs if the *message_payload* parameter is being used to send user data larger than 255 octets.

sm_length Value	Meaning
0	no user data in short message field
1-255	allowed

Table 4-58 sm_length Values

4.7.29 source_addr

Specifies the address of the SME, which originated this message. An ESME, which is implemented as a single SME address, may set this field to NULL to allow the MC to default the source address of the submitted message.

<u>Notes</u>

An IP address is specified in "aaa.bbb.ccc.ddd" notation. IP version 6.0 is not supported.

4.7.30 system_id

The *system_id* parameter is used to identify an ESME or a MC at bind time. An ESME *system_id* identifies the ESME or ESME agent to the MC. The MC *system_id* provides an identification of the MC to the ESME.

4.7.31 system_type

The *system_type* parameter is used to categorize the type of ESME that is binding to the MC. Examples include "VMS" (voice mail system) and "OTA" (over-the-air activation system).

Specification of the *system_type* is optional - some MCs may not require ESME's to provide this detail. In this case, the ESME can set the *system_type* to NULL.



4.8 PDU TLV Definitions

TLV fields may be optionally included in a SMPP message. TLVs must always appear at the end of a SMPP PDU. However, they may be included in any convenient order and need not be encoded in the order presented in this document.

For a particular SMPP PDU, the ESME or MC may include some, all or none of the defined TLVs as required for the particular application context. For example a paging system may in a SMPP *submit_sm* operation, include only the "call-back number" related TLVs.

4.8.1 TLV Tag

The SMPP protocol defines the following Parameter Tag blocks:

TLV Tag Range	Meaning
0x1400 - 0x3FFF	Reserved for MC Vendor specific TLVs
All other values	Reserved for use by SMPP (Ref. Table 4-60)

Table 4-59 TLV Tag Value Ranges

The SMPP supported TLVs and their associated Tag Values are listed as follows:

Тад	Value	Wireless Network Technology
dest_addr_subunit	0x0005	GSM
dest_network_type	0x0006	Generic
dest_bearer_type	0x0007	Generic
dest_telematics_id	0x0008	GSM
source_addr_subunit	0x000D	GSM
source_network_type	0x000E	Generic
source_bearer_type	0x000F	Generic
source_telematics_id	0x0010	GSM
qos_time_to_live	0x0017	Generic
payload_type	0x0019	Generic
additional_status_info_text	0x001D	Generic
receipted_message_id	0x001E	Generic
ms_msg_wait_facilities	0x0030	GSM
privacy_indicator	0x0201	CDMA, TDMA
source_subaddress	0x0202	CDMA, TDMA
dest_subaddress	0x0203	CDMA, TDMA
user_message_reference	0x0204	Generic
user_response_code	0x0205	CDMA, TDMA
source_port	0x020A	Generic
dest_port	0x020B	Generic
sar_msg_ref_num	0x020C	Generic
language_indicator	0x020D	CDMA, TDMA
sar_total_segments	0x020E	Generic



Tag	Value	Wireless Network Technology
sar_segment_seqnum	0x020F	Generic
sc_interface_version	0x0210	Generic
callback_num_pres_ind	0x0302	TDMA
callback_num_atag	0x0303	TDMA
number_of_messages	0x0304	CDMA
callback_num	0x0381	CDMA, TDMA, GSM, iDEN
dpf_result	0x0420	Generic
set_dpf	0x0421	Generic
ms_availability_status	0x0422	Generic
network_error_code	0x0423	Generic
message_payload	0x0424	Generic
delivery_failure_reason	0x0425	Generic
more_messages_to_send	0x0426	GSM
message_state	0x0427	Generic
congestion_state	0x0428	Generic
ussd_service_op	0x0501	GSM (USSD)
broadcast_channel_indicator	0x0600	GSM
broadcast_content_type	0x0601	CDMA, TDMA, GSM
broadcast_content_type_info	0x0602	CDMA, TDMA
broadcast_message_class	0x0603	GSM
broadcast_rep_num	0x0604	GSM
broadcast_frequency_interval	0x0605	CDMA, TDMA, GSM
broadcast_area_identifier	0x0606	CDMA, TDMA, GSM
broadcast_error_status	0x0607	CDMA, TDMA, GSM
broadcast_area_success	0x0608	GSM
broadcast_end_time	0x0609	CDMA, TDMA, GSM
broadcast_service_group	0x060A	CDMA, TDMA
billing_identification	0x060B	Generic
source_network_id	0x060D	Generic
dest_network_id	0x060E	Generic
source_node_id	0x060F	Generic
dest_node_id	0x0610	Generic
dest_addr_np_resolution	0x0611	CDMA, TDMA (US Only)
dest_addr_np_information	0x0612	CDMA, TDMA (US Only)
dest_addr_np_country	0x0613	CDMA, TDMA (US Only)
display_time	0x1201	CDMA, TDMA
sms_signal	0x1203	TDMA



Тад	Value	Wireless Network Technology
ms_validity	0x1204	CDMA, TDMA
alert_on_message_delivery	0x130C	CDMA
its_reply_type	0x1380	CDMA
its_session_info	0x1383	CDMA

Table 4-60 TLV Tag Definitions

4.8.2 TLV Length

This is a 2-octet field used to specify the length of the Value field within a TLV. It does not include the TLV length and TLV Tag fields.

4.8.3 TLV Value

This is a variable size field used to contain the TLV payload for each specific TLV.

4.8.4 TLV Definitions

4.8.4.1 additional_status_info_text

The *additional_status_info_text* parameter gives an ASCII textual description of the meaning of a response PDU. It is to be used by an implementation to allow easy diagnosis of problems.

Field	Size octets	Туре	Description
Parameter Tag	2	Integer	0x001D
Length	2	Integer	Length of Value part in octets
Value	1 - 256	C-Octet String	Free format text to allow implementations to
			supply the most useful information for problem
			diagnosis. Maximum length is 256 octets.

Table 4-61 additional_status_info_text TLV

4.8.4.2 alert_on_message_delivery

The *alert_on_message_delivery* parameter is set to instruct a MS to alert the user (in a MS implementation specific manner) when the short message arrives at the MS.

Field	Size octets	Туре	Description
Parameter Tag	2	Integer	0x130C
Length	2	Integer	Length of Value part in octets (= 0)
Value	0 or 1		If length of value part is 0, then the default setting is assumed.
			0 = Use mobile default alert (Default) 1 = Use low-priority alert 2 = Use medium-priority alert 3 = Use high-priority alert values 4 to 255 are reserved

Table 4-62 alert_on_message_delivery TLV



Field	Size octets	Туре	Description
Parameter Tag	2	Integer	0x060B
Length	2	Integer	Length of Value part in octets
Value	1-1024		Bits 70 0XXXXXX (Reserved) 1XXXXXX (Vendor Specific) The first octet represents the Billing Format tag and indicates the format of the billing information in the remaining octets. The remaining octets contain the billing information.

4.8.4.3 billing_identification

Table 4-63 billing_identification TLV

4.8.4.4 broadcast_area_identifier, failed_broadcast_area_identifier

The *broadcast_area_identifier* defines the Broadcast Area in terms of a geographical descriptor.

Field	Size octets	Туре	Description
Parameter Tag	2	Integer	0x0606
Length	2	Integer	Length of Value part in octets
Value	Var.	Octet String	Octet 1 is used to specify the area format. Ref. 4.8.4.4.1 The remaining data is used to specify the
			broadcast area details.

Table 4-64 broadcast_area_identifier TLV

4.8.4.4.1 Broadcast Area Format types

Format	Format Value	Size Octets	Value Type	Description	Technology
alias/ name	0x00	Var. Max.100	Octet String	This field allows specification of an area by name.	Generic
ellipsoid_ arc	0x01	Var. Max.100	Octet String	This field allows specification of an area as an ellipsoid arc.	GSM
				Ref. [3GPP TS 23.032] Sections: 5.7, 7.3.7	
polygon	0x02	Var. Max.100	Octet String	This field allows specification of an area as a polygon.	GSM
				Ref. [3GPP TS 23.032] Sections: 5.4, 7.3.4	
		A	I other values rese	erved.	

Table 4-65 Broadcast Area Format Types



4.8.4.5 broadcast_area_success

The *broadcast_area_success* parameter is a success rate indicator, defined as the ratio of the number of BTSs who accepted the message and the total number of BTSs who should accept the message, for a particular *broadcast_area_identifier*.

Field	Size octets	Туре	Description
Parameter Tag	2	Integer	0x0608
Length	2	Integer	Length of Value part in octets
Value	1	Integer	0-100 = allowed range 255 = Information not available
			values 101 to 254 are reserved

Table 4-66 broadcast_area_success TLV

4.8.4.6 *broadcast_content_type_info*

The *broadcast_content_type_info* parameter contains additional information specific to the *broadcast_content_type*.

Field	Size octets	Туре	Description
Parameter Tag	2	Integer	0x0602
Length	2	Integer	Length of Value part in octets
Value	Var.	Octet String	The value is a free format Octet String.
	1-255		

Table 4-67 broadcast_content_type_info TLV

4.8.4.7 broadcast_channel_indicator

The *broadcast_channel_indicator* parameter specifies the Cell Broadcast channel that should be used for broadcasting the message.

Field	Size octets	Туре	Description
Parameter Tag	2	Integer	0x0600
Length	2	Integer	Length of Value part in octets
Value	1	Integer	0 = Basic Broadcast Channel (Default) 1 = Extended Broadcast Channel
			values 2 to 255 are reserved

Table 4-68 broadcast_channel_indicator TLV

4.8.4.8 broadcast_content_type

The *broadcast_content_type* parameter specifies the content_type of the message content.

Field	Size octets	Туре	Description
Parameter Tag	2	Integer	0x0601
Length	2	Integer	Length of Value part in octets
Value	3	Octet String	The first octet is a Type of Network tag indicating the network type. Valid Tag values are: 0 = Generic 1 = GSM [23041] 2 = TDMA [IS824][ANSI-41] 3 = CDMA [IS824][IS637]



Field		Туре	Descriptio	n
	octets		all other va	lues reserved
				contain the broadcast content type. The alues apply when this is set to 0 (Generic):
			Encoding	Content Type
				System Services
			0x0000	Index
			0x0001	Emergency Broadcasts
			0x0002	IRDB Download
				Nour Sorving
				News Services
				News Flashes
				General News (Local)
				General News (Regional)
				General News (National) General News (International)
				Business/Financial News (Local)
				Business/Financial News (Regional)
				Business/Financial News (National)
				Business/Financial News (International)
				Sports News (Local)
				Sports News (Regional)
				Sports News (National)
				Sports News (International)
				Entertainment News (Local)
				Entertainment News (Regional)
				Entertainment News (National)
				Entertainment News (International)
				Subscriber Information Services
			0x0021	Medical/Health/Hospitals
			0x0022	Doctors
			0x0023	Pharmacy
			0x0030	Local Traffic/Road Reports
			0x0031	Long Distance Traffic/Road Reports
			0x0032	Taxis
			0x0033	Weather
			0x0034	Local Airport Flight Schedules
			0x0035	Restaurants
			0x0036	Lodgings
			0x0037	Retail Directory
↓↓	Į		0x0038	Advertisements



Field	Size octets	Туре	Descriptio	on
			0x0038	Advertisements
			0x0039	Stock Quotes
			0x0040	Employment Opportunities
			0x0041	Technology News
				Carrier Information Services
			0x0070	District (Base Station Info)
			0x0071	Network Information
				Subscriber Care Services
			0x0080	Operator Services
			0x0081	Directory Enquiries (National)
			0x0082	Directory Enquiries (International)
			0x0083	Customer Care (National)
			0x0084	Customer Care (International)
			0x0085	Local Date/Time/Time Zone
				Multi Category Services
			0x0100	Multi Category Services
			Reserved	All other values

Table 4-69	broadcast_	content	type TLV



4.8.4.9 broadcast_end_time

The *broadcast_end_time* parameter indicates the date and time at which the broadcasting state of this message was set to terminated in the Message Centre.

Field	Size octets	Туре	Description
Parameter Tag	2	Integer	0x0609
Length	2	Integer	Length of Value part in octets
Value		C-Octet String	This field is encoded in absolute UTC format as specified in Section 4.7.23.4

Table 4-70 broadcast_end_time TLV

4.8.4.10 broadcast_error_status

The *broadcast_error_status* parameter specifies the nature of the failure associated with a particular *broadcast_area_identifier* specified in a broadcast request.

Field	Size octets	Туре	Description
Parameter Tag	2	Integer	0x0607
Length	2	Integer	Length of Value part in octets
Value	4 Integ		This field in the <i>broadcast_sm_resp</i> indicates the nature of the failure associated with a particular <i>broadcast_area_identifier</i> specified in a broadcast request.
			The value is one of the SMPP Error Code values as defined in Section 4.7.6

Table 4-71 broadcast_error_status TLV



4.8.4.11 broadcast _frequency _interval

The *broadcast_frequency_interval* parameter specifies the frequency interval at which the broadcasts of a message should be repeated.

Field	Size octets	Туре	Description	
Parameter Tag		Integer	0x0605	
Length		Integer	Length of Value	part in octets
Value	3	Octet String	t String The value of this parameter is encoded in thre Octets as follows:	
		Octet 1: specifies the Units of Time spec follows:		s the Units of Time specified as
			Encoding	Time Unit
			0x00	As frequently as possible
			0x08	seconds
			0x09	minutes
			0x0A	hours
			0x0B	days
			0x0C	weeks
			0x0D	months
			0x0E	years
			Reserved	All other values
				3: specifies the number of the nits in an unsigned integral format.

Table 4-72 broadcast_frequency_interval TLV

Example: $0x09001F \Rightarrow every 31 (0x1F) minutes (0x09)$

4.8.4.12 broadcast_message_class

The *broadcast_message_class* parameter is used to route messages when received by a mobile station to user-defined destinations or to Terminal Equipment.

Field	Size octets	Туре	Description
Parameter Tag	2	Integer	0x0603
Length	2	Integer	Length of Value part in octets
Value	1	Integer	0x00 = No Class Specified (default) 0x02 = Class 1 (User Defined) 0x02 = Class 2 (User Defined) 0x03 = Class 3 (Terminal Equipment) Reserved all other values

Table 4-73 broadcast_message_class TLV



4.8.4.13 broadcast_rep_num

This field indicates the number of repeated broadcasts requested by the Submitter.

Field	Size octets	Туре	Description
Parameter Tag	2	Integer	0x0604
Length	2	Integer	Length of Value part in octets
Value	2	Integer	The value 0 has the following significance:
			If no 'validity_period' has been specified for a broadcast, then the broadcasts should be repeated indefinitely.
			If a 'validity_period' and a 'broadcast_frequency_interval' have been specified, then 0 in this field indicates that the broadcast_rep_num is implicit according to the settings of these parameters.
			Where a broadcast priority (i.e. priority_flag setting) of 1 (Immediate Broadcast) has been requested, then the <i>broadcast_rep_num</i> parameter should not be supplied and be ignored if supplied.

Table 4-74 broadcast_rep_num TLV



4.8.4.14 broadcast_service_group

The *broadcast_service_group* parameter is used to specify special target groups for broadcast information.

Field	Size octets	Туре	Description
Parameter Tag	2	Integer	0x060A
Length	2	Integer	Length of Value part in octets
Value	1-255	Octet String	The value is a free format Octet String

Table 4-75 broadcast_service_group TLV

4.8.4.15 callback_num

The *callback_num* parameter associates a call back number with the message. In TDMA networks, it is possible to send and receive multiple call-back numbers to/from TDMA mobile stations.

Field	Size octets	Туре	Description
Parameter Tag		Integer	0x0381
Length	2	Integer	Length of Value part in octets
Value	Var 4 - 19	Octet String	Bits 70 0000000 (octet 1) 00000TTT (octet 2) 0000NNNN (octet 3) XXXXXXX (octet 4) : : XXXXXXX (octet N) The originating SME can set a Call Back Number for the receiving Mobile Station. The first octet contains the Digit Mode Indicator. Bit D=0 indicates that the Call Back Number is sent to the mobile as DTMF digits encoded in TBCD. Bit D=1 indicates that the Call Back Number is sent to the mobile encoded as ASCII digits. The 2nd octet contains the Type of Number (TON). Encoded as in section 4.7.1 The third octet contains the Numbering Plan Indicator (NPI). Encoded as specified in section 4.7.2 The remaining octets contain the Call Back Number digits encoded as ASCII characters

Table 4-76 callback_num TLV



4.8.4.16 callback_num_atag

The *callback_num_atag* parameter associates an alphanumeric display with the call back number.

Field	Size octets	Туре	Description
Parameter Tag	2	Integer	0x0303
Length	2	Integer	Length of Value part in octets
Value	Var	Octet	Alphanumeric display tag for call back number
	max	string	
	65		Bits 70
			EEEEEEE (octet 1)
			XXXXXXXX (octet 2)
			:
			:
			XXXXXXXX (octet N)
			The first octet contains the encoding scheme of the Alpha Tag display characters. This field contains the same values as for Data Coding Scheme (see section 4.7.7). The following octets contain the display characters: There is one octet per display character for 7-bit and 8- bit encoding schemes. There are two octets per display character for 16-bit encoding schemes.

Table 4-77 callback_num_atag TLV

4.8.4.17 callback_num_pres_ind

Field	Size octets	Type	Description
Parameter Tag		Integer	0x0302
Length		-	Length of Value part in octets
Value		Bit mask	
			This parameter controls the presentation indication and screening of the CallBackNumber at the mobile station. If present, the callback_num parameter must also be present. The Presentation Indicator is encoded in bits 2 and 3 as follows: 00 = Presentation Allowed 01 = Presentation Restricted 10 = Number Not Available 11 = Reserved
			The Screening Indicator is encoded in bits 0 and 1 as follows: 00 = User provided, not screened 01 = User provided, verified and passed 10 = User provided, verified and failed 11 = Network Provided.



4.8.4.18 congestion_state

The congestion_state parameter is used to pass congestion status information between ESME and MC as a means of providing flow control and congestion avoidance capabilities to the sending peer. The TLV can be used in any SMPP operation response PDU as a means of passing congestion status from one peer to another. Typical uses of this would be in *submit_sm/submit_sm_resp* sequences where an ESME would drive a batch of submissions at a high rate and use continual tracking of the returned *congestion_state* values as a means of gauging the congestion. Reaction to a variation in *congestion_state* would involve increasing/decreasing the rate as required to maintain the balance in the Optimum range.

Field	Size octets	Туре	Description
Parameter Tag	2	Integer	0x0428
Length	2	Integer	Length of Value part in octets
Value	1	Integer	0 = Idle 1-29 = Low Load 30-49 = Medium Load 50-79 = High Load 80-90 = Optimum Load 90-99 = Nearing Congestion 100 = Congested / Maximum Load All other values reserved

Table 4-79 congestion_state TLV

4.8.4.19 delivery_failure_reason

The *delivery_failure_reason* parameter is used in the *data_sm_resp* operation to indicate the outcome of the message delivery attempt (only applicable for transaction message mode). If a delivery failure due to a network error is indicated, the ESME may check the *network_error_code* parameter (if present) for the actual network error code.

Field	Size octets	Туре	Description
Parameter Tag	2	Integer	0x0425
Length	2	Integer	Length of value part in octets
Value	1	Integer	 0 = Destination unavailable 1 = Destination Address Invalid (e.g. suspended, no SMS capability, etc.) 2 = Permanent network error 3 = Temporary network error values 4 to are 255 reserved

Table 4-80 delivery_failure_reason TLV

The *delivery_failure_reason* parameter is not included if the delivery attempt was successful.



4.8.4.20 dest_addr_np_country

The *dest_addr_np_country* TLV is used to carry E.164 information relating to the operator country code.

Field	Size octets	Туре	Description
Parameter Tag	2	Integer	0x0613
Length	2	Integer	Length of Value part in octets
Value	1-5	Integer	Country code of the origination operator (E.164 Region Code)

Table 4-81 dest_addr_np_country TLV

4.8.4.21 dest_addr_np_information

The *dest_addr_np_information* TLV is used to carry number portability information.

Field	Size octets	Туре	Description
Parameter Tag	2	Integer	0x0612
Length	2	Integer	Length of Value part in octets
Value	10		CDMA & TDMA (North America):
			When the Number Portability parameters are used
			within the US, the information contained with the
			NP Information will be the Location Routing
			Number (LRN).
			A LRN is a 10-digit number, in the format NPA-
			NXX-XXXX, that uniquely identifies a switch or
			point of interconnection (POI). The NPA-NXX
			portion of the LRN is used to route calls to numbers
			that have been ported.

Table 4-82 dest_addr_np_information TLV

4.8.4.22 dest_addr_np_resolution

The *dest_addr_np_resolution* TLV is used to pass an indicator relating to a number portability query. If this TLV is omitted, the default value is assumed.

Field	Size octets	Туре	Description
Parameter Tag	2	Integer	0x0611
Length	2	Integer	Length of Value part in octets
Value	1		 0 = query has not been performed (default) 1 = query has been performed, number not ported 2 = query has been performed, number ported Note: When set to 2, the dest_addr_np_information and dest_addr_np_country TLVs must also be included.

Table 4-83 dest_addr_np_resolution TLV



4.8.4.23 dest_addr_subunit

The *dest_addr_subunit* parameter is used to route messages when received by a mobile station, for example to a smart card in the mobile station or to an external device connected to the mobile station.

Field	Size octets	Туре	Description
Parameter Tag	2	Integer	0x0005
Length	2	Integer	Length of Value part in octets
Value	1	Integer	0x00 = Unknown (default) 0x01 = MS Display 0x02 = Mobile Equipment 0x03 = Smart Card 1 (expected to be SIM if a SIM exists in the MS) 0x04 = External Unit 1 5 to 255 = reserved

Table 4-84	dest	addr	subunit TLV	

4.8.4.24 dest_bearer_type

The *dest_bearer_type* parameter is used to request the desired bearer for delivery of the message to the destination address. In the case that the receiving system (e.g. MC) does not support the indicated bearer type, it may treat this a failure and return a response PDU reporting a failure.

Field	Size octets	Туре	Description
Parameter Tag	2	Integer	0x0007
Length	2	Integer	Length of Value part in octets
Value	1	Integer	0x00 = Unknown 0x01 = SMS 0x02 = Circuit Switched Data (CSD) 0x03 = Packet Data 0x04 = USSD 0x05 = CDPD 0x06 = DataTAC 0x07 = FLEX/ReFLEX 0x08 = Cell Broadcast (cell cast) 9 to 255 = reserved

Table 4-85 dest_bearer_type TLV

4.8.4.25 dest_network_id

The *dest_network_id* assigned to a wireless network operator or ESME operator is a unique address that may be derived and assigned by the node owner without establishing a central assignment and management authority. When this TLV is specified, it must be accompanied with a *dest_node_id* TLV Ref.4.8.4.27.

Field	Size octets	Туре	Description
Parameter Tag	2	Integer	0x060E
Length	2	Integer	Length of Value part in octets
Value	7-65	C-Octet	See 4.8.4.56
		String	

Table 4-86 dest_network_id TLV



4.8.4.26 dest_network_type

The *dest_network_type* parameter is used to indicate a network type associated with the destination address of a message. In the case that the receiving system (e.g. MC) does not support the indicated network type, it may treat this a failure and return a response PDU reporting a failure.

Field	Size octets	Туре	Description
Parameter Tag	2	Integer	0x0006
Length	2	Integer	Length of Value part in octets
Value	1	Integer	0x00 = Unknown 0x01 = GSM 0x02 = ANSI-136/TDMA 0x03 = IS-95/CDMA 0x04 = PDC 0x05 = PHS 0x06 = iDEN 0x07 = AMPS 0x08 = Paging Network 9 to 255 = reserved

Table 4-87 dest_network_type TLV

4.8.4.27 dest_node_id

The *dest_node_id* is a unique number assigned within a single ESME or MC network and must uniquely identify a destination node within the context of the MC or ESME. The content of a *dest_node_id* is comprised of decimal digits and is at the discretion of the owning ESME or MC.

Field	Size octets	Туре	Description
Parameter Tag	2	Integer	0x0610
Length	2	Integer	Length of Value part in octets
Value	6	Octet String	Sequence of 6 decimal digits
		(Decimal)	

Table 4-88 dest_node_id TLV

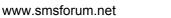
4.8.4.28 dest_subaddress

The *dest_subaddress* parameter specifies a subaddress associated with the destination of the message.

Field	Size octets	Туре	Description
Parameter Tag	2	Integer	0x0203
Length	2	Integer	Length of Value part in octets
Value	Var	Octet String	See 4.8.4.60 for parameter
	2 - 23	_	encoding.

Table 4-89 dest_subaddress TLV

The dest_subaddress parameter is not supported in the SMPP submit_multi PDU.





4.8.4.29 dest_telematics_id

This parameter defines the telematic interworking to be used by the delivering system for the destination address. This is only useful when a specific *dest_bearer_type* parameter has also been specified, as the value is bearer dependent. In the case that the receiving system (e.g. MC) does not support the indicated telematic interworking, it may treat this a failure and return a response PDU reporting a failure.

Field	Size octets	Туре	Description
Parameter Tag	2	Integer	0x0008
Length	2	Integer	Length of Value part in octets
Value	2		GSM: Octet1 is used to represent the <i>protocol_id</i> field as used by GSM. See 4.7.20 Octet2 is reserved.

Table 4-90 dest_telematics_id TLV

4.8.4.30 dest_port

The *dest_port* parameter is used to indicate the application port number associated with the destination address of the message.

Field	Size octets	Туре	Description
Parameter Tag	2	Integer	0x020B
Length	2	Integer	Length of value part in octets
Value	2	Integer	All values allowed.

Table 4-91 dest_port TLV

4.8.4.31 display_time

The *display_time* parameter is used to associate a display time of the short message on the MS.

Field	Size octets	Туре	Description
Parameter Tag	2	Integer	0x1201
Length	2	Integer	Length of value part in octets
Value	1		0 = Temporary
			1 = Default (default)
			2 = Invoke
			values 3 to 255 are reserved

Table 4-92 display_time TLV



4.8.4.32 dpf_result

The *dpf_result* parameter is used to indicate if delivery pending flag (DPF) was set for a delivery failure of a short message.

When used in conjunction with transaction mode, *dpf_result* can be returned in a *submit_sm_resp* or *data_sm_resp* PDU. Where store and forward or datagram modes are used in the original submission, *dpf_result* may be returned as part of a delivery receipt in the form of a deliver_sm or data_sm PDU.

If the *dpf_result* parameter is not returned, then the ESME should assume that DPF is not set.

Field	Size octets	Туре	Description
Parameter Tag	2	Integer	0x0420
Length	2	Integer	Length of value part in octets
Value	1	Integer	0 = DPF not set
			1 = DPF set
			Values 2 to 255 are reserved

Table 4-93 *dpf_result* TLV

4.8.4.33 its_reply_type

The *its_reply_type* parameter is a required parameter for the CDMA Interactive Teleservice as defined by the Korean PCS carriers [KORITS]. It indicates and controls the MS user's reply method to an SMS delivery message received from the ESME.

Field	Size octets	Туре	Description
Parameter Tag	2	Integer	0x1380
Length	2	Integer	Length of Value part in octets
Value	1	Integer	0 = Digit
			1 = Number
			2 = Telephone No.
			3 = Password
			4 = Character Line
			5 = Menu
			6 = Date
			7 = Time
			8 = Continue
			Values 9 to 255 are reserved

Table 4-94 its_reply_type TLV



4.8.4.34 its_session_info

The *its_session_info* parameter is a required parameter for the CDMA Interactive Teleservice as defined by the Korean PCS carriers [KORITS]. It contains control information for the interactive session between an MS and an ESME.

Field	Size octets	Туре	Description
Parameter Tag	2	Integer	0x1383
Length	2	Integer	Length of Value part in octets
Value	2		Bits 70 SSSSSSS (octet 1) NNNNNNE (octet 2) Octet 1 contains the session number (0 - 255) encoded in binary. The session number remains constant for each session. The sequence number of the dialogue unit (as assigned by the ESME) within the session is encoded in bits 71 of octet 2. The End of Session Indicator indicates the message is the end of the conversation session and is encoded in bit 0 of octet 2 as follows: 0 = End of Session Indicator inactive. 1 = End of Session Indicator active.

Table 4-95 its_session_info TLV

4.8.4.35 language_indicator

The *language_indicator* parameter is used to indicate the language of the short message.

Field	Size octets	Туре	Description
Parameter Tag	2	Integer	0x020D
Length	2	Integer	Length of value part in octets
Value	1	Integer	0 = unspecified (default)
			1 = English
			2 = French
			3 = Spanish
			4 = German
			5 = Portuguese
			Refer to [CMT-136] for other
			values

Table 4-96 language_indicator TLV



4.8.4.36 message_payload

The *message_payload* parameter contains the user data. Its function is to provide an alternative means of carrying text lengths above the 255 octet limit of the *short_message* field.

Applications, which need to send messages longer than 255 octets, should use the *message_payload* TLV. When used in the context of a *submit_sm* PDU, the *sm_length* field should be set to zero.

Field	Size octets	Туре	Description
Parameter Tag	2	Integer	0x0424
Length	2	Integer	Set to length of user data
Value	Variable	Octet String	Short message user data. The maximum size is
		_	MC and network implementation specific.

Table 4-97 message_payload TLV

4.8.4.37 message_state

The *message_state* TLV is used by the MC in the *deliver_sm* and *data_sm* PDUs to indicate to the ESME the final message state for a MC Delivery Receipt. The *message_state* TLV is also returned by the MC to the ESME as part of the *query_broadcast_sm_resp* PDU.

Field	Size octets	Туре	Description
Parameter Tag	2	Integer	0x0427
Length	2	Integer	Length of value part in octets
Value	1		Values as per section 4.7.15

Table 4-98 message_state TLV

4.8.4.38 more_messages_to_send

The *more_messages_to_send* parameter is used by the ESME in the *submit_sm* and *data_sm* operations to indicate to the MC that there are further messages for the same destination SME. The MC may use this setting for network resource optimisation.

Field	Size octets	Туре	Description
Parameter Tag	2	Integer	0x0426
Length	2	Integer	Length of value part in octets
Value	1		0 = No more messages to follow 1 = More messages to follow (default)
			values 2 to 255 are reserved

Table 4-99 more_messages_to_send TLV



4.8.4.39 ms_availability_status

The *ms_availability_status* parameter is used in the *alert_notification* operation to indicate the availability state of the MS to the ESME.

If the MC does not include the parameter in the *alert_notification* operation, the ESME should assume that the MS is in an "available" state.

Field	Size octets	Туре	Description
Parameter Tag	2	Integer	0x0422
Length	2	Integer	Length of value part in octets
Value	1	Ū	0 = Available (Default) 1 = Denied (e.g. suspended, no SMS capability, etc.) 2 = Unavailable values 3 to 255 are reserved

Table 4-100 <i>ms</i> _	availability	status TLV

4.8.4.40 ms_msg_wait_facilities

The *ms_msg_wait_facilities* parameter allows an indication to be provided to an MS that there are messages waiting for the subscriber on systems on the PLMN. The indication can be an icon on the MS screen or other MMI indication.

The *ms_msg_wait_facilities* can also specify the type of message associated with the message waiting indication.

Field	Size octets	Туре	Description
Parameter Tag	2	Integer	0x0030
Length	2	Integer	Length of Value part in octets
Value	1	Bit mask	Bits 70 I00000TT
			This parameter controls the indication and specifies the message type (of the message associated with the MWI) at the mobile station.
			The Indicator is encoded in bit 7 as follows: 0 = Set Indication Inactive 1 = Set Indication Active
			The Type of Message associated with the MWI is encoded in bits 0 and 1 as follows:
			00 = Voicemail Message Waiting 01 = Fax Message Waiting 10 = Electronic Mail Message Waiting 11 = Other Message Waiting

Table 4-101 *ms_msg_wait_facilities* TLV



4.8.4.41 ms_validity

The *ms_validity* parameter is used to provide an MS with validity information associated with the received short message.

Field	Size octets	Туре	Description
Parameter Tag	2	Integer	0x1204
Length	2	Ŭ	Length of value part in octets
Value	1 or 4 Octet		Octet 1: specifies validity behaviour
		String	0 = Store Indefinitely (default) 1 = Power Down 2 = Valid until Registration Area Changes
			3 = Display Only
			4 = Relative time period (which is specified in the following 3 octets.)
			values 5 to 255 are reserved
			Octet 2-4 are optional and when specified, provide extended validity information
			Octet 2: specifies the Units of Time
			Encoding Time Unit
			00 00 00 00 seconds
			00 00 00 01 minutes
			00 00 00 10 hours
			00 00 00 11 days
			00 00 01 00 weeks
			00 00 01 01 months
			00 00 01 10 years
			All other values reserved
			Octet3 + Octet 4: specifies the number of the specified time units in an unsigned integer format.

Table 4-102 ms_validity TLV



4.8.4.42 network_error_code

The *network_error_code* parameter is used to indicate the actual network error code for a delivery failure. The network error code is technology specific.

Field	Size octets	Туре	Description
Parameter Tag	2	Integer	0x0423
Length	2	Integer	Length of value part in octets
Value	3	Octet String	Sub-fieldSizeTypeNetwork Type1IntegerError Code2Integer
			The first octet indicates the network type. The following values are defined: 1 = ANSI 136 Access Denied Reason 2 = IS 95 Access Denied Reason 3 = GSM 4 = ANSI 136 Cause Code 5 = IS 95 Cause Code 6 = ANSI-41 Error 7 = SMPP Error 8 = Message Center Specific
			All other values reserved. The remaining two octets specify the actual network error code appropriate to the network type.

Table 4-103 network_error_code TLV

4.8.4.43 number_of_messages

The *number_of_messages* parameter is used to indicate the number of messages stored in a mailbox.

Field	Size octets	Туре	Description
Parameter Tag	2	Integer	0x0304
Length	2	Integer	Length of Value part in octets
Value	1	Integer	0 to 99 = allowed values.
			values 100 to 255 are
			reserved

Table 4-104 number_of_messages TLV



4.8.4.44 payload_type

The *payload_type* parameter defines the higher layer PDU type contained in the message payload.

Field	Size octets	Туре	Description
Parameter Tag	2	Integer	0x0019
Length	2	Integer	Length of Value part in octets
Value	1	Integer	0 = Default.
			In the case of a WAP application, the default higher layer message type is a WDP message. See [15]
			1= WCMP message.
			Wireless Control Message Protocol formatted data. See [14] for details.
			Values 2 to 255 are reserved

Table 4-105 payload_type TLV

4.8.4.45 privacy_indicator

The *privacy_indicator* indicates the privacy level of the message.

Field	Size octets	Туре	Description
Parameter Tag	2	Integer	0x0201
Length	2	Integer	Length of value part in octets
Value	1		0 = Privacy Level 0 (Not Restricted) (default) 1 = Privacy Level 1 (Restricted) 2 = Privacy Level 2 (Confidential) 3 = Privacy Level 3 (Secret) Values 4 to 255 are reserved

Table 4-106 privacy_indicator TLV



4.8.4.46 qos_time_to_live

This parameter defines the number of seconds which the sender requests the MC to keep the message if undelivered before it is deemed expired. If the parameter is not present, the MC may apply a default value.

Field	Size octets	Туре	Description
Parameter Tag	2	Integer	0x0017
Length	2	Integer	Length of Value part in octets
Value	4	•	Number of seconds for message to be retained by the receiving system.

Table 4-107 qos_time_to_live TLV

4.8.4.47 receipted_message_id

The *receipted_message_id* parameter indicates the ID of the message being receipted in a MC Delivery Receipt. This is the opaque MC message identifier that was returned in the *message_id* parameter of the SMPP response PDU that acknowledged the submission of the original message.

Field	Size octets	Туре	Description
Parameter Tag	2	Integer	0x001E
Length	2	Integer	Length of Value part in octets
Value	1 - 65	C-Octet String	MC handle of the message being receipted.

Table 4-108 receipted_message_id TLV

4.8.4.48 sar_msg_ref_num

The *sar_msg_ref_num* parameter is used to indicate the reference number for a particular concatenated short message.

The concatenation related parameters are *sar_msg_ref_num*, *sar_total_segments* and *sar_segment_seqnum*. Where these are present the other parameters of the message should remain unchanged for each short message fragment which forms part of a mobile terminated concatenated short message, with the exception of those parameters for which it makes sense to change them (such as the user data in the *short_message* parameter).

Field	Size octets	Туре	Description
Parameter Tag	2	Integer	0x020C
Length	2	Integer	Length of value part in octets
Value	2		This parameter shall contain an originator generated reference number so that a segmented short message may be reassembled into a single original message. This allows the parallel transmission of several segmented messages. This reference number shall remain constant for every segment which makes up a particular concatenated short message. When present, the PDU must also contain the <i>sar_total_segments</i> and <i>sar_segment_seqnum</i> parameters. Otherwise this parameter shall be ignored.

Table 4-109 sar_msg_ref_num TLV



4.8.4.49 sar_segment_seqnum

The *sar_segment_seqnum* parameter is used to indicate the sequence number of a particular short message within the concatenated short message.

Field	Size octets	Туре	Description
Parameter Tag	2	Integer	0x020F
Length	2	Integer	Length of value part in octets
Value	1		This octet shall contain a value in the range 1 to 255 indicating the sequence number of a particular message within the concatenated short message. The value shall start at 1 and increment by one for every message sent within the concatenated short message. When present, the PDU must also contain the <i>sar_total_segments</i> and <i>sar_msg_ref_num</i> parameters. Otherwise this parameter shall be ignored.

4.8.4.50 sar_total_segments

The *sar_total_segments* parameter is used to indicate the total number of short messages within the concatenated short message.

Field	Size octets	Туре	Description
Parameter Tag	2	Integer	0x020E
Length	2	Integer	Length of value part in octets
Value	1		This parameter shall contain a value in the range 1 to 255 indicating the total number of fragments within the concatenated short message. The value shall start at 1 and remain constant for every short message, which makes up the concatenated short message. When present, the PDU must also contain the <i>sar_msg_ref_num</i> and <i>sar_segment_seqnum</i> parameters. Otherwise this parameter shall be ignored.

Table 4-111 sar_total_segments TLV

4.8.4.51 sc_interface_version

The *sc_interface_version* parameter is used to indicate the SMPP version supported by the MC. It is returned in the bind response PDUs.

Field	Size octets	Туре	Description
Parameter Tag	2	Integer	0x0210
Length	2	Integer	Length of value part in octets
Value	1	Integer	values as per 4.7.13
			(interface_version)

Table 4-112 sc_interface_ve	ersion TLV
-----------------------------	------------



4.8.4.52 set_dpf

An ESME may use the *set_dpf* parameter to request the setting of a delivery pending flag (DPF) for certain delivery failure scenarios, such as MS unavailability (as indicated by the HLR).

The MC should respond to such a request with an *alert_notification* PDU when it detects that the destination MS has become available.

The delivery failure scenarios under which DPF is set is MC implementation and network implementation specific. If a delivery pending flag is set by the MC or network (e.g. HLR), then the MC should indicate this to the ESME in the *submit_sm_resp or data_sm_resp* PDU via the *dpf_result* parameter. It may also use a delivery receipt to relay this information and as a result may use a *deliver_sm* or *data_sm* PDU to carry the *dpf_result*. For more information see 4.8.4.32

Field	Size octets	Туре	Description	
Parameter Tag	2	Integer	0x0421	
Length	2	Integer	length of value part in octets	
Value	1	Integer	0 = Setting of DPF for delivery failure to MS not requested	
			1 = Setting of DPF for delivery failure requested (defau	
			values 2 to 255 are reserved	

Table 4-113 set_dpf TLV

4.8.4.53 sms_signal

The *sms_signal* parameter is used to provide a TDMA MS with alert tone information associated with the received short message.

Field	Size octets	Туре	Description
Parameter Tag	2	Integer	0x1203
Length	2	Integer	Length of Value part in octets
Value	2	Integer	Encoded as per [CMT-136]

Table 4-114 sms_signal TLV

4.8.4.54 source_addr_subunit

The *source_addr_subunit* parameter is used to indicate where a message originated in the mobile station, for example a smart card in the mobile station or an external device connected to the mobile station.

Field	Size octets	Туре	Description
Parameter Tag	2	Integer	0x000D
Length	2	Integer	Length of Value part in octets
Value	1	Integer	See 4.8.4.23

Table 4-115 source_addr_subunit TLV



4.8.4.55 source_bearer_type

The *source_bearer_type* parameter indicates the wireless bearer over which the message originated.

Field	Size octets	Туре	Description
Parameter Tag	2	Integer	0x000F
Length	2	Integer	Length of Value part in octets
Value	1	Integer	See 4.8.4.24

Table 4-116 source_bearer_type TLV



4.8.4.56 source_network_id

The *source_network_id* assigned to a wireless network operator or ESME operator is a unique address that may be derived and assigned by the node owner without establishing a central assignment and management authority. When this TLV is specified, it must be accompanied with a *source_node_id* TLV Ref. 4.8.4.58.

Field	Size octets	Туре	Description				
Parameter Tag		Integer	0x060D				
Length	2	Integer	Length of Value part in octets				
Value	7-65	C-Octet	For GSM Networks:				
(aldo		String	1 + MCC + MNC; (1ccc	cnn) Re	ef. [1]		
		oung	For TDMA or CDMA N	For TDMA or CDMA Networks:			
			2 + MCC+ SID; (2cccsssss) Ref. [12]				
			,(,	[]		
			For ESME Operators:				
			3 + MCC + address ty	pe ind.	+ unique address		
			The following address	type ir	dicators are defined.		
				'alue	Unique Address		
			IP Address	1	Unique address		
				-	derived from IPv4 or		
					IPv6 IP address of		
					resolved domain name		
					of ESME operator.		
					For example, an		
					ESME operator has a		
					domain name of		
					smpp.esme.com. A		
					DNS lookup resolves		
					smpp.esme.com to		
					141.204.178.86, the		
					unique address is		
					derived as		
					141205178086.		
					Note: 1 or 2-digit sub-		
					domains are expanded		
					into 3-digit numbers		
					with leading zeros.		
			Alphanumeric	2	Alphanumeric domain		
			F		name of ESME		
					operator (for example		
					smpp.esme.com)		
			E.164	3	E164 address		
				Ŭ	including country code		
			X.212	4	X.212 address of		
			7.212	4	ESME operator		
	1	<u> </u>					

Table 4-117 source_network_id TLV



4.8.4.57 source_network_type

The *source_network_type* parameter is used to indicate the network type associated with the device that originated the message.

Field	Size octets	Туре	Description
Parameter Tag	2	Integer	0x000E
Length	2	Integer	Length of Value part in octets
Value	1	Integer	See 4.8.4.26

Table 4-118 source_network_type TLV

4.8.4.58 source_node_id

The *source_node_id* is a unique number assigned within a single ESME or MC network and must uniquely identify an originating node within the context of the MC or ESME. The content of a *source_node_id* is comprised of decimal digits and is at the discretion of the owning ESME or MC.

Field	Size octets	Туре	Description
Parameter Tag	2	Integer	0x060F
Length	2	Integer	Length of Value part in octets
Value		Octet String (Decimal)	Sequence of 6 decimal digits

Table 4-119 source_node_id TLV

4.8.4.59 source_port

The *source_port* parameter is used to indicate the application port number associated with the source address of the message.

Field	Size octets	Туре	Description
Parameter Tag	2	Integer	0x020A
Length	2	Integer	Length of value part in octets
Value	2	Integer	All values allowed.

Table 4-120 source_port TLV



4.8.4.60 source_subaddress

The *source_subaddress* parameter specifies a subaddress associated with the originator of the message.

Field	Size octets	Туре	Description
Parameter Tag	2	Integer	0x0202
Length	2	Integer	Length of Value part in octets
Length Value	2 Var 2 - 23	, v	Length of Value part in octets The first octet of the data field is a Type of Subaddress tag and indicates the type of Sub-addressing information included, and implies the type and length of subaddressing information which can accompany this tag value in the data field. Valid Tag values are: 00000001 - Reserved 00000001 - Reserved 10000000 - NSAP (Even) [ITUT X.213] 10001000 - NSAP (Odd) [ITUT X.213] 10100000 - User Specified All other values Reserved The remaining octets contain the subaddress. A NSAP address shall be encoded using the preferred binary encoding specified in [ITUT X.213]. In this case the subaddress field contains the Authority and Format Identifier.
			A User Specified subaddress is encoded according to user specification, subject to a maximum of 22 octets.

Table 4-121 source_subaddress TLV

4.8.4.61 source_telematics_id

The *source_telematics_id* parameter indicates the type of telematics interface over which the message originated.

Field	Size octets	Туре	Description
Parameter Tag	2	Integer	0x0010
Length	2	Integer	Length of Value part in octets
Value	1	Integer	See 4.8.4.29

Table 4-122 source_telematics_id TLV



4.8.4.62 user_message_reference

A reference assigned by the originating SME to the short message. Depending on the destination network technology, this field may be passed directly to the mobile device.

The user_message_reference TLV is also applicable in ancillary broadcast operations as a means of identifying a previously submitted message. In such cases, the user_message_reference can be used to substitute an actual message_id or may be used in conjunction with a message_id.

Field	Size octets	Туре	Description
Parameter Tag	2	Integer	0x0204
Length	2	Integer	Length of value part in octets
Value	2	Integer	All values allowed.

Table 4-123 user_message_reference TLV

4.8.4.63 user_response_code

A response code set by the user in a User Acknowledgement/Reply message. The response codes are application specific.

Field	Size octets	Туре	Description
Parameter Tag	2	Integer	0x0205
Length	2	Integer	Length of value part in octets
Value	1	Integer	0 to 255 (IS-95 CDMA)
			0 to 15 (CMT-136 TDMA)

Table 4-124 user_response_code TLV

4.8.4.64 ussd_service_op

The *ussd_service_op* parameter is required to define the USSD service operation when SMPP is being used as an interface to a (GSM) USSD system.

Field	Size octets	Туре	Description
Parameter Tag	2	Integer	0x0501
Length	2	Integer	Length of Value part in octets
Value	1	Integer	0 = PSSD indication
			1 = PSSR indication
			2 = USSR request
			3 = USSN request
			4 to 15 = reserved
			16 = PSSD response
			17 = PSSR response
			18 = USSR confirm
			19 = USSN confirm
			20 to 31 = reserved
			32 to 255 = reserved for vendor specific USSD operations

Table 4-125 ussd_service_op TLV